Jacksonville Tree Commission

Wednesday April 19, 2023 – 9:30 AM Ed Ball Building, 10th Floor, Conference Room 5 and Zoom

Commissioners:	Chris Flagg, Chair Curtis Hart, Vice Chair Ron Salem Steve Long Susan Fraser	Advisors:	Susan Grandin Justin Gearhart Jose Regueiro
	Rhodes Robinson	Staff:	Cindy Chism

AGENDA

Order of Agenda is Subject to Change

- 1. Call to Order Chair
- 2. Roll Call and Verification of Quorum Cindy Chism
- 3. Submittal of Speaker's Cards Chair
 - a) A raised hand icon as well as waving at the screen will be acknowledged by Chair or Ms. Chism.
 - **b)** For those attending in person, paper speakers' cards will be available.

4. Action Items:

- a) Approval of Minutes from February 15, 2023 meeting Chair
- b) Approval of Urban Forestry Master Plan Meeting Minutes from March 16, 2023 Chair
- c) Proposed Level 2 Project(s)
 - i. Price Park HOA Tree Planting Project (Attachment A)– Justin Gearhart
 - 1. Presentation
 - 2. Public Comment
 - 3. Vote
 - ii. Amelia View Phase 2 Tree Planting Project (Attachment B) Justin Gearhart
 - 1. Presentation
 - 2. Public Comment
 - 3. Vote

- iii. Northwest Parks Tree Planting Project (Attachment C) Kathleen McGovern
 - 1. Presentation
 - 2. Public Comment
 - 3. Vote

5. Old Business

- a) Strategic Planning Subcommittees (Attachment G)
 - i. Urban Forestry Master Plan (Strategy #3) Susan Fraser
 - ii. Commission's Planting Priorities (Strategy #5) -
 - iii. Landscape Ordinance Review (Strategy #9) Susan Grandin/Curtis Hart
- **b)** Commission's Palm Tree Ordinance Revision Susan Grandin

6. New Business

a) CM Becton Legislation – Cherry Pollock, Assistant General Counsel

7. | Reports:

- a) Financial Report for Ordinance Tree Fund (15304), Charter Tree Fund (15305) and BJP (Attachment D) Jose Regueiro
- b) Fund Status of 630-CITY, Remove & Replace and Level 2 Programs (Attachment E) Justin Gearhart
- c) Status of Level 2 Tree Projects (Attachment F) Justin Gearhart
- d) Parks Department Project Update Kathleen McGovern/Jill Enz

8. Public Comment:

9. Adjournment – the next meeting is scheduled for Wednesday, May 17th as a Hybrid/Zoom meeting in Ed Ball Building, 10th Floor, Public Works Office, conference room 5.

Jacksonville Tree Commission

Available Funds Summary (as of April 3, 2023)	March 2023	April 2023
15F Ordinance Funds Available for Council Appropriation (a)	\$3,242,300.90	\$3,817,284.06
Allocated for Remove and Replace to Public Works (b)	\$4,233,738.20	\$3,176,748.06
Allocated for 630-City to Public Works (c)	\$2,448,234.66	\$2,470,651.26
Available for Level 2 Allocation by Tree Commission (d)	\$8,816,952.57	\$8,244,030.97
Available for Level 3 Allocation by Tree Commission (e)	\$1,563,140.12	\$1,561,289.50
Total Allocated to PW for 630-City and Remove & Replace $(b) + (c)$	\$6,681,972.86	\$5,647,399.32
Total Available for Allocation by Tree Commission (d) + (e)	\$10,380,092.69	\$9,805,320.47
15N Charter Funds Available for Council Appropriation (f)	\$7,998,626.15	\$8,197,909.64
BJP Tree Mitigation Dollars available for Council Appropriation (g)	\$1,717,826.00	\$1,717,826.00
Total Avail for Appropriation by Council (a) + (f) + (g)	\$12,958,753.05	\$13,733,019.70
Total Avail for Allocation by Tree Commission (d) + (e)	\$10,380,092.69	\$9,805,320.47
Total Funds Not Obligated	\$23,338,845.74	\$23,538,340.17

Obligated Funds Summary (as of April 2023)

Total Funds Obligated	\$1,166,137.19	\$1,766,659.69
Obligated Level 3 Proj Funds	\$151,952.50	\$139,184.00
Obligated Level 2 Proj Funds	\$1,014,184.69	\$1,627,475.69
	Mar-23	Apr-23

Proposed Financial Report

					7
AVA	ILABLE	FOR APPROPRIATION	(a)		The BIG 4
15304 (15F)	(15F) Ordinance \$ 3,242,300		3,242,300.90	<u>Title</u>	
15305 (15N)	Char	ter	\$	7,998,626.15	Level 2 Tree Planting Prog
008449	Tree	Mitigation Project	\$	1,717,826.00	Level 3 Tree Planting Prog
			\$	12,958,753.05	Remove/Replace (e)
					630-CITY Tree Planting Pr
FY23 Revenues:		<u>15304 (15F)</u>		<u>15305 (15N)</u>	
October	\$	449,607.00	\$	65,200.00	
November	\$	84,657.56	\$	40,326.00	
December	\$	197,787.09	\$	52,769.80	(a) jaxtreemitigation.coj.r
January	\$	696,190.66	\$	75,280.63	
February	\$	371,610.00	\$	53,500.00	(b) total appropriated,
					(c) purchase order(s) ha
FY23 Expenses:		<u>15304 (15F)</u>		<u>15305 (15N)</u>	
October	\$	152,114.90	\$	-	(d) Tree Commission m
November	\$	466,468.35	\$	-	
December	\$	344,960.64	\$	-	(e) Public Works utilize
January	\$	491,890.84	\$	-	
February	\$	308,597.40	\$	-	
					The term encumbered ha
		<u>15304 (15F)</u>		<u>15305 (15N)</u>	
Funds Available (b)	\$	19,805,066.31	\$	45,597.57	
Obligations (c)	\$	2,151,954.75	\$	-	

<u>Title</u>		Obligations		<u>Funds Available</u>	
Level 2 Tree Planting Program (d)	\$	1,035,169.61	\$	8,816,682.57	
Level 3 Tree Planting Program (d)	\$	151,952.50	\$	1,561,289.50	
Remove/Replace (e)	\$	265,649.99	\$	4,213,826.06	
630-CITY Tree Planting Program (e)	\$	718,193.74	\$	2,422,839.42	

.net

but unobligated, funds

nave been issued for these funds

may make recommendations for these appropriations

es these appropriations

has been replaced with obligation

The City of Jacksonville has two separate laws that provide protection for certain trees and require mitigation for damage or removal of certain trees caused by the process of land development. Mitigation is required either through planting or replanting of a calculated amount of mitigation trees or through making a specified payment into the Tree Protection and Related Expenses Trust Fund codified by Sec. 111.760, Ordinance Code. These laws are Article 25 of the Charter of the City of Jacksonville and Chapter 656, Part 12, Subparts A & B of the Ordinance Code. Each provision has specific criteria for what is characterized as a "protected tree" and thus would require replacing through the development process of a site, or if a replacement is not made, how the "mitigation fee" is calculated for removal of trees without replacement. The mitigation fee that is paid by developers who are unable to replace the trees destroyed during construction, as required by both provisions, is placed in the Tree Protection and Related Expenses Trust Fund. Moreover, funds received from application of the Charter are held in Fund 15305 and funds received from application of the Ordinance Code are held in the Fund 15304.

Prepared 3/2/23 LD

As of 3/1/2023



City of Jacksonville Tree Commission Financials Combined Balance Sheet February 28, 2023

Cash	33,575,757.58	
Accounts Payable	-	
Fund Balance Beginning Fund Balance YTD Gain\Loss Adjusted Fund Balance	(30,070,515.04) (3,505,242.54) (33,575,757.58)	
Available Balance Calculation	33,575,757.58	Bank Funds
Less: AP Funds Available Encumbrances (Open POs) Sub-Total Adjustments	- 19,805,913.82 2,241,560.09 22,047,473.91	Accounts Payable Appropriated Funds by City Council Appropriated and Allocated
Unappropriated/Unallocated Appropriated/Unallocated *	11,528,283.67 1,717,826.00	Better Jacksonville Plan **
Total Unallocated Funds	13,246,109.67	

* Better Jacksonville Funds are not in Ordinance or Charter Funds. Therefore, the Tree Commission cannot re-appropriate those funds.

** Better Jacksonville dollars are budgeted to See Activities/Projects Sheet

City of Jacksonville Tree Commission Financials Combined Statement of Activity February 28, 2023

	Actu	als	Budget
	28-Feb	YTD	
Revenues			
Ordinance appropriation			520,768.00
Tree Mitigation Funds - Article 25	51,375.00	263,241.00	
Investment Pool Earnings	75,823.09	140,578.14	
Contributions From Private Sources	396,741.63	1,649,096.43	
Transfer from fund balance	-	3,298,969.79	
Contribution-Loss Deductible	-	10,323.60	
Total	523,939.72	5,362,208.96	520,768.00
Expenses			
Summarized expenses	325,731.67	1,824,698.99 *	23,818,386.95
Net	100 200 05	2 527 500 07	
Net	198,208.05	3,537,509.97	(23,297,618.95)

* Budget is compomprised of current year budget and prior year carry forward.

City of Jacksonville Tree Commission Ordinance - 15304 - Tree Protection & Related Expenditures Balance Sheet February 28, 2023

Equity in Pooled Cash	25,496,088.86
Accounts Payable	-
Fund Balance	
Beginning Fund Balance	(22,275,797.75)
YTD Gain\Loss	(3,220,291.11)
Adjusted Fund Balance	(25,496,088.86)
Available Balance Calculation	
Cash	25,496,088.86
Less:	
AP	-
Funds Available(Budget)	19,805,913.82
Encumbrances (Open POs)	2,241,560.09
Sub-Total Adjustments	22,047,473.91
Unappropriated/Unallocated	3,448,614.95

City of Jacksonville Tree Commission Ordinance - 15304 - Tree Protection & Related Expenditures Statement of Activity February 28, 2023

	28-Feb	YTD	Budget
Revenues			
Ordinance appropriation			520,768.00
Tree Mitigation Funds - Article 25	-	10,557.00	
Investment Pool Earnings	58,371.46	108,310.71	
Contributions From Private Sources			
	379,290.00	1,616,829.00	
Contribution-Loss Deductible	1,087.20	10,323.60	
Transfer from fund balance	-	3,298,969.79	
Total Revenue	438,748.66	5,044,990.10	520,768.00
Expenses			
Expenses *	325,731.67	1,824,698.99	23,818,386.95
Net	113,016.99	3,220,291.11	(23,297,618.95)
* Budget is compomprised of			

current year budget and prior year carry forward.

City of Jacksonville Tree Commission Charter - 15305- Tree Mitigation & Related Expenditures Balance Sheet February 28, 2023

Equity in Pooled Cash	8,079,668.72
Accounts Payable	
Fund Balance	
Begining Fund Balance 10/1/22	(7,794,717.29)
YTD Gain\Loss	(284,951.43)
Adjusted Fund Balance	(8,079,668.72)
Available Balance Calculation Cash Less: AP Funds Available Encumbrances (Open POs) Sub-total	8,079,668.72
Unappropriated/Unallocated	8,079,668.72

City of Jacksonville Tree Commission Charter - 15305- Tree Mitigation & Related Expenditures Statement of Activity February 28, 2023

	Actuals		Budget
	28-Feb	YTD	
Revenues			
Tree Mitigation Funds - Article 25	51,375.00	252,684.00	
Investment Pool Earnings	17,451.63	32,267.43	
	68,826.63	284,951.43	
_			
Expenses			
	-	-	
Net	68,826.63	284,951.43	

Fund 15304 Tree Protection & Related Expenditures

Account	Description	Beginning Balance	Debits	Credits	Ending Balance
		(USD)	(USD)	(USD)	(USD)
104001	Equity in Pooled Cash Account	26,546,734.92	607,710.34	444,053.59	26,710,391.67
104201	Cash - JP Accounts Payable	0.00	0.00	93,354.00	-93,354.00
104206	Cash - JP General Deposit	0.00	2,983,939.70	3,292,451.54	-308,511.84
104299	Bank Clearing	0.00	3,343,355.54	3,736,831.40	-393,475.86
104998	Zero Invoice Clearing	0.00	0.00	2,077.50	-2,077.50
104999	Cash Clearing	-459,333.61	42,450.00	0.00	-416,883.61
201101	Vouchers Payable Account	-429,154.56	30,427,658.46	29,998,503.90	0.00
202137	Accounts Payable - 202991	-82,042.05	82,042.05	0.00	0.00
216101	Accrued Payroll Payable	-1,437.16	1,437.16	0.00	0.00
243101	Fund Balance - Reserve for Encumbrances	0.00	83,501.32	83,501.32	0.00
284101	Fund Balance - Unassigned Account	-25,574,767.54	3,298,969.79	0.00	-22,275,797.75
					-3,220,291.11
					-25,496,088.86
343750	Tree Mitigation Funds - Article 25	0.00	0.00	10,557.00	-10,557.00
361101	Investment Pool Earnings	0.00	0.00	108,310.71	-108,310.71
366020	Contributions From Private Sources	0.00	87,504.00	1,704,333.00	-1,616,829.00
369400	Contribution-Loss Deductible	0.00	0.00	10,323.60	-10,323.60
389010	Transfer From Fund Balance	0.00	0.00	3,298,969.79	-3,298,969.79
512010	Permanent and Probationary Salaries	0.00	26,282.17	1,268.02	25,014.15
515100	Lump Sum Payment - Not Pensionable	0.00	2,500.00	2,500.00	0.00
521020	Medicare Tax	0.00	391.04	16.97	374.07
522070	Disability Trust Fund-ER	0.00	78.89	3.81	75.08
522130	GEPP Defined Contribution DC-ER	0.00	3,075.02	148.36	2,926.66
523010	Group Dental Plan	0.00	75.00	0.00	75.00
523030	Group Life Insurance	0.00	37.26	0.00	37.26
523040	Group Hospitalization Insurance	0.00	4,383.10	0.00	4,383.10
524001	City Employees Worker's Compensation	0.00	1,145.00	0.00	1,145.00
545020	General Liability Insurance	0.00	106.68	0.00	106.68
549006	Trust Fund Authorized Expenditures	0.00	16,385,263.46	14,594,841.47	1,790,421.99
549032	Clothing, Clean, Shoe Transfer Allow	0.00	140.00	0.00	140.00
	· · ·			-	1,824,698.99
Total for Fur	nd 15304 Tree Protection & Related Expenditures	0.00	57,382,045.98	57,382,045.98	

3/9/23 4:06 PM 1 of 1

Ledger COJ PL - Modified Accrual

Fund 15305 Tree Mitigation & Related Expense

Account	Description	Beginning Balance	Debits	Credits	Ending Balance
		(USD)	(USD)	(USD)	(USD)
104001	Equity in Pooled Cash Account	7,794,717.29	64,042.43	0.00	7,858,759.72
104201	Cash - JP Accounts Payable	0.00	0.00	1,785.00	-1,785.00
104206	Cash - JP General Deposit	0.00	222,694.00	0.00	222,694.00
104299	Bank Clearing	0.00	1,785.00	1,785.00	0.00
201101	Vouchers Payable Account	0.00	1,785.00	1,785.00	0.00
284101	Fund Balance - Unassigned Account	-7,794,717.29	0.00	0.00	-7,794,717.29
					-284,951.43
					-8,079,668.72
343750	Tree Mitigation Funds - Article 25	0.00	1,785.00	254,469.00	-252,684.00
361101	Investment Pool Earnings	0.00	0.00	32,267.43	-32,267.43
Total fo	or Fund 15305 Tree Mitigation & Related Expense	0.00	292,091.43	292,091.43	-284,951.43

End of Report

Review Budgetary Control Balances

Control Budget COJ Detail Budget ~ Saved Search Search

Budget Balances

View 👻 🎵	🖙 🖃 Detach	📣 Wrap	Transfer Budget 🔻	9
----------	------------	--------	-------------------	----------


<u>_</u>															
	Fund	Center	Account	Project	Activity	Interfund	Budget Period	Initial Budget	Budget Adjustments	Total Budget	Obligations	Other Consumption	Expenditures	Total Consumption	Funds Available Amount
	15304	151004	549006	000000	00000189	00000	Oct-22	0.00	6,593.80	6,593.80	0.00	0.00	0.00	0.00	6,593.80
	15304	151004	549006	000000	00000275	00000	Oct-22	0.00	884.25	884.25	0.00	0.00	0.00	0.00	884.25
	15304	151004	549006	000000	00000378	00000	Oct-22	0.00	589,171.26	589,171.26	240,010.73	0.00	83,066.02	323,076.75	266,094.51
	15304	151004	549006	000000	00000429	00000	Oct-22	0.00	92,243.50	92,243.50	0.00	0.00	0.00	0.00	92,243.50
	15304	151004	549006	000000	00000541	00000	Oct-22	0.00	18,592.90	18,592.90	8,309.90	0.00	0.00	8,309.90	10,283.00
	15304	151004	549006	000000	00000651	00000	Oct-22	0.00	8,724.53	8,724.53	0.00	0.00	0.00	0.00	8,724.53
	15304	151004	549006	000000	00000744	00000	Oct-22	0.00	9,155.68	9,155.68	0.00	0.00	0.00	0.00	9,155.68
	15304	151004	549006	000000	00001035	00000	Oct-22	0.00	74,601.00	74,601.00	0.00	0.00	0.00	0.00	74,601.00
	15304	151004	549006	000000	00001036	00000	Oct-22	0.00	211,446.84	211,446.84	0.00	0.00	0.00	0.00	211,446.84
	15304	151004	549006	000000	00001315	00000	Oct-22	0.00	10,941,577.32	10,941,577.32	1,536,353.87	0.00	88,346.28	1,624,700.15	9,316,877.17
	15304	151004	549006	000000	00001316	00000	Oct-22	0.00	153,794.99	153,794.99	13,556.37	0.00	0.00	13,556.37	140,238.62
	15304	151004	549006	000000	00001606	00000	Oct-22	0.00	12,837.40	12,837.40	4,155.00	0.00	-2,077.50	2,077.50	10,759.90
	Total							520,768.00	23,297,618.95	23,818,386.95	2,241,560.09	0.00	1,770,913.04	4,012,473.13	19,805,913.82

~

Done

City of Jacksonville Tree Commission Activity/Project Status as of Feb-23

		Budget	Obligation	Expenditures	Funds Available
		Feb-23	Feb-23		Feb-23
151004-PWOD Tree Mitigation & Related Expenses - Conservation and Resource Manag	00000189-5Th & Cleveland Ash Site Tree Planting	6,593.80	-	-	6,593.80
151004-PWOD Tree Mitigation & Related Expenses - Conservation and Resource Manag	00000275-Brown's Dump Ash Site Tree Planting	884.25	-	-	884.25
151004-PWOD Tree Mitigation & Related Expenses - Conservation and Resource Manag	00000378-County-Wide Tree Prog-Remove - Replace	4,589,171.26	265,649.99	109,695.21	4,213,826.06
151004-PWOD Tree Mitigation & Related Expenses - Conservation and Resource Manag	00000429-Duval County School Board Property	92,243.50	-	-	92,243.50
151004-PWOD Tree Mitigation & Related Expenses - Conservation and Resource Manag	00000541-Hammond Blvd Project	18,592.90	-	8,309.90	10,283.00
151004-PWOD Tree Mitigation & Related Expenses - Conservation and Resource Manag	00000604-Intersec, Bridge, Misc 09-10 Landscaping	18,467.68	-	-	18,467.68
151004-PWOD Tree Mitigation & Related Expenses - Conservation and Resource Manag	00000651-King St Planting College To Park	8,724.53	-	-	8,724.53
151004-PWOD Tree Mitigation & Related Expenses - Conservation and Resource Manag	00000744-North Main Street Landscaping	9,155.68	-	-	9,155.68
151004-PWOD Tree Mitigation & Related Expenses - Conservation and Resource Manag	00000982-Tree Protection & Related Expenses	2,294.73	-	-	2,294.73
151004-PWOD Tree Mitigation & Related Expenses - Conservation and Resource Manag	00001035-Mandarin Road Tree Planting	74,601.00	-	-	74,601.00
151004-PWOD Tree Mitigation & Related Expenses - Conservation and Resource Manag	00001036-Springfield Preservation Tree Planting	211,446.84	-	-	211,446.84
151004-PWOD Tree Mitigation & Related Expenses - Conservation and Resource Manag	00001315-Level 2 Tree Planting Program	10,941,577.32	1,027,754.11	1,089,725.14	8,824,098.07
151004-PWOD Tree Mitigation & Related Expenses - Conservation and Resource Manag	00001316-Moncrief Rd Beautification Project	153,794.99	13,556.37	-	140,238.62
151004-PWOD Tree Mitigation & Related Expenses - Conservation and Resource Manag	00001345-District 8 Tree Planting	-	-	-	-
151004-PWOD Tree Mitigation & Related Expenses - Conservation and Resource Manag	00001606-Sulzbacher Village Level 3 Tree Planting	12,837.40	2,077.50	-	10,759.90
151004-PWOD Tree Mitigation & Related Expenses - Conservation and Resource Manag	00001607-Hugenot Park Level 3 Tree Planting	72,207.20	-	-	72,207.20
151004-PWOD Tree Mitigation & Related Expenses - Conservation and Resource Manag	00001623-Level 3 Tree Planting Program	1.715.092.62	151,952.50	1,850.62	1,561,289.50
		17,927,685.70	1,460,990.47	,	15,257,114.36
		1,02,000,00	2,100,550117	1,200,000107	10,207,111.000
151016-PWOD Forrest Street Ash Site Tree Planting - Conservation and Resource Mg	00000000-No Activity	5,994.50	-	-	5,994.50
151010 1 WOD FOREst Street Ash Site free Hanting Conservation and Resource Mg	All Activity Values	5,994.50			5,994.50
		5,554.50			3,554.50
151132-PWOD County-Wide Tree Prog-Active Parks - Conservation and Resource Manag	00000000-No Activity	532,545.04	-	-	532,545.04
151152-4 WOD County-while thee Progractive Parks - Conservation and Resource Manag	All Activity Values	532,545.04	-	_	532,545.04
	All Activity values	552,545.04			552,545.04
151135-PWOD County-Wide Tree Prog-Preservation Parks - Conservation and Resource	0000000-No Activity	514,854.00	-	-	514,854.00
151155-PWOD County-white Thee Prog-Preservation Parks - Conservation and Resource	All Activity Values	514,854.00	-	-	514,854.00
	All Activity values	514,654.00	-		514,654.00
154006 DWALL Tree Maintenance Other Deviced Environment	00000000-No Activity	527,911.21	9,236.04	477,541.05	41,134.12
154006-PWML Tree Maintenance - Other Physical Environment		527,911.21	9,236.04	,	41,134.12
	All Activity Values	527,911.21	9,230.04	477,541.05	41,154.12
		2 277 064 42	774000 50	00704.40	2422020 42
154007-PWML 630-City Tree Planting Prog - Other Physical Environment	0000000-No Activity	3,277,964.12	771333.58		2422839.42
	All Activity Values	3,277,964.12	771,333.58	83,791.12	2,422,839.42
154008-PWML Patton Rd And Beach Blvd Tree Planting - Conservation and Resource M	0000000-No Activity	-	-	-	-
	All Activity Values	-			-
		4 624 422			4 004 400
154009-PWML Zoo Landscaping-Asian Exhibit - Conservation and Resource Management	0000000-No Activity	1,031,432.38	-	-	1,031,432.38
	All Activity Values	1,031,432.38			1,031,432.38
191015-JXSF Conservation and Resource Management	0000000-No Activity	-	-	-	-
	All Activity Values	-			-
		23,818,386.95	2,241,560.09	1,770,913.04	19,805,913.82
Better Jacksonville Plan					
153104-PWCP Public Works Capital Projects - Road and Street Facilities	008449-Tree Mitigation Project	1,717,826.00	-	-	1,717,826.00



U

0
• —
5
5
•
Ξ
<u> </u>
Ξ
<u> </u>
0
Ō
-
a)
ŏ
Ľ.
a
5
- 24
<u> </u>
0
S
2
5
ŏ
_

			_
1	ſ	V	7
	2		ļ
1			í
		٧	
1	1	1	
	1		2
	Ĵ		
	1	C)
	1		1
	-	2	
	I	1	0
		E	
		E	
	ç	7	
		u	'n
		ç	2
	l	ī	
,	_	q	J
		Ś	2
		U U	9
			9
		2	2

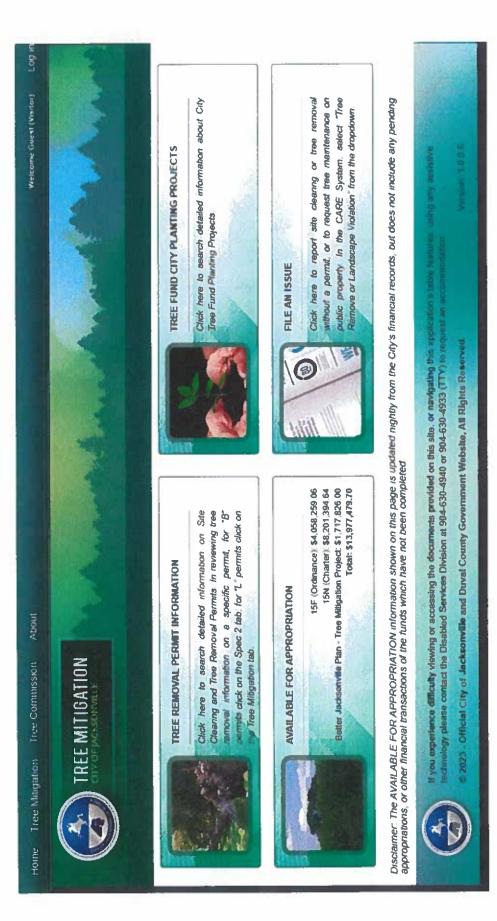
<u>Available Funds Summary (as of April 3, 2023)</u>	[March 2023	April 2023
15F Ordinance Funds Available for Council Appropriation	ppropriation (a)	\$3,242,300.90	\$3,817,284.06
Allocated for Remove and Replace to Public Works	Public Works (b)	\$4,233,738.20	\$3,176,748.06
Allocated for 630-City to Public Works (c)	(c)	\$2,448,234.66	\$2,470,651.26
Available for Level 2 Allocation by Tree Commission (d)	e Commission (d)	\$8,816,952.57	\$8,244,030.97
Available for Level 3 Allocation by Tree Commission (e)	e Commission (e)	\$1,563,140.12	\$1,561,289.50
Total Allocated to PW for 6	Total Allocated to PW for 630-City and Remove & Replace (b) + (c)	\$6,681,972.86	\$5,647,399.32
Total Available for Allocation by Tree Commission	on by Tree Commission (d) + (e)	\$10,380,092.69	\$9,805,320.47
15N Charter Funds Available for Council Appropriation	opriation (f)	\$7,998,626.15	\$8,197,909.64
BJP Tree Mitigation Dollars available for Council Appropriation (g)	ncil Appropriation (g)	\$1,717,826.00	\$1,717,826.00
Total Avail for A	Total Avail for Appropriation by Council (a) + (f) + (g)	\$12,958,753.05	\$13,733,019.70
Total Avail for Al	Total Avail for Allocation by Tree Commission (d) + (e)	\$10,380,092.69	\$9,805,320.47
	Total Funds Not Encumbered	\$23,338,845.74	\$23,538,340.17
Encumbered Funds Summary (as of April 2023)	23)	Mar-23	Apr-23
	Encumbered Level 2 Proj Funds	\$1,014,184.69	\$1,627,475.69
	Encumbered Level 3 Proj Funds	\$151,952.50	\$139,184.00

\$1,766,659.69

\$1,166,137.19

Total Funds Encumbered

As of 4/10/2023



	City of Jacksonville Tree Commission Financials Combined Balance Sheet March 31, 2023	
Cash	34,088,248.81	
Accounts Payable	(50,573.98)	
Fund Balance Beginning Fund Balance YTD Gain\Loss Adjusted Fund Balance	(30,070,515.04) (3,967,159.79) (34,037,674.83)	
Available Balance Calculation	- 34,088,248.81	Bank Funds
Less:		
AP	50,573.98	Accounts Payable
Funds Available	18,240,729.39	Appropriated Funds by City Council
Encumbrances (Open POs)	3,469,672.81	Appropriated and Allocated
Sub-Total Adjustments	21,760,976.18	
Unappropriated/Unallocated	12,327,272.63	
Appropriated/Unallocated *	1,717,826.00	Better Jacksonville Plan **
Total Unallocated Funds	14,045,098.63	

* Better Jacksonville Funds are not in Ordinance or Charter Funds. Therefore, the Tree Commission cannot re-appropriate those funds.

** Better Jacksonville dollars are budgeted to See Activities/Projects Sheet

City of Jacksonville Tree Commission Financials Combined Statement of Activity March 31, 2023

	Actu	als	Budget
	31-Mar	YTD	
Revenues			
Ordinance appropriation			520,768.00
Tree Mitigation Funds - Article 25	288,219.00	551,460.00	
Investment Pool Earnings	127,744.21	268,322.35	
Contributions From Private Sources	356,329.31	1,943,790.00	
Contribution-Loss Deductible		12,602.40	
Transfer from fund balance	-	3,298,969.79	
Total	772,292.52	6,075,144.54	520,768.00
Expenses			
Summarized expenses	283,285.76	2,107,984.75 *	23,818,386.95
Net	489,006.76	3,967,159.79	(23,297,618.95)

* Budget is compomprised of current year budget and prior year carry forward.

City of Jacksonville Tree Commission Ordinance - 15304 - Tree Protection & Related Expenditures Balance Sheet March 31, 2023

Equity in Pooled Cash	25,871,306.78
Accounts Payable	(50,573.98)
Fund Balance	
Beginning Fund Balance	(22,275,797.75)
YTD Gain\Loss	(3,544,935.05)
Adjusted Fund Balance	(25,820,732.80)
Available Balance Calculation	
Cash	25,871,306.78
Less:	
AP	50,573.98
Funds Available(Budget)	18,240,729.39
Encumbrances (Open POs)	3,469,672.81
Sub-Total Adjustments	21,760,976.18
Unappropriated/Unallocated	4,110,330.60

City of Jacksonville Tree Commission Ordinance - 15304 - Tree Protection & Related Expenditures Statement of Activity March 31, 2023

	31-Mar	YTD	Budget
	21-14(9)	110	Dudget
Revenues			
Ordinance appropriation			520,768.00
Tree Mitigation Funds - Article 25	180,314.00	190,871.00	
Investment Pool Earnings	98,375.90	206,686.61	
Contributions From Private Sources			
	326,961.00	1,943,790.00	
Contribution-Loss Deductible	2,278.80	12,602.40	
Transfer from fund balance	-	3,298,969.79	
Total Revenue	607,929.70	5,652,919.80	520,768.00
Expenses			
Expenses *	283,285.76	2,107,984.75	23,818,386.95
Net	324,643.94	3,544,935.05	(23,297,618.95)
* Budget is compomprised of current year budget and			

prior year carry forward.

City of Jacksonville Tree Commission Charter - 15305- Tree Mitigation & Related Expenditures Balance Sheet March 31, 2023

Equity in Pooled Cash	8,216,942.03
Accounts Payable	0
Fund Balance	<i>/</i>
Begining Fund Balance 10/1/22	(7,794,717.29)
YTD Gain\Loss	(422,224.74)
Adjusted Fund Balance	(8,216,942.03)
Available Balance Calculation Cash Less: AP Funds Available	8,216,942.03
Encumbrances (Open POs)	
Sub-total	(m))
Unappropriated/Unallocated	8,216,942.03

City of Jacksonville Tree Commission Charter - 15305- Tree Mitigation & Related Expenditures Statement of Activity March 31, 2023

	Actua	ls	Budget
	31-Mar	YTD	
Revenues			
Tree Mitigation Funds - Article 25	107,905.00	360,589.00	
Investment Pool Earnings	29,368.31	61,635.74	
	137,273.31	422,224.74	
Expenses			
	77	-	e.
Net	137,273.31	422,224.74	-

Activity/Project Status as of Mar-23 City of Jacksonville **Tree Commission**

> 151004 PWOD Tree Mitigation & Related Expenses - Conservation and Resource Manag 151004 PWOD Tree Mitigation & Related Expenses - Conservation and Resource Manag 151004 PWOD Tree Mitugation & Related Expenses - Conservation and Resource Manag 151004-PWOD Tree Mitigation & Related Expenses - Conservation and Resource Manag 151004 PWOD Tree Mitigation & Related Expenses Conservation and Resource Manag [51004 PWOD Tree Mitigation & Related Expenses - Conservation and Resource Manag 151004-PWOD Tree Mitigation & Related Expenses - Conservation and Resource Manag [51004 PWOD Tree Mitigation & Related Expenses Conservation and Resource Manag (51004-PWOD Tree Mitigation & Related Expenses - Conservation and Resource Manag 151004-PWOD Tree Mitigation & Related Expenses - Conservation and Resource Manag 151004 PWOD Tree Mitigation & Related Expenses Conservation and Resource Manag 151004-PWOD Tree Mitigation & Related Expenses Conservation and Resource Manag 151004-PWOD Tree Mitigation & Related Expenses - Conservation and Resource Manag 151004-PWOD Tree Mitigation & Related Expenses - Conservation and Resource Manag 151004-PWOD Tree Mitigation & Related Expenses - Conservation and Resource Manag 151004-PWOD Tree Mitigation & Related Expenses - Conservation and Resource Manag 151004 PWOD Tree Mitigation & Related Expenses - Conservation and Resource Manag

151016-PWOD Forrest Street Ash Site Tree Planting - Conservation and Resource Mg

151132 PWOD County-Wide Tree Prog Active Parks - Conservation and Resource Manag

151135- PWOD County Wide Tree Prog Preservation Parks - Conservation and Resource

154006 PWML Tree Maintenance - Other Physical Environment

154007 PW/ML 630 City Tree Planting Prog Other Physical Environment

154008-PWML Patton Rd And Beach Blvd Tree Planting Conservation and Resource M

154009-PWML Zoo Landscaping Asian Exhibit - Conservation and Resource Management

191015 JXSF Conservation and Resource Management

00000378 County Wide Tree Prog-Remove - Replace 00000604 Intersec Bridge, Misc 09-10 Landscaping 00001606 Suizbacher Village Level 3 Tree Planting 00000189-57h & Cleveland Ash Site Tree Planting 00001036-Springfield Preservation Tree Planting 00000275 Brown's Dump Ash Site Tree Planting 00000429-Duval County School Board Property 00000982-Tree Protection & Related Expenses 00001607 Hugenot Park Level 3 Tree Planting 00001316-Moncrief Rd Beautification Project 00000651 King St Planting College To Park 00000744 North Main Street Landscaping 00001315-Level 2 Tree Planting Program 00001623 Level 3 Tree Planting Program 00001035 Mandarin Road Tree Planting 00000541-Hammond Blvd Project 00001345-District & Tree Planting

00000000-No Activity All Activity Values 0000000-No Activity All Activity Values 0000000-No Activity All Activity Values 0000000-No Activity All Activity Values 00000000 No Activity All Activity Values 00000000 No Activity All Activity Values 0000000-No Activity All Activity Values

00000000 No Activity

All Activity Values

153104 PWCP Public Works Capital Projects - Road and Street Facilities Better Jacksonville Plan

008449 Tree Mitigation Project

1,717,826.00

1,717,826.00

Funds Available	Feb-23	6,593,80	884.25	3,176,748.06	92,243,50	10,283.00	18,467.68	8,724 53	9,155,68	2,294,73	74,601.00	211,446.84	8,255,866.97	140,238.62		10,759,90	72,207.20	1,561,289.50	13,651,805.26	5,994.50	5,994,50	532,545.04	533 545 04	532,545,04	514,854.00	514,854.00	33,446.95	33,446.95	2,470,651.26	2.470.651.26		1,031,432,38	1,031,432,38	2 - 2		18,240,729.39	
Expenditures Fi	23			208,566.87		8,309.90							1,221,466.37	13,455.12				1,850.62	1,453,648.88	2		5			2		489,533,81	489,533.81	152,033.56	152 033 56		-				2,095,216,25	
Obligation	eb-23			1,203,856.33	19		6	3t	6	2			1,464,243.98	101 25	e.	2,077.50	6	151,952,50	2,822,231.56		23	3		,	1		4,930,45	4,930.45	655,279.30	55.279		đ.				3,482,441.31	
Budget	Feb-23	6,593.80	884 25	4,589,171.26	92,243.50	18,592.90	18,467,68	8,724.53	9,155,68	2,294.73	74,601.00	211,446.84	10,941,577.32	153,794,99	2	12,837,40	72,207,20	1,715,092,62	17,927,685,70	5,994.50	5,994,50	532,545,04	10 U 1 1 U 1	532,545.04	514,854.00	514,854 00	527,911,21	527,911.21	3,277,964,12	3.277.964.12		1.031,432.38	1,031,432.38		1	23,818,386.95	

CTIVE CITY OF JACKSONVILLE LEVEL 2 TREE PLANTING PROJECTS
9
LANTIN
TREE
2
VEL
E
ILLE
N
SO
IACI
U.
Ł
EC
CIV S
A

ATTACHMENT F

Visit https://pg-cloud.com/JacksonvilleFL/ for City of Jacksonville Tree Project Maps axtreemitization.coi.net - Tree Fund City Projects for links to legislation and planting details

		Visit jaxtreemitigation.coj.net - i ree Fund City Projects for links to regisiation and planting details	y Projects for links to le	gisiation and planting detai	12		
1999	Requesting Entity	Project Scope	Tree Commission Approval Date	Status	Allocated Amount	Obligated	Contract/Warranty
Ч	John Gorrie Dog Park/Friends of John Gorrie Dog Park	Trees along Park Right of Way - Buffer - 11 Trees	Jul-20	Installation Complete	\$23,166.00		Liberty 2/yr
2	2 Love Grove/Willowbranch	Trees in right of ways around and within Willowbranch Park - 51 Trees	Jun-20	Phase 1 Complete	\$93,742.00		Liberty 2/yr
m	Greenland Park/residents adjacent to park	Trees within Park - 53 trees	Jul-20	installation Complete	\$95,580.00		Liberty 2/yr
4	Lake Mandarin HOA Tree Planting/Resident request	Trees within 4 HOA's residential Right of Ways and Parks - 94 trees	Nov-20	Installation Complete	\$190,168.00		Liberty 2/yr
5	Tom Marshall Park/Sports Association	Trees within ballpark and right of ways - 39 trees	Nov-20	Installation Complete	\$69,336.00		Liberty 2/yr
9		Trees within 7 boat ramps and parks - 62 trees	Nov-20	Installation Complete	\$111,132.00		Liberty 2/yr
2		Trees within park - field restoration - 27 trees	Mar-21	Installation Complete	\$53,055.00		Liberty 2/yr
~	Twin Lakes Academy ES/School	Trees within school grounds and ROW - 66 trees	May-21	Installation Complete	\$122,553.00		Liberty 2/yr
6	Kernan Bivd./CM	Trees within medians and Row of Kernan Blvd 132 trees	May-21	Installation Complete	\$276,722.50		Liberty 2/yr
10	10 Amelia View/residential	Trees within medians and ROW in Amelia View community - 73 trees	May-21	Installation Complete	\$145,395.00		Liberty 2/yr
11	Whitehouse Park/Parks and residential	Trees within play area and recreational fields. • 29 trees	Jun-21	Installation Complete	\$54,594.00		Liberty 2/yr
12	Baker Point Park/Parks and residential	Trees within park undergoing improvements - 8 trees	Jun-21	Installation Complete	\$17,091.00		Liberty 2/yr
13	Fort Caroline Rd. Tree Planting	Fort Caroline Rd. Tree Planting Trees within right of way along Fort Caroline Rd. 66 trees	Jul-21	Installation Complete	\$157,369.50		Liberty 2/yr
14	14 Norfolk Soutel Tree Planting	Trees within medians and right of way along Norfolk Blvd. 36 trees	Jul-21	Installation Complete	\$90,106.00		Liberty 2/yr
15	15 Jax Beach Park and ROW	Trees within parks and right of way. 150 trees	Sep-21	Installation Complete	\$277,789.50	1	Liberty 2/yr
16	Gold Star Family Memorial Highway	Trees within retention pond and right of way. 200 trees	Sep-21	Installation Complete	\$450,921.00		Liberty 2/yr

Interplace Description State			Visit https://pg-cloud.com/JacksonvilleFL/ for City of Jacksonville Tree Project Maps	eFL/ for City of Jackson	ville Tree Project Maps			
requerting circly Approach Date Statistic Complete Statistic Compl	2		visit jaxtremitigation.coj.net - iree runo cit	Tree Commission				
wortheam fiberworktest along and refersible of foorthank fiberworkbec.21test along and refersible of foorthank fiberworktest along median .33 testtest along median .33 testtest along median .33 testtest along median .33 testtest along median .33 test along median .33 testtest along median .33 test along median .34 test along median	- 1	kequesting Entity	Project scope	Approval Date	SUID	Allocated Amount	Obligated	Contract/Warranty
Barbone ParktTestalistican CompleteSuggiodSuggiodBarbone ParktFree stang play areas and trait of lathche Park. 29 testsDec.21Instaliation CompleteSuggiodBarbone ParktFree stang play areas and trait of lathche Park. 29 testsMm-22Instaliation CompleteSug. 300.00Ethoual ParktFree stang play areas and trait of lathche Park. 29 testsMm-22Instaliation CompleteSug. 300.00Ethoual ParktStestsMm-22Instaliation CompleteSug. 300.00Mm-22District 7 ParksStestsMm-22InsportermentSug. 300.00Mm-22District 7 ParksStestsMm-22InsportermentSug. 300.00Mm-22District 7 ParksInsportermentMm-22Inspirit on protermentSug. 300.00Mm-22District 7 ParksInspirit on protermentUn-22Inspirit on protermentSug. 300.00Mm-22District 7 ParksInspirit on protermentUn-22Inspirit on protermentSug. 300.00Mm-22District 7 ParksInspirit on protermentUn-22Inspirit on protermentSug. 300.00Mm-22District 7 ParksInspirit on protermentInspirit on protermentSug. 300.00Mm-22Mm-22Mm-22District 7 ParksInspirit on protermentInspirit on protermentSug. 300.00Sug. 300.00Mm-22District 7 ParksInspirit on protermentInspirit on protermentSug. 300.00Sug. 300.00District 7 ParksInspirit on protermentInspirit on proterment			Trees along trail and riverside of Northbank Riverwalk/Geffen Park area. 68 trees	Dec-21	Installation Complete	\$116,125.00		Liberty 2/yr
Columbia Power RetentionTecc along phy areas and ratis of alobe Park. 28 tetesDec 21Installation Complete513,60,00S13,60,00Februer Park.Tese along noture trait.31 treesMar-25Mar-22in procurementi5106,000,00Februer ParksS5 trees.Mar-22Mar-22in procurementi5106,000,00Obtrict 7 ParksS5 trees.Mar-22Mar-22in procurementi5105,000,00Obtrict 7 ParksS5 trees.Mar-22Mar-22Mar-2251,55,000,00Obtrict 7 ParksS5 trees.Mar-22Mar-22Mar-2251,55,000,00Obtrict 7 ParksS5 trees.Mar-22Mar-22S5,53,000,00Obtrict 7 ParksObtroesMar-22Mar-22Mar-2251,55,000,00Obtrict 7 ParksMar-22Mar-22Mar-22Mar-22S5,53,53,00Obtrict 7 ParksMar-22Mar-22Mar-22Mar-22S5,53,53,500ObtroesTese in Policite 138 treesMar-22Mar-22Mar-22S10,000,00ObtroesTese in Policite 138 treesS6,72,500Mar-22S10,23,000ObtroesTese in Policite 138 treesMar-22Mar-22Mar-22Mar-22ObtroesTese in Policite 138 treesMar-22Mar-22Mar-22S10,000,00ObtroesTese in Policite 138 treesMar-22Mar-22Mar-22S13,000,00ObtroesTese in Policite 138 treesMar-22Mar-22Mar-22Mar-22ObtroesTese in Policite 138 trees<	18	Jarboe Park	Trees along play areas and trails of Jarboe Park. 76 trees	Dec-21	Installation Complete	\$145,918.00		Liberty 2/yr
Fehrmet FankTrees along nature trait it teresMar -22Installation Complete5400400S400District 7 ParksSt trees.Mar -22in procurement\$105,0000Mar -2District 7 ParksSt trees.Mar -22in procurement\$105,0000Mar -2District 7 ParksSt trees.Mar -2Mar -2in procurement\$105,0000Mar -2District 7 ParksJost treesMar -2Mar -2In procurement\$105,0000Mar -2District 7 ParksJost treesMar -2Mar -2In procurement\$102,356,000Mar -2District 7 ParksJost treesJost treesJost treesJost trees\$52,350,000Mar -2District 7 ParksJost treesJost treesJost treesJost 10,000Sep -2Sep -2Sep -2District 7 ParksJost treesJost 2000Jost 20,000Sep -2Sep -2Sep -2Sep -2District 7 ParksTrees along median JS treesNov-2Sep -2Sep -2Sep -2Sep -2District 8 District 7 ParksSep -2Antilation CompleteSi 32,364,00Sep -2Sep -2District 8 District 8 District 8Trees along median JS treesNov-2Sep -2Sep -2Sep -2Sep -2District 8 District 8 District 8Trees along median JS treesNov-2Sep -2Sep -2Sep -2Sep -2Sep -2District 8 District 8 District 8Trees along median JS treesNov-2Sep -2Sep -2Sep -2Sep -2 <td>61</td> <td></td> <td>Trees along play areas and trails of Jarboe Park. 29 trees</td> <td>Dec-21</td> <td>Installation Complete</td> <td>\$51,840.00</td> <td></td> <td>Liberty 2/yr</td>	61		Trees along play areas and trails of Jarboe Park. 29 trees	Dec-21	Installation Complete	\$51,840.00		Liberty 2/yr
District ParksS trees.Mar 22in procumentS 105,00.00ModeDistrict Farks195 Trees195 TreesMar 22in procumentS 105,00.00ModeDistrict Farks195 Trees195 TreesMar 22in procumentS 253,00.00ModeDemoededTees along median 35 treesMar 22Mar 21Installation completeS 253,00.00ModeDemoededTees along median 35 treesMur 22ModeS 233,35.00ModeModeAlone ParkTees along median 35 treesMur 22ModeS 333,35.00ModeCollins RoadTees along median 38 treesS 292,25ModeS 333,35.00ModeCollins RoadTees along median 38 treesNov22ModeS 333,35.00ModeCollins RoadTees along median 38 treesNov22ModeS 333,35.00ModeCollins RoadTees within retention pounds and right of way 13 treesNov22ModeS 333,35.00ModeCollins RoadTees within retention pounds and right of way 13 treesNov22ModelS 333,05.00ModeCollins RoadTees within retention pounds and right of way 13 treesNov22ModelS 333,05.00ModelCollins RoadTees within retention pounds and right of way and ModelNov22ModelS 333,05.00ModelCollins RoadTees within retention pounds and right of way 13 treesNov22ModelS 333,05.00ModelModel Road PoundTees within retention pounds and right of way 13	20	Fishweir Park	Trees along nature trail. 21 trees	Mar-22	Installation Complete	\$40,014.00		Liberty 2/yr
Districts ParksJ55 TreesMar-22in procuementSq25,60.00Mar-22DetwoodTess along median.d3 teesMay-22Intallation completeSq5,31.00Mar-21DetwoodTess along median.d3 teesJu-22Intallation completeSq5,31.30Mar-21Shin Johne Bluff RoadTees along median.d3 teesJu-22Intallation completeSt6,31.30Mar-21Shin Johne Bluff RoadTees along median.189 treesJu-22Intallation completeSt8,235.00Mar-21Shin Johne Bluff RoadTees along median.183 treesSup-22awaiting legal formSt82,335.00Mar-21Collms RoadTees along median.183 treesSup-22awaiting legal formSt102,336.00Mar-21Collms RoadTees along median.183 treesNov-22Intallation CompleteSt132,450Mar-21College Street Drive KTees along median.163 treesNov-22Intallation CompleteSt132,430Mar-21College Street Drive KTees within retencion poud ad referNov-22Intallation CompleteSt132,430Mar-21College Street Drive KTees within retencion poud ad referDec-22Nov-22Intallation CompleteSt13,430Mar-21College Street Drive KTees within retencion poud 34 treesDec-23Nov-22Nov-22St1,430Mar-21College Street Drive KTees within retencion poud 34 treesDec-23Nov-22St1,430Mar-21Mar-21College Street Drive KTees within Right of way-13 treesDec-23 <td< td=""><td>21</td><td>District 7 Parks</td><td>S5 trees.</td><td>Mar-22</td><td>in procurement</td><td>\$106,000.00</td><td></td><td>1-yr</td></td<>	21	District 7 Parks	S5 trees.	Mar-22	in procurement	\$106,000.00		1-yr
DervoodTess along median 43 treesMay-23Installation completeS68.319.00S68.319.00Hana ParkJob treesJob treesJun-22Installation completeS264.584.80May-26Hana ParkJob treesJob treesJun-22Installation completeS264.584.80May-28Solut Johns Bluff ReadTrees in school grounds. 56 treesJun-22Installation completeS283.238.50May-28Wolfon High SchoolTrees in school grounds. 56 treesSep-22avaiting legal formS102.336.00May-28Wolfon High SchoolTrees along median. 138 treesSep-22Installation completeS133.65.00May-28Wolfon High SchoolTrees along median. 138 treesNov-22Installation completeS133.65.00May-28Mont Center DrheteTrees along median. 138 treesNov-22Installation completeS133.05.00May-28Mont Center DrheteTrees within retention ponds and right of way. 1218 treesNov-22Installation completeS13.09.00May-28Geld Star Family MemorialTrees within retention ponds and right of way. 1218 treesDec-23Unov-22S13.00.00May-28Highway Phase 2Trees within retention ponds and right of way. 1218 treesDec-23Unov-23S13.09.00S13.09.00Highway Phase 2Trees within Right of way. 1318 treesDec-23Unov-23Unov-23S13.09.00May-28Highway Phase 2Trees within Right of way. 1318 treesDec-23Dec-23Unov-23S13.09.00May-28<	22	District 5 Parks	195 Trees	Mar-22	in procurement	\$452,600.00		1-yr
Hama ParkInferenceIun-22Installation CompleteSeq.5g4.80Seq.5g4.80Saint Johrna Bluff RoadTees along Median. 130 teesJul-22Installation CompleteS289.336.00S389.336.00Saint Johrna Bluff RoadTees in school grounds. 56 treesSep-22avaiting legal form\$102.336.00S389.366.00Collma RoadTrees along median. 183 treesSep-22Installation Complete\$102.336.00S389.265.00Collma RoadTrees along median. 183 treesSep-22Installation Complete\$133.05.00S389.265.00Collma RoadTrees along median. 163 treesNov-22Installation Complete\$133.05.00S389.265.00College Street Parking Islands, 4 trees.Nov-22Installation Complete\$133.05.00S38.265.00College Street Parking Islands, 4 trees.Nov-22Installation Complete\$13.03.00S13.03.00College Street Parking Islands, 4 trees.Nov-22Installation Complete\$13.03.00S13.03.00College Street Parking Islands, 4 trees.Dec-23Distallation Complete\$13.03.00S13.03.00College Street Parking Islands, 4 trees.Tees within retention ponds and right of way. 121 treesS13.03.00S13.03.00S13.03.00For Colline Road PondTrees within Right of way. 131 treesTee S13.03.00S13.03.00S13.03.00For Colline Road PondTrees within Right of way. 131 treesS13.03.00S13.03.00S13.03.00For Coller Road PondTrees within Right of way. 131 treesN/AIo Tree Commission <td>23</td> <td>Deerwood</td> <td>Trees along median. 43 trees</td> <td>May-22</td> <td>Installation complete</td> <td>\$86,319.00</td> <td></td> <td>Liberty 2/yr</td>	23	Deerwood	Trees along median. 43 trees	May-22	Installation complete	\$86,319.00		Liberty 2/yr
Saint Johns Bluff RoadTrees along Median. 189 treesJul-22Instaliation CompleteS38, 238, 50S38, 238, 238, 50S38, 238, 238, 50S38, 238, 20S38, 238, 20S38, 238, 20 <td>24</td> <td>Hanna Park</td> <td>106 trees</td> <td>Jun-22</td> <td>Installation Complete</td> <td>\$264,584.80</td> <td></td> <td>Liberty 2/yr</td>	24	Hanna Park	106 trees	Jun-22	Installation Complete	\$264,584.80		Liberty 2/yr
Wolfon High SchoolTees in school grounds. 56 treesSep-22avaiting legal form\$107.336.00\$107.336.00\$107.336.00\$107.336.00\$100.1386.00\$100.100	25	Saint Johns Bluff Road	Trees along Median. 189 trees	Jul-22	Installation Complete	\$388,238.50		Liberty 2/yr
Collins RoadTrees along median. 183 treesSep-22Installation CompleteS332,65.00Airport Center Drive ETrees along median. 76 treesNov-22Installation Complete\$153,043.00College Street Parking IslandsTrees in Parking Islands, 4 trees.Nov-22Installation Complete\$13,019.00College Street Parking IslandsTrees within retention ponds and right of way. 1218 treesNov-22bidding process\$2,300,000.00Gold Star Family MemorialTrees within retention pond. 34 trees.Dec-22bidding process\$2,300,000.00Highway Phase 2Trees within Right of way. 13 treesFeb-23to MBRC\$53,479.00Price ParkTrees within Right of way. 13 treesN/Ato Tree Commission\$23,000.00Price ParkTrees within Right of way. 13 treesN/Ato Tree Commission\$53,000.00Amelia View Phase 2Trees within Right of Way. 34 treesN/Ato Tree Commission\$53,140.00Amelia View Phase 2Trees within Right of Way. 34 treesN/Ato Tree Commission\$53,140.00Amelia View Phase 2Trees within Right of Way. 34 treesN/Ato Tree Commission\$53,140.00Amelia View Phase 2Trees in parks. 202 treesN/AN/Ato Tree Commission\$53,140.00	26	Wolfon High School	Trees in school grounds. 56 trees	Sep-22	awaiting legal form	\$102,336.00		Liberty 2/yr
Airport Center Drive ETrees along median. 76 trees.Nov-22Installation Complete\$153,643.00College Street Parking Islands, A trees.Nov-22Installation Complete\$13,019.00Gold Star Family Memorial Highway Phase 2Trees within retention ponds and right of way. 1218 treesNov-22bidding process\$2,300,000.00Highway Phase 2Trees within retention pond. 34 treesDec-22bidding process\$5,300,000.00Fort Caroline Road PondTrees within retention pond. 34 treesFeb-23to MBRC\$61,479.00Kernan Blvd NTrees within Right of way and MedianFeb-23to MBRC\$51,479.00Price ParkTrees within Right of way. 13 treesN/Ato Tree Commission\$52,300,000 00Amelia View Phase 2Trees within Right of Way. 34 treesN/Ato Tree Commission\$52,370.00Anteila View Phase 2Trees in parks. 202 treesN/Ato Tree Commission\$52,370.00Anteila View Phase 2Trees in parks. 202 treesN/Ato Tree Commission\$52,370.00Anteila View Phase 3Trees in parks. 202 treesN/Ato Tree Commission\$52,370.00	27	Collins Road	Trees along median. 183 trees	Sep-22	Installation Complete	\$338,265.00		Liberty 2/yr
College Street Parking Islands, Trees in Parking Islands, A trees.Nov-22Installation Complete\$13,019,00Gold Streamily Memorial Highway Phase 2Trees within retention ponds and right of way. 1218 treesDec-22bidding process\$2,300,000.00Highway Phase 2Trees within retention pond. 34 treesDec-22bidding process\$2,300,000.00Foot Caroline Road PondTrees within retention pond. 34 treesFeb-23to MBRC\$61,479.00Fort Caroline Road PondTrees within Right of way and MedianFeb-23to MBRC\$531,059.00Price ParkTrees within Right of way. 13 treesN/Ato Tree Commission\$27,216.00Amelia View Phase 2Trees within Right of Way. 34 treesN/Ato Tree Commission\$237,216.00Amelia View Phase 2Trees in parks. 202 treesN/Ato Tree Commission\$231,440.00Foot Romest ParksTrees in parks. 202 treesN/Ato Tree Commission\$321,440.00	28	Airport Center Orive E	Trees along median. 76 trees	Nov-22	Installation Complete	\$153,643.00		Liberty 2/yr
Gold Star Family Memorial Highway Phase 2Trees within retention ponds and right of way. 1218 treesDec-22bidding process\$2,300,000.00Highway Phase 2Trees within retention pond. 34 treesDec-23to MBRC\$51,479.00Fort Caroline Road PondTrees within retention pond. 34 treesFeb-23to MBRC\$51,479.00Kernan Blvd NTrees within Right of way and MedianFeb-23to MBRC\$531,059.00Price ParkTrees within Right of way. 13 treesN/Ato Tree Commission\$27,216.00Price ParkTrees within Right of Way. 34 treesN/Ato Tree Commission\$27,216.00Onthwest ParksTrees in parks. 202 treesN/Ato Tree Commission\$27,216.00SaturationSaturationSaturationSaturationSaturationOnthwest ParksTrees in parks. 202 treesN/Ato Tree CommissionSaturationSat	29	Colkege Street Parking Islands	Trees in Parking Islands, 4 trees.	Nov-22	Installation Complete	\$13,019.00		Liberty 2/yr
Fort Caroline Road PondTrees within retention pond. 34 treesFeb-23to MBRC\$61,479.00Kernan Blvd NTrees within Right of way and MedianFeb-23to MBRC\$591,059.00Price ParkTrees within Right of way. 13 treesN/Ato Tree Commission\$27,216.00Amelia View Phase 2Trees within Right of Way. 34 treesN/Ato Tree Commission\$27,216.00Northwest ParksTrees in parks. 202 treesN/Ato Tree Commission\$321,440.00	30	Gold Star Family Memorial Highway Phase 2	Trees within retention ponds and right of way. 1218 trees	Dec-22	bidding process	\$2,300,000.00		To Bid 2/yr
Kernan Blvd NTrees within Right of way and MedianFeb-23to MBRC\$591,059.00Price ParkTrees within Right of way. 13 treesN/Ato Tree Commission\$27,216.00Amelia View Phase 2Trees within Right of Way. 34 treesN/Ato Tree Commission\$52,370.00Northwest ParksTrees in parks. 202 treesN/Ato Tree Commission\$321,440.00	31	Fort Caroline Road Pond	Trees within retention pond. 34 trees	Feb-23	to MBRC	\$61,479.00		Liberty 2/yr
Price ParkTrees within Right of way. 13 treesN/Ato Tree Commission\$27,216.00Amelia View Phase 2Trees within Right of Way. 34 treesN/Ato Tree Commission\$62,370.00Northwest ParksTrees in parks. 202 treesN/Ato Tree Commission\$321,440.00			Trees within Right of way and Median	Feb-23	to MBRC	\$591,059.00		Liberty 2/yr
Amelia View Phase 2 Trees within Right of Way. 34 trees N/A to Tree Commission \$62,370.00 Northwest Parks Trees in parks. 202 trees N/A to Tree Commission \$321,440.00	33	Price Park	Trees within Right of way. 13 trees	N/A	to Tree Commission	\$27,216.00		Liberty 2/yr
Northwest Parks Trees in parks. 202 trees N/A to Tree Commission \$321,440.00		Amelia View Phase 2	Trees within Right of Way. 34 trees	N/A	to Tree Commission	\$62,370.00		Liberty 2/yr
		Northwest Parks	Trees in parks. 202 trees	N/A	to Tree Commission	\$321,440.00		Parks 1/year bid

Since 2017

Projects planted through legislation

-12/01/20 نۍ کړ.

				Purchase Order			
	Appropriated			Amount		Remainder	Status
Ordinance	Amount	Date	Project	Amount	Date	Remainder in project	Status
							Closed
							(Rolling
							\$9,155.68
							back into
2017-0111	\$22,057.00	2/14/2017	2/14/2017 Main Street	\$22,057.00	2/19/2020	\$9,155.68	Ordinance)
2017-0767	\$175,761.00	11/14/2017	11/14/2017 Hammond BLVD	\$165,478.00	5/4/2020	\$0.00	Closed
2018-0002	663 EAN 03	1/0/2010	1/0/2010 Date Palm Planting		0/1/0	¢0 00	Closed
2018-0043	\$18,364.21	1/23/2018	1/23/2018 Old Saint Augustine	\$18,364.21	2/19/2020	\$0.00	Closed
							Closed
							(Rolling
							\$8,724.53
							back into
2018-0159	\$85,366.23	3/13/2018	3/13/2018 King Street	\$85,366.23	2/19/2020	\$8,724.53	Ordinance)
2018-0273	\$31,232.60	4/24/2018	4/24/2018 Avondale Planting	\$31,232.60	2/19/2020	\$0.00	\$0.00 Closed
2018-0307	\$26,435.84	5/8/2018	5/8/2018 Lenox Ave	\$26,435.84	2/19/2020	\$0.00	Closed
2018-0369	\$31,265.81	6/12/2018	6/12/2018 Harts Road Planting	\$30,687.61	0202/61/2	\$0.00	\$0.00 Closed
2018-0369			Harts Road Planting	\$578.20	2/26/2020	\$0.00	Closed
2018-0190	\$32,202.87	8/29/2018	8/29/2018 Patton Road	\$32,202.87	2/19/2020	\$0.00 Closed	Closed

Orange Fill indicated total money for column

Page 2

Green fill indicates amount available in pool of money

Obligation- Funds have been assigned to a project and a purchase order has been issued

Allocated- Already been approved by City Council/Tree Commission and MBRC approved funds

Available for Appropriation- Requires City Council Approval

Total

\$2,515,199.50

\$105,587.00

3/10/2020 Huguenot Park

Total

\$1,997,988.47 Total

\$388,843.73

\$72,207.20 Ordinance)

\$105,587.00

5/1/2020

2020-0113

2020-0114

\$72,298.00

3/10/2020 Sulzbacher Village

\$71,925.00

4/28/2020

\$12,837.40

(Rolling

\$72,207.20

back into

Closed Ordinance) 2019-0619 2019-0178

\$14,450.54

9/24/2019 Water Truck

\$14,450.54 \$2,025.00

3/30/2021

\$101.25 open \$0.00 Closed

(Rolling

Closed

\$12,837.40

back into

Replacement Moncrief 2018-0792

\$278,872.00 11/13/2018 Planting

Springfield Tree

\$278,872.00

2/19/2020

\$211,216.67

Ordinance)

back into \$211,216.67

Definitions of Terms

2018-0791

\$103,840.00 | 11/13/2018 Mandarin Road

\$103,840.00

2/19/2020

\$74,601.00 Ordinance)

(Rolling

\$74,601.00

back into

Closed Status

(Rolling

Closed

Ordinance

Amount

Date

Project

Amount

Date

Remainder in project

Remainder

Status

Amount

Purchase Order

Appropriated

\mathbf{D}
F
÷.
6
\mathbf{O}
Ъ
Ξ.
⊐.
DD.
Ξ.
=
<u> </u>
œ
-

Since 2017

Remove and Replace

15304 Ordin > risti. vf 03/01/2023 th e is \$3.242.300.90

			Purchase Order			
Appropriated		Project	Amount	Date	Remainder	Status
Amount	Date	Project	Amount	Date	Remainder in project	Status
\$300,000.00	Nov-18					
\$2,000,000.00	Nov-19					
\$2,000,000.00	Apr-21					
\$4,000,000.00	Dec-22					
		Wells Fargo	\$15,118.80	2/26/2020	\$15,118.80	Open
)
				-1 -01 -0-0		00000
		Remove and Replace				
		(Removals)	\$868,391.34	2/26/2020	\$46,811.52	open
		Remove and Replace	\$1,200,000.00	11/18/2020	\$42,756.06	Open
		Remove and Replace				
		(Removals)	\$945,000.00	3/31/2022	\$515,031.86	open
		8th Street	\$37,078.00	7/8/2022	\$7,415.60 Open	Open
		Atlantic Blvd	\$26,483.50	8/31/2022	\$5,256.00	Open
		Round 13	\$14,300.00	1/17/2023	\$2,856.00	Open
		Round 14	\$89,805.20	1/25/2023	\$89,805.20	Open
\$8,300,000.00	Total	Total	\$3,654,356.01	Total	\$725,351.04	
				Available for		
				Remove and		
				Allocation	\$4,233,738.20	

Definitions of Terms

Remove and Replace

15304 Ordinance Funds Available for Appropriation: As of 03/01/2023 there is \$3,242,300.90

			Purchase Order			
Appropriated		Project	Amount	Date	Remainder	Status
Amount	Date	Project	Amount	Date	Remainder in project	Status

Available for Appropriation- Requires City Council Approval

Allocated- Already been approved by City Council/Tree Commission and MBRC approved funds

Obligation- Funds have been assigned to a project and a purchase order has been issued

Green fill indicates amount available in pool of money

Orange Fill indicated total money for column

Since 2017

630-City

15304 Ordinance Funds Available for Appropriation: As of 03/01/2023 there is \$3,242,300.90

Appropriated		Project	Purchase Order Amount	Date	Remainder	Status
Amount	Date	Project	Amount	Date	Remainder in project	Status
\$200,000.00	Nov-18					
\$1,600,000.00	Aug-19					
\$2,000,000.00	Nov-21					
\$2,000,000.00	Dec-22					
		630-City District 6	\$59,764.80	4/6/2020	\$47,811.84 open	open
		630-City	\$716,446.40	8/31/2020	\$112,328.32 Open	Open
		Current Open PO	\$1,500,000.00	1/13/2021	\$325,464.40 Open	Open
		630-City Round 16	\$91,345.02	1/5/2023	\$91,345.02 Open	Open
\$5,800,000.00 Total	Total	Total	\$4,006,208.22	Total	\$576,949.58	
				Available for 630-Citv		
				Allocation	\$2,448,234.66	

Definitions of Terms

Obligation- Funds have been assigned to a project and a purchase order has been issued Allocated- Already been approved by City Council/Tree Commission and MBRC approved funds Available for Appropriation- Requires City Council Approval Green fill indicates amount available in pool of money

Orange Fill indicated total money for column

Þ
-
~
e a
0
-
~
_
-
~
Ð
~
-
ω

Since 2017

Level 2 15304 Ordinance Funds Available for Appropriation: As of 03/01/2023 there is \$3,242,300.90

		Pu			Purchase Order			
Appropriated	ed		Allocation		Amount		Remainder	Status
Amount	ite	Project	Amount	Date	Amount	Date	Remainder in project	Status
\$1,000,000.00	Feb-19							
\$2,000,000.00	Jan-20							
\$2,000,000.00	Jan-21							
\$2,000,000.00	Aug-21							
\$8,000,000.00	Jun-22							
3		John Gorrie Dog						
		Park	\$23,166.00	7/22/2020	\$23,166.00	8/27/2020	\$12,402.50 Open	Open
		Harlow Blvd	\$102,804.00	9/16/2020	\$102,804.00	11/17/2020	\$5,140.20 Open	Open
		Atlantic Beach	\$194,532.00	9/16/2020	\$194,532.00	11/17/2020	\$9,726.60	Open
		Lake Mandarin HOA	\$190,168.00	11/18/2020	\$190,168.00	1/13/2021	\$34,440.20	Open
		Tom Marshall Park	\$69,336.00	11/18/2020	\$69,336.00	1/13/2021	\$3,466.80 Open	Open
		Boat Ramps	\$111,132.00	11/18/2020	\$111,132.00	1/13/2021	\$11,113.20 Open	Open
		Greenland Park	\$95,580.00	7/22/2020	\$95,580.00	1/11/2021	\$4,779.00 Open	Open
		Reddie Point Park	\$53,055.00	3/17/2021	\$53,055.00	4/21/2021	\$2,652.75	Open
		Emerald Trail Model Mile	\$441,939.85	2/25/2021	N/A	N/A	N/A	On Hold
		Kernan Blvd	\$276,722.50	5/19/2021	\$276,722.50	6/23/2021	\$27,672.24 Open	Open
		Amelia View	\$145,395.00	5/19/2021	\$145,395.00	6/23/2021	\$14,539.50	Open
		Twin Lakes Academy	\$122,553.00	5/19/2021	\$122,553.00	6/23/2021	\$18,382.95	Open
		Park Street Rd Diet	\$399,526.00	6/16/2021	\$399,526.00	8/24/2021	\$399,526.00 On Hold	On Hold
		Whitehouse Park	\$54,594.00	6/16/2021	\$54,594.00	8/24/2021	\$8,189.10 Open	Open
		Baker Point Park	\$17,091.00	6/16/2021	\$17,091.00		\$2,563.65	Open
		Gold Star	\$466,296.00	9/22/2021	\$450,921.00		\$66,253.85	Open
		Fort Caroline Rd	\$165,793.50	7/21/2021	\$157,369.50	1/11/2022	\$23,605.42	Open

\$15,000,000.00					-																		Amount	Appropriated		15304 Ordinance
lotai																							Date	ed		EFunds Availabl
Iotal	Nernan BLVD N	Pond	Fort Caroline Rd	GoldStar Phase 2 Prosser	GoldStar Phase 2	Airport Center Drive East	College Street Parking Medians	Collins Road	Wolfson High School	Saint Johns Bluff Rd	Hanna Park	Deerwood Park Blvd	District 5 Parks	District 7 Parks	Fishweir Park	Northbank Riverwalk	Jarboe Park	Retention Pond	Columbia Parkway	Jax Beach Level 2	Level 2	Norfolk and Soutel	Project			e for Appropriation: A
\$11,038,991.77	00.650,1655	\$61,479.00		\$121,345.16	\$2,300,000.00	\$153,643.00	\$13,019.00	\$338,265.00	\$102,336.00	\$388,238.50	\$264,584.80	\$86,319.00	\$457,600.00	\$106,000.00	\$40,014.00	\$138,801.00	\$145,918.00	\$51,840.00		\$277,789.50	\$90,106.00		Amount	Allocation		15304 Ordinance Funds Available for Appropriation: As of 03/01/2023 there is \$3,242,300.90
Iotal	7707/CT/7	2/15/2022		12/21/2022	12/21/2022	11/16/2022	11/16/2022	9/21/2022	9/21/2022	7/20/2020	6/13/2022	5/18/2022	4/20/2022	3/23/2022	3/23/2022	12/15/2021	12/15/2021	12/15/2021		9/22/2021	7/21/2021		Date			e is \$3,242,300
20,420,544.88	N/A	N/A		\$121,345.16	N/A	\$153,643.00	\$13,019.00	\$338,265.00	N/A	\$388,238.50	\$264,584.80	\$86,319.00	N/A	N/A	\$40,014.00	\$116,125.00	\$145,918.00	\$51,840.00		\$277,789.50	\$90,106.00		Amount	Amount	Purchase Order	0.90
TOTAL	N/A	N/A		7/11/2022	N/A	12/29/2022	12/21/2022	11/23/2022	N/A	8/29/2022	8/15/2022	6/30/2022	N/A	N/A	6/23/2022	5/17/2022	1/24/2022	1/21/2022		1/12/2022	1/12/2022		Date			
\$1,U14,184.89	N/A	N/A		\$17,974.63	N/A	\$30,728.60	\$2,603.80	\$67,653.00 Open	N/A	\$77,647.70	\$53,716.96	\$17,263.80 Open	N/A	N/A	\$8,002.80	\$23,225.00	\$21,887.70	\$10,098.00 Open		\$41,668.42	\$13,515.90 Open		Remainder in project	Remainder		
	N/A	N/A		Open	N/A	Open	Open	Open	N/A	Open	Open	Open	N/A	N/A	Open	Open	Open	Open		Open	Open		Status	Status		

Level 2 15304 Ordina

Level 2

15304 Ordinance Funds Available for Appropriation: As of 03/01/2023 there is \$3,242,300.90

	\$8,816,952.57	Allocation						
		Level 2						
		Available for						
Status	Remainder in project	Date	Amount	Date	Amount	Project	Date	Amount
Status	Remainder		Amount		Allocation		ited	Appropriated
			Purchase Order					

Definitions of Terms

Available for Appropriation- Requires City Council Approval Allocated- Already been approved by City Council/Tree Commission and MBRC approved funds Encumbered- Funds have been assigned to a project and a purchase order has been issued

Green fill indicates amount available in pool of money

Orange Fill indicated total money for column

Since 2017

Level 3

15304 Ordinance Funds Available for Appropriation: As of 03/01/2023 there is \$3,242,300.90

	\$1,563,140.12	Level 3 Allocation						
	\$151,952.50	Total Available for	\$450,749.35 Total Availa	Total	\$450,789.35 Total	Total		\$2,000,000.00 Total
Open	\$108,107.80 Open	10/27/2021	\$209,190.35	3/4/2021	\$209,190.35	Jax Zoo		
Open	\$43,844.70 Open	12/29/2020	\$241,559.00	11/18/2020	\$241,599.00 11/18/2020	Equestrian Center		
							Dec-22	\$1,000,000.00
							May-20	\$1,000,000.00
Status	Remainder in project	Date	Amount	Date	Amount	Project	Date	Amount
Status	Remainder		Amount		Allocation		ed	Appropriated
			Order					
			Purchase					

Definitions of Terms

Available for Appropriation- Requires City Council Approval

Allocated- Already been approved by City Council/Tree Commission and MBRC approved funds

Obligation- Funds have been assigned to a project and a purchase order has been issued

Green fill indicates amount available in pool of money Orange Fill indicated total money for column

Since 2017

Charter Fund

15305 Charter Funds Available for Appropriation: As of 03/01/2023 there is \$7,998,626.15

	\$45,597.57	Total	\$133,317.49 Total	Total		\$133,317.49	Total
Closed and rolling money back into Charter	Closed and rolli money back int \$45,597.57 Charter	12/1/2018	\$62,205.00	11/13/2018 Mandarin Road	11/13/20	\$62,205.00	2018-0791
Status	Remainder in project	Date	Amount	Project	Date	Amount	Ordinance
Status	Remainder		Original Purchase Order Amount			Appropriated	

Definitions of Terms

Available for Appropriation- Requires City Council Approval

Allocated- Already been approved by City Council/Tree Commission and MBRC approved funds

Obligation- Funds have been assigned to a project and a purchase order has been issued Orange Fill indicated total money for column

BJP

Better Jacksonville Plan- Tree Mitigation Dollars available for Appropriation: As of 03/01/2023 there is 1,717,826.00

Status	Remainder in project	Date	Amount	Proiect Amount	Date	Amount Date
Status	Remainder		Amount		riated	Appropriated
			Purchase Order			

Definitions of Terms

Obligation- Funds have been assigned to a project and a purchase order has been issued Allocated - Already been approved by City Council/Tree Commission and MBRC approved funds Available for Appropriation- Requires City Council Approval

Proposed Financial Report

			_	
AVAN		OR APPROPRIATION	(a)	0
15304 (15F)	Ordin		\$	3,242,300.90
• •	Chart		\$	
15305 (15N)			\$	
008449	Tree	Vitigation Project		12,958,753.05
			2	12,990,799.09
			_	
FY23 Revenues:		15304 (15F)		<u>15305 (15N)</u>
October	\$	449,607.00	\$	65,200.00
November	\$	84,657.56	\$	40,326.00
December	\$	197,787.09	\$	52,769.80
January	\$	696,190.66	\$	75,280.63
February	\$	371,610.00	\$	53,500.00
	·			
FY23 Expenses:		<u>15304 (15F)</u>		<u>15305 (15N)</u>
October	\$	152,114.90	\$	
November	\$	466,468.35	\$	-
December	\$	344,960.64	\$	-
January	\$	491,890.84	\$	-
February	\$	308,597.40	\$	-
-				
		15304 (15F)		<u>15305 (15N)</u>
Funds Available (b)	\$	19,805,066.31	\$	45,597.57
Obligations (c)	\$	2,151,954.75	\$	-

The BIG 4

Title	Obligations	Funds Available
Level 2 Tree Planting Program (d)	\$ 1,035,169.61	\$ 8,816,682.57
Level 3 Tree Planting Program (d)	\$ 151,952.50	\$ 1,561,289.50
Remove/Replace (e)	\$ 265,649.99	\$ 4,213,826.06
630-CITY Tree Planting Program (e)	\$ 718,193.74	\$ 2,422,839.42

(a) jaxtreem:tigation.coj.net
(b) total appropriated, but unobligated, funds
(c) purchase order(s) have been issued for these funds
(d) Tree Commission may make recommendations for these appropriations
(e) Public Works utilizes these appropriations

Prepared 3/2/23 LD

The City of Jacksonville has two separate laws that provide protection for certain trees and require mitigation for damage or removal of certain trees caused by the process of land development. Mitigation is required either through planting or replanting of a calculated amount of mitigation trees or through making a specified payment into the Tree Protection and Related Expenses Trust Fund codified by Sec. 111.760, Ordinance Code. These laws are Article 25 of the Charter of the City of Jacksonville and Chapter 656, Part 12, Subparts A & B of the Ordinance Code. Each provision has specific criteria for what is characterized as a "protected tree" and thus would require replacing through the development process of a site, or if a replacement is not made, how the "mitigation fee" is calculated for removal of trees without replacement. The mitigation fee that is paid by developers who are unable to replace the trees destroyed during construction, as required by both provisions, is placed in the Tree Protection and Related Expenses Trust Fund. Moreover, funds received from application of the Charter are held in Fund 15305 and funds received from application of the Ordinance Code are held in the Fund 15304.

Implementation Committees

Implement Strategy #1

- Work with Public Works Staff to identify the impediments to filling the current Urban Forest Manager position.
- Work to resolve/ remove the impediments and increase the reach of the job posting.
- Fill the vacant position.

Implement Strategy #1 and #8

- Develop a set of talking points about the Tree Commission, the Urban Forest and opportunities to strengthen the work of the Commission.
- Schedule meetings with Councilmembers in first quarter 2023.
- Build a network of potential and existing urban forest supporters.
 - o Maintain and expand relationships with known stakeholders
 - o Identify potential stakeholders

Implement Strategy #2

- Establish benchmarks to be applied to monitor changes in the tree canopy over time.
- Develop or collect available baseline data for each measure and develop a plan to update/maintain the data regularly.
- Formally request data from the Planning Department regarding the loss of mitigated trees by location (permit data) and maintain quarterly updates.

Implement Strategy #3

- Draft the scope for the development of an Urban Forest Master Plan for the City.
- Identify the cost to prepare the identified scope.
- Identify project management strategies/ staffing requirements.
- Coordinate with Committee to Implement Strategies #1 and #8.
- Prepare a request for funding from Council as a 2023 budget amendment.

Implement Strategy #5

- Identify Commission priorities for planting based on available data or additional data collected to support chosen priority.
- Identify a Commission –driven Planting Project by second quarter 2023.
- Implement the selected project by fourth quarter 2023.

Implement Strategy #9

- Perform a review of current ordinances and polices and their application to identify consistency with the goals and strategies of the Tree Commission.
- Recommend changes to existing ordinances and policies and implementation practices to better achieve the goals and strategies of the Tree Commission.

Jacksonville Tree Commission

Wednesday April 19, 2023 – 9:30 AM Ed Ball Building, 10th Floor, Conference Room 5 and Zoom

Commissioners: Chris Flagg, Chair Advisors: Curtis Hart, Vice Chair Ron Salem Steve Long Susan Fraser Rhodes Robinson Staff:

Susan Grandin Justin Gearhart Jose Regueiro

Staff: Cindy Chism

AGENDA

Order of Agenda is Subject to Change

- 1. Call to Order Chair
- 2. Roll Call and Verification of Quorum Cindy Chism
- 3. Submittal of Speaker's Cards Chair
 - a) A raised hand icon as well as waving at the screen will be acknowledged by Chair or Ms. Chism.
 - **b)** For those attending in person, paper speakers' cards will be available.

4. Action Items:

- a) Approval of Minutes from February 15, 2023 meeting Chair
- b) Approval of Urban Forestry Master Plan Meeting Minutes from March 16, 2023 Chair
- c) Proposed Level 2 Project(s)
 - i. Price Park HOA Tree Planting Project (Attachment A)– Justin Gearhart
 - 1. Presentation
 - 2. Public Comment
 - 3. Vote
 - ii. Amelia View Phase 2 Tree Planting Project (Attachment B) Justin Gearhart
 - 1. Presentation
 - 2. Public Comment
 - 3. Vote

- iii. Northwest Parks Tree Planting Project (Attachment C) Kathleen McGovern
 - 1. Presentation
 - 2. Public Comment
 - 3. Vote

5. Old Business

- a) Strategic Planning Subcommittees (Attachment G)
 - i. Urban Forestry Master Plan (Strategy #3) Susan Fraser
 - ii. Commission's Planting Priorities (Strategy #5) -
 - iii. Landscape Ordinance Review (Strategy #9) Susan Grandin/Curtis Hart
- **b)** Commission's Palm Tree Ordinance Revision Susan Grandin

6. New Business

- a) CM Becton Legislation Cherry Pollock, Assistant General Counsel
- 7. | Reports:
 - a) Financial Report for Ordinance Tree Fund (15304), Charter Tree Fund (15305) and BJP (Attachment D) Jose Regueiro
 - b) Fund Status of 630-CITY, Remove & Replace and Level 2 Programs (Attachment E) Justin Gearhart
 - c) Status of Level 2 Tree Projects (Attachment F) Justin Gearhart
 - d) Parks Department Project Update Kathleen McGovern/Jill Enz

8. Public Comment:

9. Adjournment – the next meeting is scheduled for Wednesday, May 17th as a Hybrid/Zoom meeting in Ed Ball Building, 10th Floor, Public Works Office, conference room 5.

Jacksonville Tree Commission Wednesday April 19, 2023 – 9:30 AM Approved May 17, 2023 Via Zoom Platform & In Person

Commissioners	Chris Flagg, Chair	Staff:	Cindy Chism
Present:	Curtis Hart, Vice Chair		
	Susan Fraser	Public:	Scott Sauder, JEA
	Steve Long		Tracey Arpen, Scenic Jax
	Ron Salem		Mike Zaffaroni, Liberty Landscape
			Paul Davis, COJ
			John November, Public Trust
Advisors:	Susan Grandin, OGC		Jill Enz, COJ
	Justin Gearhart, City Arborist		Ellyn Cavin, COJ
	Jose Regueiro, Accounting		Jameka Smith, COJ
			Kathleen McGovern, COJ
			Lisa Grubba, Greenscape
			Nancy Powell, Scenic Jax
			Jennifer Grable, COJ
			Dave McDaniel, COJ
			Nikki Evans, COJ
			Joe Johnson, COJ
			Aaron Hallett, COJ
			Sasha Pulovich, Greenway
			J.D. Nixon, Greenway

- 1. Call to Order Chair
- 2. Roll Call and Verification of Quorum Cindy Chism
- 3. Submittal of Speaker's Cards Chair
 - a) A raised hand icon as well as waving at the screen will be acknowledged by Chair or Ms. Chism.
 - b) For those attending in person, paper speakers' cards are available.

4. Action Items:

- a) Approval of Minutes from February 15, 2023 Meeting Chair
 - i. Motion made by Mr. Hart, seconded by Mr. Long to approve the minutes, none opposed, motion passed.
- b) Approval of Urban Forestry Master Plan Meeting Minutes from March 16, 2023 meeting Chair
 - i. Motion made by Ms. Fraser, seconded by Mr. Hart to approve the minutes, none opposed, motion passed.
- c) Proposed Level 2 Project(s)
 - i. Price Park HOA Tree Planting Project (Attachment A) Justin Gearhart

- 1. Presentation This is in District 6 and is a smaller project. It was initially submitted as 630-CITY requests but was changed to level 2 because of the various locations of the requests.
- 2. Public Comment Mr. Long pointed out this neighborhood is 2-3 years old; trees should have been included in the original design when it was built. It's a shame we are planting trees in a brand-new neighborhood. Mr. Gearhart agreed; the HOA board was surprised as well. Mr. Hart pointed out that the City should have said, when the plans were presented, where trees should be planted. Ms. Fraser wondered if the Ordinance allowed for the Tree Mitigation money to provide trees at the time the developer is planting them? Mr. Arpen asked if the spacing between the trees could be added. Mr. Gearhart agreed it would be added to the description.
- 3. Vote Mr. Hart made a motion to approve the project, seconded by Ms. Fraser, none opposed, motion carried.
- ii. Amelia View Phase 2 Tree Planting Project (Attachment B) Justin Gearhart
 - 1. Presentation There was a previous project which was quite successful. The HOA requested additional trees.
 - 2. Public Comment –
 - 3. Vote Mr. Hart made a motion to approve the project, seconded by Mr. Long, none opposed, motion carried.
- iii. Northwest Parks Tree Planting Project (Attachment C) Kathleen McGovern
 - Presentation This project is 15 parks on the northwest side of town. These projects were requested from various entities, residential requests, Duval Soil & Water Conservation, Council Member Requests, Northshore Association and multiple requests from the Parks Department Director.
 - i. Most of the requests involved providing more shade but we also had an issue we were trying to address to define the perimeters of the parks to deter people from driving into them. We used larger trees to give a substantial border to illustrate this is for pedestrians, not vehicles.
 - Ms. Fraser pointed out that when Gold Star Highway project was done, the Commission took the position that 3" trees would be the standard. Most of the trees on this project are 4". We need to be consistent in what the policy is; is it our position as the Tree Commission that the standard is 3" and then next year it's a 4" and that's an investment we want to make and if there is an outstanding reason for a larger tree we'll consider it. Mr. Hart added we have always set the 3" parameters but Ms. McGovern has given the reason for the 4" trees to block noise, etc. Ms. Fraser pointed out that many of those trees are not perimeter trees.
 - iii. Ms. McGovern replied that recently we have done projects in Hannah Park and Northbank Riverwalk and used 4" trees. In my experience, the survivability of the tree is based more on the quality of the tree planted, whether it's been hardened off and the care it receives after planting. The contracts require these things as well as the tree be Florida Fancy. Ms. Fraser responded that it's not the survivability of the tree which is in question, a warranty on a 4"

tree is more than the warranty on a 3" tree, if a 3" tree is planted it will also survive given all the care it is given and the cost of a 3" tree is less than in a year we get the growth. It's more about the investment, the 3" is our position, outside some extraordinary explanation, perimeter explanation that larger is not an investment we need to make. Ms. McGovern suggested not limiting the tree selection, leave it to the Arborist who is designing the project.

- iv. Mr. Long agreed we should get as much bang for our buck as we can, so as many trees as we can get planted. When it makes sense in the Arborists' opinion, we should rely on their expertise for the size of the tree. Yes they provide shade but they are also helping change the areas where these trees will make a huge difference. We want to get as much for our money as we can but when you give us a good explanation of why we should use that larger tree, we should rely on the expertise.
- Public Comment Mr. Zaffaroni added it would be a mistake to have a blanket number for new tree caliper. There are tree species which have a large difference between the sizes, in addition availability can be an issue. While it's a good idea to have a standard or preference, the site, the overall cost and what the goal is are all criteria to be considered.
- 3. Vote Mr. Hart made a motion to approve the project, seconded by Mr. Long, none opposed, motion carried.

5. Old Business

- a) Strategic Planning Subcommittees (Attachment G) Commissioners please select a subcommittee to be chair of and make your selection known to Ms. Chism
 - i. Urban Forestry Master Plan (Strategy #3) Susan Fraser
 - There was a very robust discussion at the first meeting. Some ideas and a consensus was discussed to determine what the Urban Forestry Master Plan would do for the City should we get it funded and implemented. The next meeting is Thursday, April 20th. This committee will determine a scope of work for an Urban Forestry Master Plan, both what's typical in the industry and does Jacksonville need all those components, or other components.
 - ii. Commission's Planting Priorities (Strategy #5) This subcommittee has not been selected.
 - iii. Landscape Ordinance Review (Strategy #9) Susan Grandin/Curtis Hart
 - 1. A meeting will be scheduled between Ms. Grandin and Mr. Hart to review how far along the revisions have come.
- b) Commission's Palm Tree Ordinance Revision Susan Grandin
 - i. Ms. Grandin will continue the revisions.

6. New Business

- a) CM Becton Legislation Susan Grandin
 - i. When the landscape ordinance was written, there was a set way to handle violations with no reductions possible. When someone removes a tree and honestly didn't know a permit was required, or the mitigation amount for the trees removed is more than the property is worth, there is no avenue for the City to work with the person to reduce the fine without the threat of a lawsuit.

- ii. What the legislation is proposing is to create that process. Ms. Cavin, Chief of Development Service, has designed a matrix to determine if a reduction in fine is warranted. There are subjective criteria and objective criteria. If the person being fined is unhappy with the amount of the reduction, if any, they can appeal the decision to the Tree Commission.
- iii. CM Salem voiced his concern about possible abuse by claiming ignorance.
- iv. Ms. Cavin went over the matrix which is meant to be reasonable guidelines to reduce a fine in the case where the fine is more than the property is worth. There are some safeguards to keep what CM Salem is afraid of from happening. The fine reduction cannot be 100%, the maximum is 90%.
- v. Ms. Fraser asked about #3 on the matrix, the amounts of numbers are unrealistic. Ms. Cavin said the numbers could be revised.
- vi. Ms. Grandin suggested weighting the matrix, e.g., the person must pass the first gauntlet before they can move on to the rest.
- vii. Mr. Long pointed out the Tree Commission would only change the ruling if something was "clearly erroneous."
- viii. Mr. Arpen asked what happens if the property owner or contractor will not pay? Ms. Cavin said they have property lockdowns and cannot pull any permits. Ms. Grandin suggested taking them to court. Mr. Arpen pointed out that property lockdowns and not pulling any permits is not a deterrent.
- ix. Mr. Hart made a motion for the Tree Commission to be the quasi-legal body to hear appeals seconded by Mr. Long, none opposed, motion passed.

Reports:

- b) Fund balance and encumbrance report for 15(F) (Ordinance Tree Fund), 15(N) (Charter Tree Fund) and BJP (Attachment D) Jose Regueiro
 - i. Ms. Fraser pointed out in same tab, there is a spreadsheet which Lee Dupree provided in a separate meeting. Does this provide the information we want and is it a form we would like to continue to receive.
 - ii. Mr. Hart suggested it be labeled. Ms. Fraser suggested Mr. Regueiro runs his report and sends it to Mr. Dupree to complete his spreadsheet. Ms. Powell suggested another meeting with Mr. Dupree and Mr. Regueiro. Ms. Fraser suggested everyone review the financial reports and be prepared to give an opinion at the next meeting. Mr. Hart suggested keeping all the reports.
- c) Fund Status of 630-CITY, Remove & Replace and Level 2 Programs (Attachment E) Justin Gearhart
 - i. Ms. Grandin asked what the N/A designation was on the spreadsheet. Mr. Gearhart replied, that indicates further documentation is necessary, either purchase orders have not yet been generated or in the case of Wolfson High School and contract is still required.
 - ii. Mr. Regueiro suggested Mr. Gearhart wait 1 week after the first to "pull the numbers."
- d) Status of Pending Level 2 Tree Projects (Attachment F) Justin Gearhart
- e) Parks Department Project Update Kathleen McGovern/Jill Enz

- i. Ms. Enz reported the Special Committee on Parks has set aside approximately \$20M to add more shade to playgrounds. There will probably be more tree planting projects coming before the Commission.
- ii. The new 1-year warranty contract has been awarded. We are awaiting purchase orders to be issued to start District 5 and District 7 tree planting projects.

7. Public Comment

- a) Ms. Chism will email the spreadsheet with the Commissioner's term dates.
- b) Mr. November said he had spoken with Larry Figart about joining the Tree Commission. Mr. Figart declined becoming a Commissioner but did say he would like to help in other ways.
- **8.** Adjournment the next Tree Commission meeting is scheduled for Wednesday, May 17, 2023, at 9:30am and will be a Hybrid/Zoom meeting in Ed Ball Building, 10th Floor, Public Works Office, conference room 5.

Implementation Committees

Implement Strategy #1

- Work with Public Works Staff to identify the impediments to filling the current Urban Forest Manager position.
- Work to resolve/ remove the impediments and increase the reach of the job posting.
- Fill the vacant position.

Implement Strategy #1 and #8

- Develop a set of talking points about the Tree Commission, the Urban Forest and opportunities to strengthen the work of the Commission.
- Schedule meetings with Councilmembers in first quarter 2023.
- Build a network of potential and existing urban forest supporters.
 - o Maintain and expand relationships with known stakeholders
 - o Identify potential stakeholders

Implement Strategy #2

- Establish benchmarks to be applied to monitor changes in the tree canopy over time.
- Develop or collect available baseline data for each measure and develop a plan to update/maintain the data regularly.
- Formally request data from the Planning Department regarding the loss of mitigated trees by location (permit data) and maintain quarterly updates.

Implement Strategy #3

- Draft the scope for the development of an Urban Forest Master Plan for the City.
- Identify the cost to prepare the identified scope.
- Identify project management strategies/ staffing requirements.
- Coordinate with Committee to Implement Strategies #1 and #8.
- Prepare a request for funding from Council as a 2023 budget amendment.

Implement Strategy #5

- Identify Commission priorities for planting based on available data or additional data collected to support chosen priority.
- Identify a Commission –driven Planting Project by second quarter 2023.
- Implement the selected project by fourth quarter 2023.

Implement Strategy #9

- Perform a review of current ordinances and polices and their application to identify consistency with the goals and strategies of the Tree Commission.
- Recommend changes to existing ordinances and policies and implementation practices to better achieve the goals and strategies of the Tree Commission.

Project Scope	Tree Commission Approval Date	Status	Allocated Amount	Obligated	Contract/Warranty
Trees in right of ways around and within Willowbranch Park - 51 Trees	Jun-20	Phase 1 Complete	\$93,742.00		Liberty 2/yr
Trees within 4 HOA's residential Right of Ways and Parks - 94 trees	Nov-20	Installation Complete	\$190,168.00		Liberty 2/yr
Trees within ballpark and right of ways - 39 trees	Nov-20	Installation Complete	\$69,336.00		Liberty 2/yr
Trees within 7 boat ramps and parks - 62 trees	Nov-20	Installation Complete	\$111,132.00		Liberty 2/yr
Trees within park - field restoration - 27 trees	Mar-21	Installation Complete	\$53,055.00		Liberty 2/yr
Trees within school grounds and ROW - 66 trees	May-21	Installation Complete	\$122,553.00		Liberty 2/yr
Trees within medians and Row of Kernan Bivd 132 trees	May-21	Installation Complete	\$276,722.50		Liberty 2/yr
Trees within medians and ROW in Amelia View community - 73 trees	May-21	installation Complete	\$145,395.00		Liberty 2/yr
Trees within play area and recreational fields 29 trees	Jun-21	Installation Complete	\$54,594.00		Liberty 2/yr
Trees within park undergoing improvements - 8 trees	Jun-21	installation Complete	\$17,091.00		Liberty 2/yr
Fort Caroline Rd. Tree Planting Trees within right of way along Fort Caroline Rd. 66 trees	Jul-21	Installation Complete	\$157,369.50		Liberty 2/yr
Trees within medians and right of way along Norfolk Blvd. 36 trees	Jul-21	Installation Complete	\$90,106.00		Liberty 2/yr
Trees within parks and right of way. 150 trees	Sep-21	Installation Complete	\$277,789.50		Liberty 2/yr
Trees within retention pond and right of way. 200 trees	Sep-21	Installation Complete	\$450,921.00		Liberty 2/yr
_ <u>_</u>	parks and right of way. 150 trees retention pond and right of way. 200 trees	trees way. 200 trees	trees Sep-21 Sep-21 May. 200 trees Sep-21	trees Sep-21 Installation Complete way. 200 trees Sep-21 Installation Complete	trees Sep-21 Installation Complete way. 200 trees Sep-21 Installation Complete

ACTIVE CITY OF JACKSONVILLE LEVEL 2 TREE PLANTING PROJECTS
0
Ž
E
Z
4
a
TREE
2
1
Σ
۳.
щ
Ξ.
5
Z
0
S
0
≤
E.
O
>
E
i iiiiiiiiiiiiiiiiiiiiiiiiiiiiiiiiiiii
5
Ë.
U
A

ATTACHMENT F

Visit https://pg-cloud.com/JacksonvilleFL/ for City of Jacksonville Tree Project Maps

Northbank	Requesting Entity	Project Scope	Tree Commission Approval Date	Status	Allocated Amount	Obligated	Contract/Warranty
	Northbank Riverwalk	Trees along trail and riverside of Northbank Riverwalk/Geffen Park area. 68 trees	Dec-21	Installation Complete	\$116,125.00		Liberty 2/yr
Jarboe Park		Trees along play areas and trails of Jarboe Park. 76 trees	Dec-21	Installation Complete	\$145,918.00		Liberty 2/yr
Columbia F Pond	Columbia Pkwy Retention Pond	Trees along play areas and trails of Jarboe Park. 29 trees	Dec-21	Installation Complete	\$51,840.00		Liberty 2/yr
Fishweir Park		Trees along nature trail. 21 trees	Mar-22	Installation Complete	\$40,014.00		Liberty 2/yr
District 7 Parks		55 trees.	Mar-22	in procurement	\$106,000.00		1-yr
District 5 Parks		195 Trees	Mar-22	in procurement	\$452,600.00		1-yr
Deerwood		Trees along median. 43 trees	May-22	Installation complete	\$86,319.00		Liberty 2/yr
Hanna Park		106 trees	Jun-22	Installation Complete	\$264,584.80		Liberty 2/yr
Saint John:	Saint Johns Bluff Road	Trees along Median. 189 trees	Jul-22	Installation Complete	\$388,238.50		Liberty 2/yr
Wolfon High School		Trees in school grounds. 56 trees	Sep-22	awaiting legal form	\$102,336.00		Liberty 2/yr
Collins Road		Trees along median. 183 trees	Sep-22	Installation Complete	\$338,265.00	Sector 1	Liberty 2/yr
Airport Ce	Airport Center Orive E	Trees along median. 76 trees	Nov-22	Installation Complete	\$153,643.00		Liberty 2/yr
College Str	College Street Parking Islands	Trees in Parking Islands, 4 trees.	Nov-22	Installation Complete	\$13,019.00		Liberty 2/yr
Gold Star Family I Highway Phase 2	Memorial	Trees within retention ponds and right of way. 1218 trees	Dec-22	bidding process	\$2,300,000.00		To Bid 2/yr
Fort Caroli	Fort Caroline Road Pond	Trees within retention pond. 34 trees	Feb-23	to MBRC	\$61,479.00		Liberty 2/yr
Kernan Bhd N	N pv	Trees within Right of way and Median	Feb-23	to MBRC	\$591,059.00		Liberty 2/yr
Price Park		Trees within Right of way. 13 trees	N/A	to Tree Commission	\$27,216.00		Liberty 2/yr
Amelia View Phase	2	Trees within Right of Way. 34 trees	N/A	to Tree Commission	\$62,370.00		Liberty 2/yr
Northwest Parks		Trees in parks. 202 trees	N/A	to Tree Commission	\$321,440.00		Parks 1/year bid

Page 2

S	
Mer	

ATTACHMENT F

ACTIVE CITY OF JACKSONVILLE LEVEL 2 TREE PLANTING PROJECTS

Visit https://pg-cloud.com/JacksonvilleFL/ for City of Jacksonville Tree Project Maps

Visit iaxtreemitization.coi.net - Tree Fund City Proiects for links to lezislation and planting details

Requesting Entry 1 John Gorrie Dog Park/Friends 1 of John Gorrie Dog Park/Friends 2 Love Grove/Willowbranch 3 Greenland Park/residents 3 adjacent to park 4 Lake Mandarin HOA Tree 4 Lake Mandarin HOA Tree 5 Tom Marshall Park/Sports 6 Boat Ramps/Waterfront 7 Reddle Point Park/CM and 7 Parks 8 Twin Lakes Academy 8 Twin Lakes Academy 9 Kernan Blvd./CM		Troject scope Trees along Park Right of Way - Buffer - 11 Trees Trees in right of ways around and within Willowbranch Park - 51 Trees Trees within Park - 53 trees Trees within 4 HOA's residential Right of Ways and Parks - 94 trees Trees within ballpark and right of ways - 39 trees	Approval Date Jul:20 Jun-20 Jul:20	Jiatus Installation Complete	Allocated Amount	Obligated	Contract/Warranty
1 John Gorrie Dog Park/i 0f John Gorrie Dog Park/i 2 Love Grove/Willowbra 3 dreenland Park/reside 3 adjacent to park/reside 4 Lake Mandarin HOA Tr 4 Lake Mandarin HOA Tr 5 Tom Marshall Park/Sp 5 Association 6 Boat Ramps/Waterfroi 7 Reddie Point Park/CM 7 Reddie Point Park/CM 8 Twin Lakes Academy 9 Kernan Blvd./CM	And a substantial distance of the substantial distance of	Park Right of Way - Buffer - 11 Trees It of ways around and within Willowbranch Park - 51 Trees I Park - 53 trees In 4 HOA's residential Right of Ways and Parks - 94 trees In ballpark and right of ways - 39 trees	Jul-20 Jun-20 Jul-20	Installation Complete			
2 Love Grove/Willowbra 3 Greenland Park/reside 3 adjacent to park 4 Lake Mandarin HOA Tr 4 Planting/Resident requ 5 Tom Marshall Park/Sp 6 Boat Ramps/Waterfroi 7 Reddie Point Park/CM 7 Parks 8 Twin Lakes Academy 9 Kernan Blvd./CM		it of ways around and within Willowbranch Park - 51 Trees Park - 53 trees 1 4 HOA's residential Right of Ways and Parks - 94 trees n ballpark and right of ways - 39 trees	Juh-20 Jul-20		\$23,166.00		Liberty 2/yr
3 ddjacent to park/reside 4 Lake Mandarin HOA Tr 4 Planting/Resident requ 5 Tom Marshall Park/Spi 6 Boat Ramps/Waterfroi 6 Management 7 Reddie Point Park/CM 7 Parks 8 Es/School 9 Kernan Blvd./CM		i Park - 53 trees 1 4 HOA's residential Right of Ways and Parks - 94 trees 1 ballpark and right of ways - 39 trees	Jul-20	Phase 1 Complete	\$93,742.00		Liberty 2/yr
4 Lake Mandarin HOA Tr 4 Planting/Resident requires 5 Tom Marshall Park/Spo 5 Association 6 Boat Ramps/Waterfron 6 Management 7 Reddie Point Park/CM 8 Twin Lakes Academy 9 Kernan Blvd./CM		v 4 HOA's residential Right of Ways and Parks - 94 trees n ballpark and right of ways - 39 trees		Installation Complete	\$95,580.00		Liberty 2/yr
5 Tom Marshall Park/Spi 6 Association 6 Boat Ramps/Waterfroi 7 Ranagement 7 Parks 8 Twin Lakes Academy 9 Kernan Blvd./CM	2	ı bailpark and right of ways - 39 trees	Nov-20	Installation Complete	\$190,168.00		tiberty 2/yr
6 Boat Ramps/Waterfroi Management 7 Reddie Point Park/CM 8 Twin Lakes Academy 8 ES/School 9 Kernan Blvd./CM			Nov-20	Installation Complete	\$69,336.00	1000 1101	Liberty 2/yr
7 Parks 7 Parks 8 Twin Lakes Academy 9 Kernan Blvd./CM		Trees within 7 boat ramps and parks - 62 trees	Nov-20	Installation Complete	\$111,132.00		Liberty 2/yr
8 Twin Lakes Academy ES/School 9 Kernan Blvd./CM		Trees within park - field restoration - 27 trees	Mar-21	installation Complete	\$53,055.00		Liberty 2/yr
9 Kernan Blvd./CM	Trees within	Trees within school grounds and ROW - 66 trees	May-21	Installation Complete	\$122,553.00		Liberty 2/yr
	Trees within	Trees within medians and Row of Kernan Blvd 132 trees	May-21	Installation Complete	\$276,722.50		Liberty 2/yr
10 Amelia View/residential		Trees within medians and ROW in Amelia View community - 73 trees	May-21	Installation Complete	\$145,395.00		Liberty 2/yr
11 Whitehouse Park/Parks and residential		Trees within play area and recreational fields 29 trees	Jun-21	installation Complete	\$54,594.00		Liberty 2/yr
12 Baker Point Park/Parks and residential		Trees within park undergoing improvements • 8 trees	Jun-21	Installation Complete	\$17,091.00		Liberty 2/yr
13 Fort Caroline Rd. Tree	anting Trees within	Fort Caroline Rd. Tree Planting Trees within right of way along Fort Caroline Rd. 66 trees	Jul-21	Installation Complete	\$157,369.50		Liberty 2/yr
14 Norfolk Soutel Tree Planting		Trees within medians and right of way along Norfolk Blvd. 36 trees	Jul-21	Installation Complete	\$90,106.00		Liberty 2/yr
15 Jax Beach Park and ROW		Trees within parks and right of way. 150 trees	Sep-21	Installation Complete	\$277,789.50		Liberty 2/yr
16 Gold Star Family Memorial Highway		Trees within retention pond and right of way. 200 trees	Sep-21	Installation Complete	\$450,921.00		Liberty 2/yr

2
\checkmark
Y
2
2
\sim

ATTACHMENT F

ACTIVE CITY OF JACKSONVILLE LEVEL 2 TREE PLANTING PROJECTS

Visit https://pg-cloud.com/JacksonvilleFL/ for City of Jacksonville Tree Project Maps

Visit iaxtreemitization.coi.net - Tree Fund City Projects for links to legislation and planting details

	Requesting Entity	Project Scope Tree Commission Status Approval Date Status	Tree Commission Approval Date	Status	Allocated Amount	Obligated	Contract/Warranty
H	17 Northbank Riverwalk	Trees along trail and riverside of Northbank Riverwalk/Geffen Park Jarea. 68 trees	Dec-21	Installation Complete	\$116,125.00		Liberty 2/yr
-	18 Jarboe Park	Trees along play areas and trails of Jarboe Park. 76 trees	Dec-21	Installation Complete	\$145,918.00		Liberty 2/yr
~	19 Columbia Pkwy Retention	Trees along play areas and trails of Jarboe Park. 29 trees	Dec-21	Installation Complete	\$51,840.00		Liberty 2/yr
Ñ	20 Fishweir Park	Trees along nature trail. 21 trees	Mar-22	Installation Complete	\$40,014.00		Liberty 2/yr
2	21 District 7 Parks	55 trees.	Mar-22	in procurement	\$106,000.00		1-yr
2	22 District S Parks	195 Trees	Mar-22	in procurement	\$452,600.00		1-yr
2	23 Deerwood	Trees along median. 43 trees	May-22	Installation complete	\$86,319.00		Liberty 2/yr
Ň	24 Hanna Park	106 trees	Jun-22	Installation Complete	\$264,584.80	1 1 1 1 1 1 1 1 1 1 1 1 1 1 1 1 1 1 1	tiberty 2/yr
2	25 Saint Johns Bluff Road	Trees along Median. 189 trees	Jul-22	Installation Complete	\$388,238.50		Liberty 2/yr
8	26 Wolfon High School	Trees in school grounds. 56 trees	Sep-22	awaiting legal form	\$102,336.00	0	Liberty 2/yr
2	27 Collins Road	Trees along median. 183 trees	Sep-22	Installation Complete	\$338,265.00		Liberty 2/yr
2	28 Airport Center Drive E	Trees along median. 76 trees	Nov-22	Installation Complete	\$153,643.00		Liberty 2/yr
Ň	29 College Street Parking Islands	Trees in Parking Islands, 4 trees.	Nov-22	Installation Complete	\$13,019.00		Liberty 2/yr
m	30 Gold Star Family Memorial Highway Phase 2	Trees within retention ponds and right of way. 1218 trees	Dec-22	bidding process	\$2,300,000.00		To Bid 2/yr
m	31 Fort Caroline Road Pond	Trees within retention pond. 34 trees	Feb-23	to MBRC	\$61,479.00		Liberty 2/yr
m	32 Kernan Blvd N	Trees within Right of way and Median	Feb-23	to MBRC	\$591,059.00		Liberty 2/yr
m	33 Price Park	Trees within Right of way. 13 trees	N/A	to Tree Commission	\$27,216.00		Liberty 2/yr
34	4 Amelia View Phase 2	Trees within Right of Way. 34 trees	N/A	to Tree Commission	\$62,370.00		Liberty 2/yr
35	5 Northwest Parks	Trees in parks, 202 trees	N/A	to Tree Commission	\$321,440.00		Parks 1/year bid
					\$7,851,186.80		

Mared

	AVAILABLE FUK APPKUPKIAI IUN 13		
15304 (15F)	Ordinance	ŝ	3,242,300.90
15305 (15N)	Charter	\$	7,998,626.15
008449	Tree Mitigation Project	\$	1,717,826.00
		S	\$ 12,958,753.05
		5	11

FY23 Revenues:		<u>15304 (15F)</u>	-11	15305 (15N)	
October	Ş	449,607.00	s	65,200.00	
November	Ş	84,657.56	s	40,326.00	
December	Ś	197,787.09	ŝ	52,769.80	
January	Ś	696,190.66	ŝ	75,280.63	
February	Ş	371,610.00	Ś	53,500.00	

FY23 Expenses:		L5304 (15F)	15305 (15N)	
October	Ş	152,114.90	, \$	
November	\$	466,468.35	ۍ ۔	
December	Ş	344,960.64	•	
January	Ş	491,890.84	ۍ ۔	
February	Ś	308,597.40	٠ •	

4	
୍ରା	
8	
~ 2	4
H I	1

Obligations	\$ 1,035,169.61	\$ 151,952.50	\$ 265,649.99	\$ 718,193.74
				-
	-	-		e
Title	Level 2 Tree Planting Program (d)	Level 3 Tree Planting Program (d)	Remove/Replace (e)	630-CITY Tree Planting Program (e)

\$ 1,561,289.50 \$ 4,213,826.06 \$ 2,422,839.42

\$ 8,816,682.57 **Funds Available**

(a) jaxtreem tigation.coj.net	(b) total appropriated, but unobligated, funds	(c) purchase order(s) have been issued for these funds	(d) Tree Commission may make recommendations for these appropriations	(e) Public Works utilizes these appropriations	
ē[(8)	1 (q)	(c) p	1 (P)	(e) L	

Prepared 3/2/23 LD

45,597.57 15305 (15N)

> \$ Ś


19,805,066.31 2,151,954.75

s s

Funds Available (b) Obligations (c)

15304 (15F)

development process of a site, or if a replacement is not made, how the "mitigation fee" is calculated for removal of trees without replacement. The mitigation fee that is paid by developers who are unable to replace the trees destroyed during construction, as required by both provisions, The City of Jacksonville has two separate laws that provide protection for certain trees and require mitigation for damage or removal of certain Ordinance Code. These laws are Article 25 of the Charter of the City of Jacksonville and Chapter 656, Part 12, Subparts A & B of the Ordinance is placed in the Tree Protection and Related Expenses Trust Fund. Moreover, funds received from application of the Charter are held in Fund mitigation trees or through making a specified payment into the Tree Protection and Related Expenses Trust Fund codified by Sec. 111.760, trees caused by the process of land development. Mitigation is required either through planting or replanting of a calculated amount of Code. Each provision has specific criteria for what is characterized as a "protected tree" and thus would require replacing through the 15305 and funds received from application of the Ordinance Code are held in the Fund 15304.



U

ssion	
e Commi	
Tree (
lacksonville	
Ja	

Available Funds Summary (as of April 3, 2023)	March 2023	April 2023
15F Ordinance Funds Available for Council Appropriation (a)	\$3,242,300.90	\$3,817,284.06
Allocated for Remove and Replace to Public Works (b)	\$4,233,738.20	\$3,176,748.06
Allocated for 630-City to Public Works (c)	\$2,448,234.66	\$2,470,651.26
Available for Level 2 Allocation by Tree Commission (d)	\$8,816,952.57	\$8,244,030.97
Available for Level 3 Allocation by Tree Commission (e)	\$1,563,140.12	\$1,561,289.50
Total Allocated to PW for 630-City and Remove & Replace (b) + (c)	\$6,681,972.86	\$5,647,399.32
Total Available for Allocation by Tree Commission (d) + (e)	\$10,380,092.69	\$9,805,320.47
15N Charter Funds Available for Council Appropriation (f)	\$7,998,626.15	\$8,197,909.64
BJP Tree Mitigation Dollars available for Council Appropriation (g)	\$1,717,826.00	\$1,717,826.00
Total Avail for Appropriation by Council (a) + (f) + (g)	\$12,958,753.05	\$13,733,019.70
Total Avail for Allocation by Tree Commission (d) + (e)	\$10,380,092.69	\$9,805,320.47

Encumbered Funds Summary (as of April 2023)

\$1,766,659.69
\$1,166,137.19
Total Funds Encumbered

\$1,627,475.69

\$139,184.00

\$151,952.50

Apr-23

Mar-23

\$1,014,184.69

Encumbered Level 2 Proj Funds

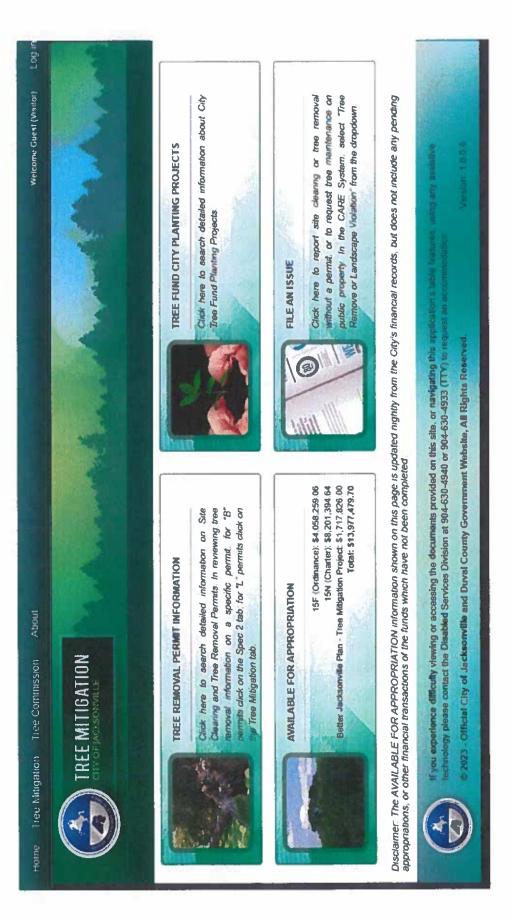
Encumbered Level 3 Proj Funds

\$23,538,340.17

\$23,338,845.74

Total Funds Not Encumbered

As of 4/10/2023



1201

	City of Jacksonville Tree Commission Financials Combined Balance Sheet March 31, 2023	
Cash	34,088,248.81	
Accounts Payable	(50,573.98)	
Fund Balance Beginning Fund Balance YTD Gain\Loss Adjusted Fund Balance	(30,070,515.04) (3,967,159.79) (34,037,674.83)	
Available Balance Calculation Cash	- 34,088,248.81	Bank Funds
Less: AP Funds Available Encumbrances (Open POs) Sub-Total Adjustments	50,573.98 18,240,729.39 3,469,672.81 21,760,976.18	Accounts Payable Appropriated Funds by City Council Appropriated and Allocated
Unappropriated/Unallocated Appropriated/Unallocated *	12,327,272.63	Better Jacksonville Plan **
Total Unailocated Funds	14,045,098.63	

* Better Jacksonville Funds are not in Ordinance or Charter Funds. Therefore, the Tree Commission cannot re-appropriate those funds.

** Better Jacksonville dollars are budgeted to See Activities/Projects Sheet

City of Jacksonville Tree Commission Financials Combined Statement of Activity March 31, 2023

	Actu	als	Budget
	31-Mar	YTD	
Revenues			
Ordinance appropriation			520,768.00
Tree Mitigation Funds - Article 25	288,219.00	551,460.00	
Investment Pool Earnings	127,744.21	268,322.35	
Contributions From Private Sources	356,329.31	1,943,790.00	
Contribution-Loss Deductible	-	12,602.40	
Transfer from fund balance		3,298,969.79	
Total	772,292.52	6,075,144.54	520,768.00
Expenses			
Summarized expenses	283,285.76	2,107,984.75 *	23,818,386.95
Net	489,006.76	3,967,159.79	(23,297,618.95)

* Budget is compomprised of current year budget and prior year carry forward.

City of Jacksonville Tree Commission Ordinance - 15304 - Tree Protection & Related Expenditures Balance Sheet March 31, 2023

Equity in Pooled Cash	25,871,306.78
Accounts Payable	(50,573.98)
Fund Balance	
Beginning Fund Balance	(22,275,797.75)
YTD Gain\Loss	(3,544,935.05)
Adjusted Fund Balance	(25,820,732.80)
Available Balance Calculation	
Cash	25,871,306.78
Less:	
AP	50,573.98
Funds Available(Budget)	18,240,729.39
Encumbrances (Open POs)	3,469,672.81
Sub-Total Adjustments	21,760,976.18
Unappropriated/Unallocated	4,110,330.60

City of Jacksonville Tree Commission Ordinance - 15304 - Tree Protection & Related Expenditures Statement of Activity March 31, 2023

	31-Mar	YTD	Budget
	31,14(0)	110	
Revenues			
Ordinance appropriation			520,768.00
Tree Mitigation Funds - Article 25	180,314.00	190,871.00	
Investment Pool Earnings	98,375.90	206,686.61	
Contributions From Private Sources			
	326,961.00	1,943,790.00	
Contribution-Loss Deductible	2,278.80	12,602.40	
Transfer from fund balance	-	3,298,969.79	
Total Revenue	607,929.70	5,652,919.80	520,768.00
Expenses			
Expenses *	283,285.76	2,107,984.75	23,818,386.95
Net	324,643.94	3,544,935.05	(23,297,618.95)
* Budget is compomprised of			
current year budget and			

prior year carry forward.

City of Jacksonville Tree Commission Charter - 15305- Tree Mitigation & Related Expenditures Balance Sheet March 31, 2023

Equity in Pooled Cash	8,216,942.03
Accounts Payable	0
Fund Balance Begining Fund Balance 10/1/22	(7,794,717.29)
YTD Gain/Loss	(422,224.74)
Adjusted Fund Balance	(8,216,942.03)
Available Balance Calculation Cash Less: AP Funds Available	8,216,942.03
Encumbrances (Open POs)	(*)
Sub-total Unappropriated/Unallocated	8,216,942.03

City of Jacksonville Tree Commission Charter - 15305- Tree Mitigation & Related Expenditures Statement of Activity March 31, 2023

	Actuals		Budget	
	31-Mar	YTD		
Revenues				
Tree Mitigation Funds - Article 25	107,905.00	360,589.00		
Investment Pool Earnings	29,368.31	61,635.74		
	137,273.31	422,224.74		
Expenses				
	20 C	5	-	
Net	137,273.31	422,224.74		

Activity/Project Status as of Mar-23 City of Jacksonville **Tree Commission**

Feb 23 6,593.80

Feb 23

Feb-23

Feb-23

6,593.80

Funds Available

Expenditures

Obligation

Budget

151004-PWOD Tree Mitugation & Related Expenses - Conservation and Resource Manag 151004-PWOD Tree Mitigation & Related Expenses - Conservation and Resource Manag Conservation and Resource Manag Conservation and Resource Manag 151004-PWOD Tree Mitigation & Related Expenses - Conservation and Resource Manag 151004-PWOD Tree Mitigation & Related Expenses - Conservation and Resource Manag 151004-PWOD Tree Mitigation & Related Expenses · Conservation and Resource Manag 151004-PWOD Tree Mitigation & Related Expenses Conservation and Resource Manag 151004 PWOD Tree Mitigation & Related Expenses - Conservation and Resource Manag 151004 PWOD Tree Mitigation & Related Expenses - Conservation and Resource Manag Conservation and Resource Manag Conservation and Resource Manag 151004 PWOD Tree Mitigation & Related Expenses - Conservation and Resource Manag 151004 PWOD Tree Mitigation & Related Expenses - Conservation and Resource Manag **Conservation and Resource Manag** 151004-PWOD Tree Mitigation & Related Expenses Conservation and Resource Manag 151004-PWOD Tree Mitigation & Related Expenses - Conservation and Resource Manag 151004-PWOD Tree Mittigation & Related Expenses 151004-PWOD Tree Mitigation & Related Expenses 151004 PWOD Tree Mittgation & Related Expenses 151004 PWOD Tree Mitigation & Related Expenses 151004-PWOD Tree Mitigation & Related Expenses

151016-PWOD Forrest Street Ash Site Tree Planting - Conservation and Resource Mg

151132-PWOD County Wide Tree Prog Attive Parks - Conservation and Resource Manag

151135 PWOD County-Wide Tree Prog Preservation Parks - Conservation and Resource

154006 PWML Tree Maintenance - Other Physical Environment

154007-PWIML 630-City Tree Planting Prog - Other Physical Environment

154008-PWML Patton Rd And Beach Blvd Tree Planting Conservation and Resource M

154009-PWML Zoo Landscaping Asian Exhibit - Conservation and Resource Management

191015-JXSF Conservation and Resource Management

00000378 County Wide Tree Prog Remove - Replace 00000604-Intersec, Bridge, Misc 09-10 Landscaping 00001606-Sulzbacher Village Level 3 Tree Planting 00000189-5Th & Cleveland Ash Site Tree Planting 00001036-Springfield Preservation Tree Planting 00000275-Brown's Dump Ash Site Tree Planting 00000429-Duval County School Board Property 00000982-Tree Protection & Related Expenses 00001607 Hugenot Park Level 3 Tree Planting 00001316-Moncrief Rd Beautification Project 00000651 King St Planting College To Park 00000744-North Main Street Landscaping 00001623 Level 3 Tree Planting Program 00001315-Level 2 Tree Planting Program 00001035-Mandarin Road Tree Planting 00000541-Hammond Blvd Project 00001345-District 8 Tree Planting

0000000-No Activity All Activity Values 00000000-No Activity All Activity Values

152,033.56

655,279.30

3,277,964.12

00000000 No Activity All Activity Values 00000000-No Activity All Activity Values

0000000-No Activity All Activity Values

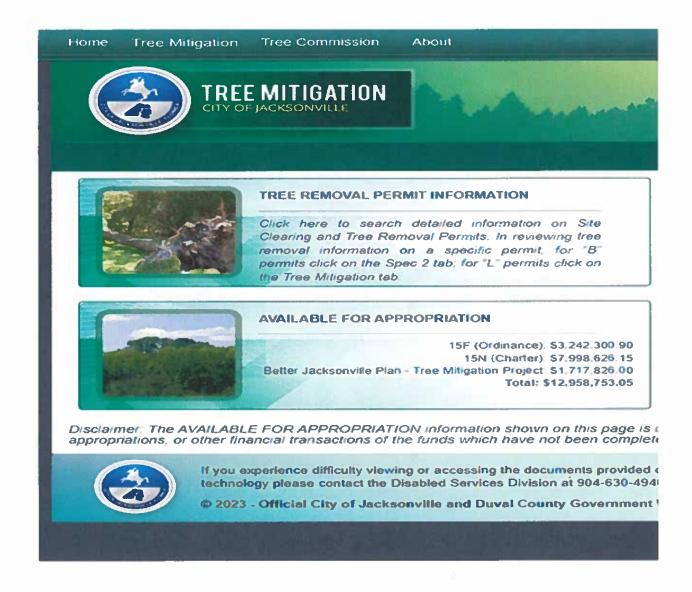
884.25 3,176,748.06 92,243.50 10,283.00 18,467.68 8,724,53 9,155.68 2,294.73 74,601.00 211,446.84 8,255,866.97 140,238.62 10,759 90 72,207-20 1,561,289.50 13,651,805.26 5,994.50 5,994 50 532,545.04 532,545,04 514,854,00 514,854.00 33,446.95 33,446.95 208 566 87 1,221,466.37 13,455.12 1,453,648,88 8.309.90 1.850.62 489,533,81 489 533 81 101.25 1,464,243.98 151.952.50 2,822,231,56 1,203,856.33 4,930,45 4,930.45 2.077.50 884.25 17,927,685 70 5,994 50 5,994.50 514,854.00 4,589,171.26 92,243.50 18 592 90 18,467.68 8,724.53 9.155.68 2,294.73 74,601.00 211,446.84 10,941,577.32 153,794 99 12 837 40 72,207,20 1,715,092.62 532,545.04 532,545.04 S14,854_00 527,911,21 527,911.21 2,470,651.26 2.470.651.26 1,031,432,38 1,031,432,38 18 240,729 39 2.095,216.25 152,033.56 3,482,441 31 655,279.30 23,818,386.95 3.277.964.12

1,031,432.38 1,031,432.38

153104 PWCP Public Works Capital Projects - Road and Street Facilities Better Jacksonville Plan

008449 Tree Mitigation Project

As of 3/1/2023



City of Jacksonville Tree Commission Financials Combined Balance Sheet February 28, 2023

Cash	33,575,757.58	
Accounts Payable	12-1	
Fund Balance Beginning Fund Balance YTD Gain\Loss Adjusted Fund Balance	(30,070,515.04) (3,505,242.54) (33,575,757.58)	
Available Balance Calculation Cash	33,575,757.58	Bank Funds
Less: AP Funds Available Encumbrances (Open POs) Sub-Total Adjustments	- 19,805,913.82 2,241,560.09 22,047,473.91	Accounts Payable Appropriated Funds by City Council Appropriated and Allocated
Unappropriated/Unallocated Appropriated/Unallocated *	11,528,283.67 1,717,826.00	Better Jacksonville Plan **
Total Unallocated Funds	13,246,109.67	

* Better Jacksonville Funds are not in Ordinance or Charter Funds. Therefore, the Tree Commission cannot re-appropriate those funds.

** Better Jacksonville dollars are budgeted to See Activities/Projects Sheet

City of Jacksonville Tree Commission Financials Combined Statement of Activity February 28, 2023

	Actu	Actuals		
	28-Feb	YTD		
Revenues				
Ordinance appropriation			520,768.00	
Tree Mitigation Funds - Article 25	51,375.00	263,241.00		
Investment Pool Earnings	75,823.09	140,578.14		
Contributions From Private Sources	396,741.63	1,649,096.43		
Transfer from fund balance	-	3,298,969.79		
Contribution-Loss Deductible	-	10,323.60		
Total	523,939.72	5,362,208.96	520,768.00	
Expenses				
Summarized expenses	325,731.67	1,824,698.99 *	23,818,386.95	
Net	198,208.05	3,537,509.97	(23,297,618.95)	

* Budget is compomprised of current year budget and prior year carry forward.

City of Jacksonville Tree Commission Ordinance - 15304 - Tree Protection & Related Expenditures Balance Sheet February 28, 2023

Equity in Pooled Cash	25,496,088.86
Accounts Payable	
Fund Balance	
Beginning Fund Balance	(22,275,797.75)
YTD Gain\Loss	(3,220,291.11)
Adjusted Fund Balance	(25,496,088.86)
Available Balance Calculation	
Cash	25,496,088.86
Less:	
AP	-
Funds Available(Budget)	19,805,913.82
Encumbrances (Open POs)	2,241,560.09
Sub-Total Adjustments	22,047,473.91
Unappropriated/Unallocated	3,448,614.95

City of Jacksonville Tree Commission Ordinance - 15304 - Tree Protection & Related Expenditures Statement of Activity February 28, 2023

			Developed
	28-Feb	YTD	Budget
Revenues			
Ordinance appropriation			520,768.00
Tree Mitigation Funds - Article 25	-	10,557.00	
Investment Pool Earnings	58,371.46	108,310.71	
Contributions From Private Sources			
	379,290.00	1,616,829.00	
Contribution-Loss Deductible	1,087.20	10,323.60	
Transfer from fund balance	-	3,298,969.79	
Total Revenue	438,748.66	5,044,990.10	520,768.00
Expenses			
Expenses *	325,731.67	1,824,698.99	23,818,386.95
Net	113,016.99	3,220,291.11	(23,297,618.95)
* Budget is compomprised of			
current year budget and			

prior year carry forward.

City of Jacksonville Tree Commission Charter - 15305- Tree Mitigation & Related Expenditures Balance Sheet February 28, 2023

Equity in Pooled Cash	8,079,668.72
Accounts Payable	
Fund Balance	(7 704 717 20)
Begining Fund Balance 10/1/22	(7,794,717.29)
YTD Gain\Loss Adjusted Fund Balance	<u>(284,951.43)</u> (8,079,668.72)
Available Balance Calculation	
Cash Less: AP Funds Available	8,079,668.72
Encumbrances (Open POs)	÷-
Sub-total	<u></u>
Unappropriated/Unallocated	8,079,668.72

City of Jacksonville Tree Commission Charter - 15305- Tree Mitigation & Related Expenditures Statement of Activity February 28, 2023

Actuals		Budget
28-Feb	YTD	
		-
51,375.00	252,684.00	
17,451.63	32,267.43	
68,826.63	284,951.43	
2	1122.	2
68,826.63	284,951.43	
	28-Feb 51,375.00 17,451.63 68,826.63	28-Feb YTD 51,375.00 252,684.00 17,451.63 32,267.43 68,826.63 284,951.43

Fund 15304 Tree Protection & Related Expenditures

Account	Description	Beginning Balance	Debits	Credits	Ending Balance
		(USD)	(USD)	(USD)	(USD)
104001	Equity in Pooled Cash Account	26,546,734.92	607,710.34	444,053.59	26,710,391.67
104201	Cash - JP Accounts Payable	0.00	0.00	93,354.00	-93,354.00
104206	Cash - JP General Deposit	0.00	2,983,939.70	3,292,451.54	-308,511.84
104299	Bank Clearing	0.00	3,343,355.54	3,736,831.40	-393,475.86
104998	Zero Invoice Clearing	0.00	0.00	2,077.50	-2,077.50
104999	Cash Clearing	-459,333.61	42,450.00	0.00	-416,883.61
201101	Vouchers Payable Account	-429,154.56	30,427,658.46	29,998,503.90	0.00
202137	Accounts Payable - 202991	-82,042.05	82,042.05	0.00	0.00
216101	Accrued Payroll Payable	-1,437.16	1,437.16	0.00	0.00
243101	Fund Balance - Reserve for Encumbrances	0.00	83,501.32	83,501.32	0.00
284101	Fund Balance - Unassigned Account	-25,574,767.54	3,298,969.79	0.00	-22,275,797.75
					-3,220,291.11
					-25,496,088.86
343750	Tree Mitigation Funds - Article 25	0.00	0.00	10,557.00	-10,557.00
361101	Investment Pool Earnings	0.00	0.00	108,310.71	-108,310.71
366020	Contributions From Private Sources	0.00	87,504.00	1,704,333.00	-1,616,829.00
369400	Contribution-Loss Deductible	0.00	0.00	10,323.60	-10,323.60
389010	Transfer From Fund Balance	0.00	0.00	3,298,969.79	-3,298,969.79
512010	Permanent and Probationary Salaries	0.00	26,282.17	1,268.02	25,014.15
515100	Lump Sum Payment - Not Pensionable	0.00	2,500.00	2,500.00	0.00
521020	Medicare Tax	0.00	391.04	16.97	374.07
522070	Disability Trust Fund-ER	0.00	78.89	3.81	75.08
522130	GEPP Defined Contribution DC-ER	0.00	3,075.02	148.36	2,926.66
523010	Group Dental Plan	0.00	75.00	0.00	75.00
523030	Group Life Insurance	0.00	37.26	0.00	37.26
523040	Group Hospitalization Insurance	0.00	4,383.10	0.00	4,383.10
524001	City Employees Worker's Compensation	0.00	1,145.00	0.00	1,145.00
545020	General Liability Insurance	0.00	106.68	0.00	106.68
549006	Trust Fund Authorized Expenditures	0.00	16,385,263.46	14,594,841.47	1,790,421.99
549032	Clothing, Clean, Shoe Transfer Allow	0.00	140.00	0.00	140.00
					1,824,698.99
Total for Fu	nd 15304 Tree Protection & Related Expenditures	0.00	57,382,045.98	57,382,045.98	-3,220,291.11
					<u></u>

ORACLE COJ PL - Modified Accrual

3/9/23 4:06 PM 1 of 1

Ledger COJ PL - Modified Accrual

Fund 15305 Tree Mitigation & Related Expense

Account	Description	Beginning Balance	Debits	Credits	Ending Balance
		(USD)	(USD)	(USD)	(USD)
104001	Equity in Pooled Cash Account	7,794,717.29	64,042.43	0.00	7,858,759.72
104201	Cash - JP Accounts Payable	0.00	0.00	1,785.00	-1,785.00
104206	Cash - JP General Deposit	0.00	222,694.00	0.00	222,694.00
104299	Bank Clearing	0.00	1,785.00	1,785.00	0.00
201101	Vouchers Payable Account	0.00	1,785.00	1,785.00	0.00
284101	Fund Balance - Unassigned Account	-7,794,717.29	0.00	0.00	-7,794,717.29
					-284,951.43
					-8,079,668.72
343750	Tree Mitigation Funds - Article 25	0.00	1,785.00	254,469.00	-252,684.00
361101	Investment Pool Earnings	0.00	0.00	32,267.43	-32,267.43
Total f	or Fund 15305 Tree Mitigation & Related Expense	0.00	292,091.43	292,091.43	-284,951.43

End of Report

Review Budgetary Control Balances

Bone >

Served Search

Control Budget COJ Detail Budget

3

Budget Balances

unev ⊡	🖓 🔐 Detect	in Detach of Weath Transfer Bedget v	ler Budget 🔻 💴 0							1		-	ł		
Fund	Center	Account	Project	Activity	Interfund	Budget Period	Initial Budger	Budger Adjustments	Total Budget	Obligedons	Other Consumption	Expenditures	Total Consumption	Funds A	Funds Avaitable Amount
15304	151004	549006	000000	00000189	00000	04-22	00 0	6 593 80	6.593 80	0.00	00-0	00.0	0000		6,593 80
15304	151004	549006	00000	00000575	00000	06-22	00.0	884 25	884 25	00-0	000	00 0	00-0		884 25
15304	151004	549006	00000	00000378	00000	0a-22	00 0	589,171 26	589,171,26	240,010 73	00.0	83,066 02	323,076 75		266,094 51
15304	151004	549008	00000	00000429	00000	0d-22	00 0	92,243,50	92,243 50	00.0	00 0	00 0	00-0		92,243 50
15304	151004	549006	000000	00000541	00000	0d-22	0 0	18.592 90	16,592 90	8,309,90	0.00	00.0	8,309.90		10,283.00
15304	151004	549006	000000	0000051	00000	04-22	0 00	8,724 53	8,724 53	00.0	00.00	00.0	0000		8,724 53
15304	151004	549006	00000	00000744	00000	04:22	00.0	9,155 68	9,155 68	00.0	00-0	00.0	00-0		9,155.68
15304	151004	549006	000000	00001032	00000	04-22	00.0	74,601.00	74,601.00	00.0	0-00	00.0	00-0		74,601.00
15304	151004	549006	00000	90001036	00000	04-22	000	211,446 84	211,446 84	000	0-00	00.0	0.00		211,445.84
15304	151004	549006	00000	00001315	00000	04-22	00.0	10,941,577 32	10,941,577 32	1,536,353,87	0.00	88,346,28	1,624 700 15		9.316,877.17
15304	151004	549006	000000	00001316	00000	04-22	00.0	153,794 99	153,794 99	13 556 37	0-00	00.0	13,556 37		140,238.62
10531	151004	549006	00000	00001606	00000	04-22	00.0	12,837 40	12.837 40	155 00	0.00	-2.077 50	2.077 50		10.759 90
Total							520,768.00	23,297,618.95	23,818,386.95	2,241,560.09	000	1,770,913.04	4,012,473.13		19,805,913.82

City of Jacksonville Tree Commission Activity/Project Status as of Feb-23

		FED-23	F60-43	FCD-25	FED-25
151004-PWOD Tree Mitigation & Related Expenses - Conservation and Resource Manag	00000189-5Th & Cleveland Ash Site Tree Planting	6,593.80	•	•	6,593.80
151004 PWOD Tree Mitigation & Related Expenses - Conservation and Resource Manag	00000275-Brown's Dump Ash Site Tree Planting	884.25	÷	×	884.25
151004-PWOD Tree Mitigation & Related Expenses - Conservation and Resource Manag	00000378-County-Wide Tree Prog-Remove - Replace	4,589,171,26	265,649,99	109,695,21	4,213,826.06
151004-PWOD Tree Mitigation & Related Expenses - Conservation and Resource Manag	00000429-Duval County School Board Property	92,243.50	4	2.	92,243.50
151004-PWOD Tree Mitigation & Related Expenses - Conservation and Resource Manag	00000541 Hammond Blvd Project	18,592.90	÷	8,309.90	10,283.00
151004-PWOD Tree Mit gation & Related Expenses - Conservation and Resource Manag	00000604 Intersec, Bridge, Misc 09-10 Landscaping	18,467.68	1		18,467.68
151004 PWOD Tree Mit gation & Related Expenses - Conservation and Resource Manag	00000651-King St Planting College To Park	8,724.53	Sa.	æ	8,724.53
151004-PWOD Tree Mitigation & Related Expenses - Conservation and Resource Manag	00000744 North Main Street Landscaping	9,155.68	i	¢	9,155.68
151004-PWOD Tree Mitigation & Related Expenses - Conservation and Resource Manag	00000982-Tree Protection & Related Expenses	2,294.73	4		2,294,73
151004-PWOD Tree Mitigation & Related Expenses - Conservation and Resource Manag	00001035-Mandarin Road Tree Planting	74,601.00	÷	*	74,601.00
151004-PWOD Tree Mitigation & Related Expenses - Conservation and Resource Manag	00001036-Springfield Preservation Tree Planting	211,446.84	1	•	211,446.84
151004-PWOD Tree Mitigation & Related Expenses - Conservation and Resource Manag	00001315 Level 2 Tree Planting Program	10,941,577.32	1,027,754.11	1,089,725.14	8,824,098.07
151004-PWOD Tree Mitigation & Related Expenses - Conservation and Resource Manag	00001316-Moncrief Rd Beautification Project	153,794.99	13,556.37	10	140,238.62
151004-PWOD Tree Mitigation & Related Expenses - Conservation and Resource Manag	00001345-District 8 Tree Planting			3	4
151004-PWOD Tree Mitigation & Related Expenses - Conservation and Resource Manag	00001606-Sulzbacher Village Level 3 Tree Planting	12,837.40	2,077.50	£	10,759.90
151004-PWOD Tree Mitigation & Related Expenses - Conservation and Resource Manag	00001607 Hugenot Park Level 3 Tree Planting	72,207.20		- *	72,207,20
151004-PWOD Tree Mitigation & Related Expenses - Conservation and Resource Manag	00001623-Level 3 Tree Planting Program	1,715,092.62	151,952.50	1,850.62	1,561,289.50
		17,927,685.70	1,460,990.47	1,209,580.87	15,257,114.36
151016-PWOD Forrest Street Ash Site Tree Planting Conservation and Resource Mg	0000000-No Activity	5,994.50	3		5,994.50
	All Activity Values	5,994.50			5,994.50
					633 EAE 0.4
Setter roundy-wide like rigg-active raiks - conservation and resource invarial	All Activity Values	537 545 04	: .		532 545 04
	ALL ALLAND AN ALLAS				10001000
151135-PWOD County-Wide Tree Prog Preservation Parks - Conservation and Resource	0000000-No Activity	514,854.00	÷	6	514,854.00
	All Activity Values	514,854.00	X		514,854.00
154006-PWML Tree Maintenance - Other Physical Environment	00000000-No Activity All Activity Values	527,911.21 527,911.21	9,236.04	477,541.05 477,541.05	41,134,12 41,134.12
154007-PWML 630-City Tree Planting Prog - Other Physical Environment	00000000-No activity All Activity Values	3,277,964.12	771,333.58	83,791.12	2422839.42 2,422,839.42
154008-DWMI Patton Rd And Beach Blvd Tree Plantine - Concervation and Resource M	0000000-No Activity				
	All Activity Values				
154009-PWML Zoo Landscaping-Asian Exhibit - Conservation and Resource Management	00000000 No Activity All Activity Values	1,031,432.38		8	1,031,432.38 1,031,432.38
191015-JXSF Conservation and Resource Management	00000000-No Activity All Activity Values			*	1
		23,818,386.95	2,241,560.09	1,770,913.04	19,805,913.82
Retter Jarksonville Plan					
153104-PWCP Public Works Canital Projects - Road and Strept Facilities	008449 Tree Mitieation Project	1.717.826.00	5		1.717.826.00

Attachment E

Since 2017

(

Projects planted through legislation 15304 Ordinance Funds Available for Appropriation: As of 040

nce Funds Available for Appropriation: As of 04/01/2023 there is \$3.817.284.06

				Purchase Order			
	Appropriated	q		Amount		Remainder	Status
Ordinance	Amount	Date	Project	Amount	Date	Remainder in project	Status
							Closed
							(Rolling
							\$9,155.68
							back into
2017-0111	\$22,057.00	2/14/2017	2/14/2017 Main Street	\$22,057.00	2/19/2020	\$9,155.68	Ordinance)
						-	Closed
							(Rolling
							\$8,724.53
							back into
2018-0159	\$85,366.23	3/13/2018	3/13/2018 King Street	\$85,366.23	2/19/2020	\$8,724.53	Ordinance)
							Closed
							(Rolling
							\$74,601.00
							back into
2018-0791	\$103,840.00	11/13/2018	11/13/2018 Mandarin Road	\$103,840.00	2/19/2020	\$74,601.00	Ordinance)
							Closed
							(Rolling
					-		\$211,216.67
			Springfield Tree				back into
2018-0792	\$278,872.00	11/13/2018 Planting	Planting	\$278,872.00	2/19/2020	\$211,216.67	Ordinance)
			Moncrief				
2019-0178			Replacement	\$2,025.00	3/30/2021	\$101.25 open	open

ttachment E

				Purchase Order			
A	Appropriated			Amount		Remainder	Status
Ordinance Am	Amount	Date	Project	Amount	Date	Remainder in project	Status
							Closed
							(Rolling
							\$12,837.40
							back into
2020-0114	\$72,298.00	3/10/2020	\$72,298.00 3/10/2020 Sulzbacher Village	\$71,925.00	4/28/2020	\$12,837.40 Ordinance)	Ordinance)
Total	\$2,515,199.50		Total	\$1,997,988.47 Total	Total	\$316,636.53	

Definitions of Terms

Available for Appropriation- Requires City Council Approval

Allocated- Already been approved by City Council/Tree Commission and MBRC approved funds

Obligation- Funds have been assigned to a project and a purchase order has been issued Green fill indicates amount available in pool of money

Att. hent B

Since 2017

(

Remove and Replace

15304 Ordinance Funds Available for Appropriation: As of 04/01/2023 there is \$3,817,284.06

			Purchase Order			
Appropriated		Project	Amount	Date	Remainder	Status
Amount	Date	Project	Amount	Date	Remainder in project	Status
\$300,000.00	Nov-18					
\$2,000,000.00	Nov-19					
\$2,000,000.00	Apr-21					
\$4,000,000.00	Dec-22					
		Remove and Replace				
		(Removals)	\$868,391.34	2/26/2020	\$46,811.52 open	open
		Remove and Replace	\$1,200,000.00	11/18/2020	\$28,041.11 Open	Open
		Remove and Replace				
		(Removals)	\$945,000.00	3/31/2022	\$477,226.38 open	open
		8th Street	\$37,078.00	7/8/2022	\$7,415.60 Open	Open
		Atlantic Blvd	\$26,483.50	8/31/2022	\$5,256.00 Open	Open
		Round 13	\$14,300.00	1/17/2023	\$2,856.00 Open	Open
		Round 14	\$89,805.20	1/25/2023	\$89,805.20 Open	Open
		Parks Removal	\$500,000.00	3/17/2023	\$494,441.60 open	open
\$8,300,000.00	Total	Total	\$4,154,356.01	Total	\$1,151,853.41	
				Available for Remove and		
				Replace Allocation	¢3 176 748 06	
					00:01:00:11:00	

Definitions of Terms

Available for Appropriation- Requires City Council Approval

	hent B
(Att.

(

Remove and Replace

15304 Ordinance Funds Available for Appropriation: As of 04/01/2023 there is \$3,817,284.06

			Purchase Order			
Appropriated		Project	Amount	Date	Remainder	Status
Amount	Date	Project	Amount	Date	Remainder in project	Status

Allocated- Already been approved by City Council/Tree Commission and MBRC approved funds

Obligation - Funds have been assigned to a project and a purchase order has been issued

Green fill indicates amount available in pool of money

Att hent E

Since 2017

C

630-City

15304 Ordinance Funds Available for Appropriation: As of 04/01/2023 there is \$3,817,284.06

Annronriated		Project	# Od	Purchase Order Amount	Date	Remainder	Status
Τ	Date	Project		Amount	Date	Remainder in project	Status
\$200,000.00	Nov-18						
\$1,600,000.00	Aug-19						
\$2,000,000.00	Nov-21						
\$2,000,000.00	Dec-22						
		630-City	609384-20	\$716,446.40	8/31/2020	\$112,328.32	Open
		Current Open PO	616618-21	\$1,500,000.00	1/13/2021	\$325,464.40 Open	Open
		630-City Round 16	652924-23	\$91,345.02	1/5/2023	\$91,345.02 Open	Open
		630-City Round 17	656152-23	\$43,881.00	3/7/2023	\$43,881.00 open	open
\$5,800,000.00 Total	Total	Total		\$4,050,089.22 Total	Total	\$573,018.74	
					Available for		
					630-City		N.
					Allocation	\$2,470,651.26	

Definitions of Terms

Available for Appropriation- Requires City Council Approval

Allocated- Already been approved by City Council/Tree Commission and MBRC approved funds

Obligation - Funds have been assigned to a project and a purchase order has been issued

Green fill indicates amount available in pool of money

At ment B

Since 2017

C

Level 2 15304 Ordinance Funds Available for Appropriation: As of 04/01/2023 there is \$3,817,284.06

					Purchase Order			
Appropriated	pa		Allocation		Amount		Remainder	Status
Amount	Date	Project	Amount	Date	Amount	Date	Remainder in project	Status
\$1,000,000.00	Feb-19							
\$2,000,000.00	Jan-20							
\$2,000,000.00	Jan-21							
\$2,000,000.00	Aug-21							
\$8,000,000.00	Jun-22							
		Lake Mandarin HOA	\$190,168.00	11/18/2020	\$190,168.00	1/13/2021	\$34,440.20	Open
		Tom Marshall Park	\$69,336.00	11/18/2020	\$69,336.00	1/13/2021	\$3,466.80 Open	Open
		Boat Ramps	\$111,132.00	11/18/2020	\$111,132.00	1/13/2021	\$5,556.60 Open	Open
		Reddie Point Park	\$53,055.00	3/17/2021	\$53,055.00	4/21/2021	\$2,652.75	Open
		Emerald Trail Model						
		Mile	\$441,939.85	2/25/2021	N/A	N/A	N/A	On Hold
		Kernan Blvd	\$276,722.50	5/19/2021	\$276,722.50	6/23/2021	\$27,672.24	Open
		Amelia View	\$145,395.00	5/19/2021	\$145,395.00	6/23/2021	\$14,539.50 Open	Open
		Twin Lakes Academy	\$122,553.00	5/19/2021	\$122,553.00	6/23/2021	\$12,255.30	Open
		Park Street Rd Diet	\$399,526.00	6/16/2021	\$399,526.00	8/24/2021	\$399,526.00 On Hold	On Hold
		Whitehouse Park	\$54,594.00	6/16/2021	\$54,594.00	8/24/2021	\$8,189.10	Open
		Baker Point Park	\$17,091.00	6/16/2021	\$17,091.00	8/24/2021	\$2,563.65	Open
		Gold Star	\$466,296.00	9/22/2021	\$450,921.00	9/29/2021	\$66,253.85	Open
		Fort Caroline Rd	\$165,793.50	7/21/2021	\$157,369.50	1/11/2022	\$23,605.42	Open
		Norfolk and Soutel	¢00 106 00	1000/10/2	¢00.105.00	ררחר/ ר 1/ 1	¢13 E1E 00 Onon	
			nn ant net	T 202/T 2/1	00.001,055	7707/71/1	06.616/616	Cheil
		Jax Beach Level 2	\$277,789.50	9/22/2021	\$277,789.50	1/12/2022	\$41,668.42	Open
		Columbia Parkway Retention Pond	\$51,840.00	12/15/2021	\$51,840.00	1/21/2022	\$7,506.00 Open	Open

At Ment B

(

Level 2

15304 Ordinance Funds Available for Appropriation: As of 04/01/2023 there is \$3,817,284.06

	3		Allocation		Purchase Order Amount		Demainder	Statuc
	Date	Proiect		Date		Date	piect	Status
		Park	145,918.00	5/2021	\$145,918.00	1/24/2022	7.70	Open
		Northbank						
		Riverwalk	\$138,801.00	12/15/2021	\$116,125.00	5/17/2022	\$23,225.00	Open
		Fishweir Park	\$40,014.00	3/23/2022	\$40,014.00	6/23/2022	\$8,002.80	Open
		District 7 Parks	\$106,000.00	3/23/2022	N/A	N/A	N/A	N/A
		District 5 Parks	\$457,600.00	4/20/2022	N/A	N/A	N/A	N/A
		Deerwood Park Blvd	\$86,319.00	5/18/2022	\$86,319.00	6/30/2022	\$12,947.85	Open
		Hanna Park	\$264,584.80	6/13/2022	\$264,584.80	8/15/2022	\$53,716.96	Open
		Saint Johns Bluff Rd	\$388,238.50	7/20/2020	\$388,238.50	8/29/2022	\$77,647.70	Open
		Wolfson High School	\$102,336.00	9/21/2022	N/A	N/A	N/A	N/A
		Collins Road	\$338,265.00	9/21/2022	\$338,265.00	11/23/2022	\$67,653.00 Open	Open
		College Street Parking Medians	\$13,019.00	11/16/2022	\$13,019.00	12/21/2022	\$2,603.80	Open
		Airport Center Drive	¢153 643 00	CCUC/31/11	¢152 643 00	רנחר/ מכ/ רו		
		GoldStar Phase 2	\$2,300,000.00	12/21/2022	N/A	N/A		
		GoldStar Phase 2 Prosser	\$121.345.16	12/21/2022	\$121,345.16	7/11/2022	\$11,393.20	Open
		Fort Caroline Rd Pond	\$61 479 00	2/15/2022	\$61.479.00	3/21/2023	\$61.479.00	open
		Kernan BLVD N	\$591,059.00	2/15/2022	\$591,059.00	3/23/2023	\$591,059.00	open
\$15,000,000.00	Total	Total	\$11,038,991.77	Total	\$7,207,767.98	Total	\$1,627,475.39	
						Available for Level 2 Allocation	\$8,244,030.97	

At ment B

(

Level 2

15304 Ordinance Funds Available for Appropriation: As of 04/01/2023 there is \$3,817,284.06

					Purchase Order			
Appropriated	p		Allocation		Amount		Remainder	Status
Amount	Date	Project	Amount	Date	Amount	Date	Remainder in project	Status

Definitions of Terms

Available for Appropriation- Requires City Council Approval

Allocated- Already been approved by City Council/Tree Commission and MBRC approved funds

Encumbered Funds have been assigned to a project and a purchase order has been issued

Green fill indicates amount available in pool of money

At ment B

Since 2017

C

Level 3

15304 Ordinance Funds Available for Appropriation: As of 04/01/2023 there is \$3,817,284.06

					Purchase			
					Order			
Appropriated	ted		Allocation		Amount		Remainder	Status
Amount	Date	Project	Amount	Date	Amount	Date	Remainder in project	Status
\$1,000,000.00	May-20							
\$1,000,000.00	Dec-22							
		Equestrian Center	\$241,599.00 11/18/2020	11/18/2020	\$241,559.00	12/29/2020	\$33,455.85 Open	Open
		Jax Zoo	\$209,190.35	3/4/2021	\$209,190.35	10/27/2021	\$105,728.15 Open	Open
\$2,000,000.00 Total	Total	Total	\$450,789.35 Total	Total	\$450,749.35 Total	Total	\$139,184.00	
						Available for		
						Level 3		R
						Allocation	\$1,561,289.50	State State

Definitions of Terms

Available for Appropriation - Requires City Council Approval

Allocated - Already been approved by City Council/Tree Commission and MBRC approved funds

Obligation- Funds have been assigned to a project and a purchase order has been issued

Green fill indicates amount available in pool of money Orange Fill indicated total money for column Page 9

Att: Nent B

(

Since 2017

Charter Fund

15305 Charter Funds Available for Appropriation: As of 04/01/2023 there is \$8,197,909.64

				Original				
				Purchase				
				Order				
	Appropriated			Amount		Remainder		Status
Ordinance	Amount	Date	Project	Amount	Date	Remainder in project		Status
								Closed
								and rolling
								money
								back into
2018-0791	\$62,205.00	\$62,205.00 11/13/2018 Mand	Mandarin Road	\$62,205.00	\$62,205.00 12/1/2018		\$45,597.57 Charter	Charter
Total	\$133,317.49		Total	\$133,317.49 Total	Total		\$45,597.57	

Definitions of Terms

Available for Appropriation- Requires City Council Approval

Allocated- Already been approved by City Council/Tree Commission and MBRC approved funds

Obligation- Funds have been assigned to a project and a purchase order has been issued

C

BJP

Better Jacksonville Plan- Tree Mitigation Dollars available for Appropriation: As of 04/01/2023 there is 1,717,826.00

Definitions of Terms

Allocated- Already been approved by City Council/Tree Commission and MBRC approved funds Obligation- Funds have been assigned to a project and a purchase order has been issued Available for Appropriation- Requires City Council Approval

Since 2017

Projects planted through legislation

15304 Ordinance Funds Available for Appropriation: As of 03/01/2023 there is \$3,242,300.90

		יקטוקקא וטו ס	Id HOLL AN OL ON AN AN AN	13304 Utaliance runas Avaliable for Appropriation. As or 03/01/2023 there is 33,242,300.30			
				Purchase Order			
	Appropriated	þ		Amount		Remainder	Status
Ordinance	Amount	Date	Project	Amount	Date	Remainder in project	Status
							Closed
							(Rolling
							\$9,155.68
							back into
2017-0111	\$22,057.00	2/14/2017	2/14/2017 Main Street	\$22,057.00	2/19/2020	\$9,155.68	Ordinance)
2017-0767	\$175,761.00	11/14/2017	11/14/2017 Hammond BLVD	\$165,478.00	5/4/2020	\$0.00	Closed
2018-0007	\$62,540.03	1/9/2018	1/9/2018 Date Palm Planting	\$62,540.03	9/1/2019	\$0.00	\$0.00 Closed
2018-0043	\$18,364.21	1/23/2018	1/23/2018 Old Saint Augustine	\$18,364.21	2/19/2020	\$0.00	Closed
							Closed
							(Rolling
							\$8,724.53
							back into
2018-0159	\$85,366.23	3/13/2018	3/13/2018 King Street	\$85,366.23	2/19/2020	\$8,724.53	Ordinance)
2018-0273	¢31 727 60	8100/00/0	Avondale Planting	(31 727 ED	0/19/2020	00.05	\$0.00 Closed
					0-0-/0-/-		
1050-9T07	42.cc4,d2¢	9TN7/9/c	2/8/2018 LETIUX AVE	420.C64,07¢	N7N7/6T/7	00.0¢	ciosed
2018-0369	\$31,265.81	6/12/2018	6/12/2018 Harts Road Planting	\$30,687.61	2/19/2020	\$0.00	\$0.00 Closed
2018-0369			Harts Road Planting	\$578.20	2/26/2020	00 [.] 0\$	\$0.00 Closed
2018-0190	\$32,202.87	8/29/2018	8/29/2018 Patton Road	\$32,202.87	2/19/2020	\$0.00	\$0.00 Closed

Attachment E

		Γ		Purchase Order			
	Appropriated	q		Amount		Remainder	Status
Ordinance	Amount	Date	Project	Amount	Date	Remainder in project	Status
							Closed
							(Rolling
							\$74,601.00
							back into
2018-0791	\$103,840.00	11/13/2018	11/13/2018 Mandarin Road	\$103,840.00	2/19/2020	\$74,601.00	Ordinance)
							Closed
							(Rolling
						1.43	\$211,216.67
			Springfield Tree				back into
2018-0792	\$278,872.00	11/13/2018 Planting	Planting	\$278,872.00	2/19/2020	\$211,216.67	Ordinance)
			Moncrief				
2019-0178			Replacement	\$2,025.00	3/30/2021	\$101.25	open
2019-0619	\$14,450.54	9/24/2019	9/24/2019 Water Truck	\$14,450.54		\$0.00	Closed
							Closed
							(Rolling
							\$12,837.40
							back into
2020-0114	\$72,298.00	3/10/2020	3/10/2020 Sulzbacher Village	\$71,925.00	4/28/2020	\$12,837.40	Ordinance)
							Closed
							(Rolling
					34.5		\$72,207.20
							back into
2020-0113	\$105,587.00	3/10/2020	3/10/2020 Huguenot Park	\$105,587.00	5/1/2020	\$72,207.20	Ordinance)
Total	\$2,515,199.50		Total	\$1,997,988.47	Total	\$388,843.73	

Definitions of Terms

Available for Appropriation- Requires City Council Approval

Allocated- Already been approved by City Council/Tree Commission and MBRC approved funds

Obligation- Funds have been assigned to a project and a purchase order has been issued Green fill indicates amount available in pool of money

Since 2017

Remove and Replace

15304 Ordinance Funds Available for Appropriation: As of 03/01/2023 there is \$3,242,300.90

			Purchase Order			
Appropriated		Project	Amount	Date	Remainder	Status
Amount	Date	Project	Amount	Date	Remainder in project	Status
\$300,000.00	Nov-18					
\$2,000,000.00	Nov-19					
\$2,000,000.00	Apr-21					
\$4,000,000.00	Dec-22					
		Wells Fargo	\$15,118.80	2/26/2020	\$15,118.80	Open
		Remove and Replace	\$97,398.00	2/26/2020	\$300.00 Open	Open
		Remove and Replace (Removals)	\$868,391.34	2/26/2020	\$46,811.52	open
		Remove and Replace	\$1,200,000.00	11/18/2020	\$42,756.06 Open	Open
		Remove and Replace (Removals)	\$945,000.00	3/31/2022	\$515,031.86	open
		8th Street	\$37,078.00	7/8/2022	\$7,415.60 Open	Open
		Atlantic Blvd	\$26,483.50	8/31/2022	\$5,256.00	Open
		Round 13	\$14,300.00	1/17/2023	\$2,856.00 Open	Open
		Round 14	\$89,805.20	1/25/2023	\$89,805.20 Open	Open
\$8,300,000.00	Total	Total	\$3,654,356.01	Total	\$725,351.04	
				Available for Remove and		
				Replace Allocation	\$4,233,738.20	

Definitions of Terms

Remove and Replace

15304 Ordinance Funds Available for Appropriation: As of 03/01/2023 there is \$3,242,300.90

			Purchase Order			
Appropriated		Project	Amount	Date	Remainder	Status
Amount	Date	Project	Amount	Date	Remainder in project	Status

Available for Appropriation-Requires City Council Approval

Allocated- Already been approved by City Council/Tree Commission and MBRC approved funds

Obligation - Funds have been assigned to a project and a purchase order has been issued

Green fill indicates amount available in pool of money

Orange Fill indicated total money for column

Page 4

Since 2017

630-City

15304 Ordinance Funds Available for Appropriation: As of 03/01/2023 there is \$3,242,300.90

Appropriated		Project	Purchase Order Amount	Date	Remainder	Status
Amount	Date	Project	Amount	Date	Remainder in project	Status
\$200,000.00	Nov-18					
\$1,600,000.00	Aug-19					
\$2,000,000.00	Nov-21					
\$2,000,000.00	Dec-22					
		630-City District 6	\$59,764.80	4/6/2020	\$47,811.84 open	open
		630-City	\$716,446.40	8/31/2020	\$112,328.32 Open	Open
		Current Open PO	\$1,500,000.00	1/13/2021	\$325,464.40 Open	Open
		630-City Round 16	\$91,345.02	1/5/2023	\$91,345.02 Open	Open
\$5,800,000.00 Total	Total	Total	\$4,006,208.22 Total	Total	\$576,949.58	
				Available for		
				630-City		
				Allocation	\$2,448,234.66	

Definitions of Terms

Available for Appropriation-Requires City Council Approval

Allocated- Already been approved by City Council/Tree Commission and MBRC approved funds

Obligation- Funds have been assigned to a project and a purchase order has been issued

Green fill indicates amount available in pool of money

Since 2017

Level 2 15304 Ordinance Funds Available for Appropriation: As of 03/01/2023 there is \$3,242,300.90

					Purchase Order			
Appropriated	þ		Allocation		Amount		Remainder	Status
Amount	Date	Project	Amount	Date	Amount	Date	Remainder in project	Status
\$1,000,000.00	Feb-19							
\$2,000,000.00	Jan-20							
\$2,000,000.00	Jan-21							
\$2,000,000.00	Aug-21							
\$8,000,000.00	Jun-22							
		John Gorrie Dog						
		Park	\$23,166.00	7/22/2020	\$23,166.00	8/27/2020	Ş	Open
		Harlow Blvd	\$102,804.00	9/16/2020	\$102,804.00	11/17/2020	\$5,140.20	Open
		Atlantic Beach	\$194,532.00	9/16/2020	\$194,532.00	11/17/2020	\$9,726.60	Open
		Lake Mandarin HOA	\$190,168.00	11/18/2020	\$190,168.00	1/13/2021	\$34,440.20	Open
		Tom Marshall Park	\$69,336.00	11/18/2020	\$69\$	1/13/2021	\$3,466.80	Open
		Boat Ramps	\$111,132.00	11/18/2020	\$111,132.00	1/13/2021	\$11,113.20 Open	Open
		Greenland Park	\$95,580.00	7/22/2020	\$95,580.00	1/11/2021	\$4,779.00 Open	Open
		Reddie Point Park	\$53,055.00	3/17/2021	\$53,055.00	4/21/2021	\$2,652.75	Open
		Emerald Trail Model Mile	\$441,939.85	2/25/2021	N/A	N/A	N/A	On Hold
		Kernan Blvd	\$276,722.50	5/19/2021	\$276,722.50	6/23/2021	\$27,672.24	Open
		Amelia View	\$145,395.00	5/19/2021	\$145,395.00	6/23/2021	\$14,539.50	Open
		Twin Lakes Academy	\$122,553.00	5/19/2021	\$122,553.00	6/23/2021	\$18,382.95	Open
		Park Street Rd Diet	\$399,526.00	6/16/2021	\$399,526.00	8/24/2021	\$399,526.00	On Hold
		Whitehouse Park	\$54,594.00	6/16/2021	\$54,594.00	8/24/2021	\$8,189.10 Open	Open
		Baker Point Park	\$17,091.00	6/16/2021	\$17,091.00	8/24/2021	\$2,563.65 Open	Open
		Gold Star	\$466,296.00	9/22/2021	\$450,921.00	9/29/2021	\$66,253.85	Open
		Fort Caroline Rd	\$165,793.50	7/21/2021	\$157,369.50	1/11/2022	\$23,605.42 Open	Open

Level 2

15304 Ordinance Funds Available for Appropriation: As of 03/01/2023 there is \$3,242,300.90

					Purchase Order			
Appropriated	ed		Allocation		Amount		Remainder	Status
Amount	Date	Project	Amount	Date	Amount	Date	Remainder in project	Status
		Norfolk and Soutel Level 2	\$90,106.00	7/21/2021	\$90,106.00	1/12/2022	\$13,515.90	Open
		Jax Beach Level 2	\$277,789.50	9/22/2021	\$277,789.50	1/12/2022	\$41,668.42 Open	Open
		Columbia Parkway		+000/ 31/ c f				
		Jarboe Park	\$145.918.00	12/15/2021	\$145,918.00	1/24/2022	\$21,887.70 Open	Open
		Northbank						
		Riverwalk	\$138,801.00	12/15/2021	\$116,125.00	5/17/2022	\$23,225.00	Open
		Fishweir Park	\$40,014.00	3/23/2022	\$40,014.00	6/23/2022	\$8,002.80 Open	Open
		District 7 Parks	\$106,000.00	3/23/2022	N/A	N/A	N/A	N/A
		District 5 Parks	\$457,600.00	4/20/2022	N/A	N/A	N/A	N/A
		Deerwood Park Blvd	\$86,319.00	5/18/2022	\$86,319.00	6/30/2022	\$17,263.80 Open	Open
		Hanna Park	\$264,584.80	6/13/2022	\$264,584.80	8/15/2022	\$53,716.96 Open	Open
		Saint Johns Bluff Rd	\$388,238.50	7/20/2020	\$388,238.50	8/29/2022	\$77,647.70	Open
		Wolfson High School	\$102,336.00	9/21/2022	N/A	N/A	N/A	N/A
		Collins Road	\$338,265.00	9/21/2022	\$338,265.00	11/23/2022	\$67,653.00	Open
		College Street Parking Medians	\$13,019.00	11/16/2022	\$13,019.00	12/21/2022	\$2,603.80	Open
		Airport Center Drive East	\$153,643.00	11/16/2022	\$153,643.00	12/29/2022	\$30,728.60	Open
		GoldStar Phase 2	\$2,300,000.00	12/21/2022	N/A	N/A	N/A	N/A
		GoldStar Phase 2 Prosser	\$121,345.16	12/21/2022	\$121,345.16	7/11/2022	\$17,974.63	Open
		Fort Caroline Rd Pond	\$61.479.00	2/15/2022	A/A	N/A	N/A	N/A
		Kernan BLVD N	\$591,059.00	2/15/2022	N/A	N/A	N/A	N/A
\$15,000,000.00	Total	Total	\$11,038,991.77	Total	\$6,420,544.88	Total	\$1,014,184.69	

Level 2

15304 Ordinance Funds Available for Appropriation: As of 03/01/2023 there is \$3,242,300.90

Appropriated	ed		Allocation		Purchase Order Amount		Remainder	Status
Amount	Date	Project	Amount	Date	Amount	Date	Remainder in project	Status
						Available for Level 2 Allocation	¢8 816 057 57	

Definitions of Terms

Available for Appropriation- Requires City Council Approval Allocated- Already been approved by City Council/Tree Commission and MBRC approved funds Encumbered- Funds have been assigned to a project and a purchase order has been issued Green fill indicates amount available in pool of money Orange Fill indicated total money for column

Since 2017

Level 3

15304 Ordinance Funds Available for Appropriation: As of 03/01/2023 there is \$3,242,300.90

					Purchase			
					Order			
Appropriated	ed		Allocation		Amount		Remainder	Status
Amount	Date	Project	Amount	Date	Amount	Date	Remainder in project	Status
\$1,000,000.00	May-20							
\$1,000,000.00	Dec-22							
		Equestrian Center	\$241,599.00	11/18/2020	\$241,559.00	12/29/2020	\$43,844.70 Open) Open
		Jax Zoo	\$209,190.35 3/4/2021	3/4/2021	\$209,190.35	10/27/2021	\$108,107.80 Open) Open
\$2,000,000.00 Total	Total	Total	\$450,789.35 Total	Total	\$450,749.35 Total	Total	\$151,952.50	
						Available for		
						Level 3		
						Allocation	\$1,563,140.12	01

Definitions of Terms

Available for Appropriation- Requires City Council Approval

Allocated - Already been approved by City Council/Tree Commission and MBRC approved funds

Obligation - Funds have been assigned to a project and a purchase order has been issued

Green fill indicates amount available in pool of money

Since 2017

Charter Fund

15305 Charter Funds Available for Appropriation: As of 03/01/2023 there is \$7,998,626.15

(

				Purchase Order			
4	Appropriated			Amount		Remainder	Status
Ordinance	Amount	Date	Project	Amount	Date	Remainder in project	Status
2018-0791	\$62,205.00	11/13/2018	\$62,205.00 11/13/2018 Mandarin Road	\$62,205.00	\$62,205.00 12/1/2018		Closed and rolling money back into \$45,597.57 Charter
Total	\$133,317.49		Total	\$133,317.49 Total	Total	\$45,597.57	97.57

Definitions of Terms

Available for Appropriation- Requires City Council Approval

Allocated- Already been approved by City Council/Tree Commission and MBRC approved funds

Obligation - Funds have been assigned to a project and a purchase order has been issued

Better Jacksonville Plan- Tree Mitigation Dollars available for Appropriation: As of 03/01/2023 there is 1,717,826.00

ВЈР

			Purchase Order			
Appropriate	riated		Amount		Remainder	Status
Amount Date	Date	Project	Amount	Date	Remainder in project	Status

Definitions of Terms

Allocated- Already been approved by City Council/Tree Commission and MBRC approved funds Obligation- Funds have been assigned to a project and a purchase order has been issued Available for Appropriation - Requires City Council Approval

1

2 3

4 5

6

7

8

9

10

11

12

13

14

15

16

17

18

19 20

21 22

23

24

25

26

27

35

36

37

38

39

ORDINANCE 2023-

AN ORDINANCE CONCERNING CHAPTER 656 (ZONING CODE), ORDINANCE CODE; AMENDING PART 12 (LANDSCAPE AND TREE PROTECTION REGULATIONS); AMENDING SUBPART B (TREE PROTECTION), AMENDING SECTION 656.1208 (ENFORCEMENT; VIOLATIONS AND CORRECTION OF PENALTIES; STOPPING WORK, VIOLATION.), ORDINANCE CODE, TO CREATE AND ADD CRITERIA AUTHORIZING SETTLEMENT POLICY THE REDUCTION OF CERTAIN FINES IMPOSED FOR (LANDSCAPE AND TREE VIOLATIONS OF PART 12 SUBPART B. TREE PROTECTION REGULATIONS), ORDINANCE CODE, REPLACING PROTECTION, THE PLANNING COMMISSION WITH THE TREE COMMISSION APPEALS OF FORUM FOR AS THE APPROPRIATE NOTICES OF VIOLATIONSASSESSMENT OF FINES UNDER SUBPART B (TREE PROTECTION), ORDINANCE CODE; INCREASING THE PENALTY AMOUNTS FOR VIOLATIONS SUBPART (TREE CONTRACTORS UNDER В BY ORDINANCE CODE; PROVIDING FOR PROTECTION), PROVIDING AN CODIFICATION INSTRUCTIONS; EFFECTIVE DATE.

BE IT ORDAINED by the Council of the City of Jacksonville:

Section 1. Amending Section 656.1208 (Enforcement; 28 29 violations and penalties; stopping work, correction of violation), Chapter 656 (Zoning Code), Part 12 (Landscape and Tree Protection 30 Regulations), Subpart B. (Tree Protection), Ordinance Code. 31 Section 656.1208 (Enforcement; violations and penalties; stopping 32 work, correction of violation, Chapter 656 (Zoning Code), Ordinance 33 34 Code, is hereby amended to read as follows:

CHAPTER 656 - ZONING CODE

* * *

PART 12. LANDSCAPE AND TREE PROTECTION REGULATIONS

* * *

SUBPART B. TREE PROTECTION

40
41 Sec. 656.1208. - Enforcement of this Subpart B; violation and
42 penalties; stopping work, correction of violation, settlement and

reduction of fines pursuant to Policy criteria; procedures.

1

18

19

20

21

22

23

24

25

26

27

28

29

30

31

2 Notice of violations. Whenever the Chief has evidence (a) 3 that a violation of any provision of this Subpart has been or is being committed, he or she shall issue a 4 written Notice of Violation to or order upon the person 5 or all persons responsible for the violation, which may 6 include, but not be limited to, the property owner, 7 permit holder, and contractor (if known and if different 8 person(s) or entities) by personal service or certified 9 10 mail or, if these forms of service are ineffective, by 11 posting a copy in a conspicuous place on the premises where the violation has occurred or is occurring. The 12 13 notice shall describe briefly set forth the general nature of the violation and specify the manner and that 14 the violation shall be corrected within 90 days from the 15 date of the Notice of Violation, which may be extended by 16 the Chief for good cause. 17

> (b) Stopping Wwork Order. Whenever, in the opinion of the Chief, by reason of a violation of any provision of this Subpart, the continuance of work is contrary to the public welfare or will make it more difficult to discern the caliper inches of protected tree removed, he or she shall order, in writing, all further work on the development site, including but not limited to clearing, grubbing, grading, etc., to be stopped and may require suspension of all work until the violation is corrected.

> (c) Correction of violation and calculation of fine and determination of remedy. A violation of this Subpart shall be corrected within a time certain. The fine shall be assessed and the remedy and timing determined by the Chief of Development Services ("Assessment of Fine").

1	
1	Removing trees without a permit waives any exception,
2	exemption or exception pursuant to Sec. 656.1206.
3	Correction shall include planting Replacement Trees on
4	the site based on a tree replanting plan approved by the
5	Department.
6	The calculation of the fine, the timing, and the
7	amount of caliper inches required shall be as follows:
8	(1) Work done without a permit. When there is work done
9	without a permit, the property owner shall:
10	(A) pay Pay the permit fee due the City for the
11	work, which permit fee shall be twice the
12	amount of the regular permit fee specified in
13	Section 320.409(a) (15) which would have been
14	due had the permit been obtained prior to
15	commencing work. This portion of the fine is
16	payable to the segregated trust account of the
17	City pursuant to Section 320.409, Ordinance
18	Code, and
19	(B) by replacingReplace the protected trees
20	removed without a permit with new planted
21	trees ("Replacement Trees")., unprotected
22	trees or transplanted trees. The total caliper
23	inches of the <u>R</u> replacement <u>T</u> trees shall equal
24	twice the amount of total caliper inches
25	required to be planted, pursuant to Section
26	656.1206(h) 656.1206(g); - and
27	(C) The property owner shall also submit Submit a
28	tree replanting plan to the Chief showing how
29	the damage caused to the site by the violation
30	will be mitigated shall be subject to the
31	review and approval of the Chief and the trees
	3

installed within the time limit stated on the permit. Replacement <u>T</u>trees shall meet the requirements of Section 656.1206, except that the minimum caliper of all replacement trees shall be four inches, and the plan shall meet the requirements of Section 656.1217, to the extent applicable.+

(D) Undue hardship. If it is found by the Chief that it would work an undue hardship to require replacement on the site of all the now required trees, the Chief may allow payment into the Tree Protection and Related Expenses Trust Fund (Sec. 111.760, Ordinance Code) for the trees not replaced, so long as the criteria in subsection 656.1206(e) are also met.

) For payment into

(2)

1

2

3

4

5

6

7

8

9

10

11

12

13

14

15

16

17

18

19

20

21

22

23

24

25

26

27

28

29

30

When there is no permit, the violator shall pay the permit fee due the City for the work, which permit fee shall be twice the amount of the regular permit fee specified in Section 320.408(a)(15), which would have been due had the permit been obtained prior to commencing work, and by making a contribution to the Tree Protection and Related Expenses Trust Fund to compensate for each <u>R</u>replacement <u>T</u>tree which is not planted., the <u>The</u> amount of such restitution payment <u>contribution</u> shall be twice the required amount had a permit been issued, pursuant to the formula described in Section 656.1206(h) 656.1206(g)(14).

(ii) For each subsequent violation by the property owner, <u>permit holder</u>, or <u>contractor</u>, the amount of such <u>restitution payment</u> contribution shall be triple the required amount, pursuant to the formula described in Section 656.1206(h)656.1206(g)(14).

1

2

3

4

5

6

7

8

9

10

11

12

13

14

15

16

17

18

19

20

21

22

23

24

25

26

27

28

29

30

31

Tree Removal in Violation of Permit. When (2) - (3)there has been a permit issued for the proposed work. any property owner, permit holder, or contractor who removes more coliper diameter breast height (DBH) inches than the number of caliper DBH inches approved in their permit as identified in the final landscape inspection is required to pay triple the required amount as restitution payment for those caliper DBH inches that were not permitted pursuant the formula described in Section to 656.1206(h) 656.1206(g) (14).

(3) (4) Clearcutting acreage without a Permit. If the site has been cleared and the trees have been removed from the site so that the Chief is unable to determine with reasonable certainty the number of protected trees removed in violation of this Subpart, the violation shall be corrected by making a contribution restitution payment to the Tree Protection and Related Expenses Trust Fund equal to \$50,000 per acre, or fraction thereof per each acre, of land cleared, which fine shall be assessed by the Chief. In the event the Chief assesses such a fine, the Chief shall provide the following information in

5

the Notice of ViolationAssessment of Fine, pursuant to subsection (a), _____to the property owner: the amount of acres presumed to be impacted by the site clearing without a permit, the total fine assessed, and any other information or documents the Chief relied upon to calculate the fine ("preliminary assessment of fine"). The property owner shall have the ability to appeal the preliminary assessment of fine as follows:

1

2

3

4

5

6

7

8

9

10

11

12

13

14

15

16

17

18

19

20

21

22

23

24

25

26

27

28

29

30

31

(i) The property owner has the burden of proving the preliminary assessment of fine should be reduced. The property owner shall have 30 days from the receipt of the Notice of Violation to dispute the assessment. The notice of dispute shall be in writing and sent to the Chief via electronic mail and by either hand delivery or certified mail, and contain the following information (if applicable): evidence of the species of trees removed, the total caliper inches removed, the application of any exception or exemption to the trees remeved as provided for in this Part, and any other relevant information used to dispute the preliminary assessment of fine. All evidence relied upon-to-support the dispute, including expert analysis and geographical data, shall also be provided in the notice of dispute.

(ii) The Chief shall have 30 days to respond to the notice of dispute. The response shall be in writing and shall be sent to the property owner, or his agent, via electronic mail and either hand delivery or certified mail, and shall provide the Final Assessment of Fine based on one of the following determinations: (1) the Chief rejects the basis for the notice of dispute and applies the preliminary assessment of fine as the Final Assessment of Fine; or (2) the Chief accepts all or a portion of the notice of dispute and adjusts the preliminary assessment of the fine, an explanation of the adjustment shall be provided. When the Chief accepts all or a portion of the notice of dispute, the minimum contribution shall be \$5000 for each acre plus twice the contribution amount required for those caliper inches that were removed pursuant to the formula described in Section 656.1206(h)(14).

> (iii) Planning Commission pursuant to the provisions of Section 656.135. For the purposes of this subsection, the use of the term "Director" shall mean "Chief" and "written interpretation" shall mean "Final Assessment of Fine" as such terms are used in Section 656.135.

(d) Assessment of Fine.

1

2

3

4

5

6

7

8

9

10

11

12

13

14

15

16

17

18

19

20

21

22

23

24

25

26

27

28

29

30

31

(1) Final Action. (ii) (iv) In the event the property owner does not dispute the preliminary <u>Aassessment</u> of <u>F</u>fine within the 30 days as provided for in <u>subsection (e) (Settlement and Reduction of Fines by</u> <u>the Director), belowsubparagraph (i), the</u> preliminary assessment of fine shall be the Final the Assessment of Fine and shall be deemed the final action of the city City (Final Order) and shall be subjected to no further appealreview.

(5) In the event the contractor responsible for the site elearing in violation of this subpart is different than the property owner, in addition to the penaltics listed in subparagraphs (2) and (3), above, the contractor shall correct the violation by making a contribution to the Tree Protection and Related Expended Trust Fund to compensate for each replacement tree which is not replanted and also be subject to a fine assessed by the <u>chief</u> civil penalty of \$1,000,00 for the first violation, \$2,000.00 for the second violation, and \$3,000.00 for every subsequent violation. Each parcel where the contractor conducts gite digaring work without a permit shall be considered a begarate violation.

1

2

3

4

5

6

7

8

9

10

11

12

13

14

15

16

17

18

19

20

21

22

23

24

25

26

27

28

29

30

31

(26) Payment of Fine. The contribution assessed underAssessment of Fine imposed pursuant to this subsection shall be payable to the Tax Collector within seven days after the non-appealable Final Order is issued or the date the Assessment of Fine becomes a Final Order as outlined above. All amounts received by the City pursuant to this subsection, other than the permit fee described in subsection shall be deposited into (c), above, the Tree Protection and Related Expenses Trust Fund established under Section 111.760, except that the Building and Inspection Division shall receive up to \$1,000 per acre for the enforcement of this subsection. No work shall continue on the site, and no further permits approved, until, as determined by

Ê.	
1	the Director, one or a combination of the following
2	occurs:
3	(i) the tree replanting plan has been approved,
4	(ii) a payment and performance bond in favor of the
5	City for the cost of installation of the
6	replacement trees has been delivered and
7	approved by the Office of General Counsel,
8	(iii) or the contribution restitution payment, or
9	the fine has been collected.
10	(d) Appeals. A person aggrieved by an administrative order,
11	determination or decision of the Chief may appeal the
12	order, determination or decision to the Tree Commission
13	Planning Commission pursuant to the provisions of Section
14	<u>94.106 656.135.</u>
15	
16	(e) Violation and penaltics, A person who violates any
17	provision of this Subpart and fails to correct the
18	violation as provided Acrein shall, upon conviction
19	thereof, be guilty of a class D offense and punished
20	accordingly. A separate offense shall be deemed to have
21	been committed. For each tree removed, damaged or
22	destroyed contrary to the provisions of this Subpart.
23	(f) Judicial remedy. In addition to other remedies and
24	notwithstanding the existence of an adequate remedy at
25	law, the City of Jacksonville may seek injunctive relief
26	in the Circuit Court to enforce the provisions of this
27	Subpart. The City shall be entitled to reasonable
28	attorney's fees and costs, including appellate fees and
29	costs in an action where the City is successful in
30	obtaining affirmative relief.

1	(de) Settlement and Reduction of Assessment of Fines pursuant
2	to Policy criteria. The Chief Director is authorized to
3	review and approve written requests by an affected
4	property owner for settlement and reduction of fines
5	("Request to Reduce Fines") calculated and imposed by the
6	Chief as stated in the Notice of Violation. subject to
7	approval by the Director of the Planning and Development
8	Department. The Chief Director shall make the
. 9	determination on whether to settle fines for less than
10	face value of the Notice of Violation upon the submission
11	of a Request to Reduce Fines by an affected property
12	owner. Approval of settlement and reduction of the finea
13	Request to Reduce Fines shall be based on the policy to
14	be established by the Directoroutlined in subsection XXX,
15	below (the "Policy"). The Policy, once created by the
16	Director and approved by the Mayor, shall be adopted as
17	the official document containing the standards and
	the official document containing the standards and policies used by the Chief to implement this Section and
17	
17 18	policies used by the Chief to implement this Section and
17 18 19	policies used by the Chief to implement this Section and paragraph (h) below. The Policy shall remain in effect
17 18 19 20	policies used by the Chief to implement this Section and paragraph (h) below. The Policy shall remain in effect unless and until revised by the Council. Director, with
17 18 19 20 21	policies used by the Chief to implement this Section and paragraph (h) below. The Policy shall remain in effect unless and until revised by the Council. Director, with approval by the Mayor.
17 18 19 20 21 22	policies used by the Chief to implement this Section and paragraph (h) below. The Policy shall remain in effect unless and until revised by the Council.Director, with approval by the Mayor. (eh) Procedure to request that a fine imposed pursuant to
17 18 19 20 21 22 23 24 25	<pre>policies used by the Chief to implement this Section and paragraph (h) below. The Policy shall remain in effect unless and until revised by the Council.Director, with approval by the Mayor. (eh) Procedure to request that a fine imposed pursuant to Section 656.1208 be settled and reduced ("Request to Reduce Fines"); conditions and criteria, therefore. (1) The owner of a real property against which a fine</pre>
17 18 19 20 21 22 23 24 25 26	<pre>policies used by the Chief to implement this Section and paragraph (h) below. The Policy shall remain in effect unless and until revised by the Council.Director, with approval by the Mayor. (eh) Procedure to request that a fine imposed pursuant to Section 656.1208 be settled and reduced ("Request to Reduce Fines"); conditions and criteria, therefore. (1) The owner of a real property against which a fine has been imposed, by the Chief, pursuant to Section</pre>
17 18 19 20 21 22 23 24 25 26 27	<pre>policies used by the Chief to implement this Section and paragraph (h) below. The Policy shall remain in effect unless and until revised by the Council.Director, with approval by the Mayor. (eh) Procedure to request that a fine imposed pursuant to Section 656.1208 be settled and reduced ("Request to Reduce Fines"); conditions and criteria, therefore. (1) The owner of a real property against which a fine has been imposed, by the Chief, pursuant to Section 656.1208 may apply to the Director of the Planning</pre>
17 18 19 20 21 22 23 24 25 26 27 28	<pre>policies used by the Chief to implement this Section and paragraph (h) below. The Policy shall remain in effect unless and until revised by the Council.Director, with approval by the Mayor. (eh) Procedure to request that a fine imposed pursuant to Section 656.1208 be settled and reduced ("Request to Reduce Fines"); conditions and criteria, therefore. (1) The owner of a real property against which a fine has been imposed, by the Chief, pursuant to Section 656.1208 may apply to the Director of the Planning and Development Department, through the Development</pre>
17 18 19 20 21 22 23 24 25 26 27 28 29	<pre>policies used by the Chief to implement this Section and paragraph (h) below. The Policy shall remain in effect unless and until revised by the Council.Director, with approval by the Mayor. (eh) Procedure to request that a fine imposed pursuant to Section 656.1208 be settled and reduced ("Request to Reduce Fines"); conditions and criteria, therefore. (1) The owner of a real property against which a fine has been imposed, by the Chief, pursuant to Section 656.1208 may apply to the Director of the Planning and Development Department, through the Development Services Division, for a settlement and reduction of</pre>
17 18 19 20 21 22 23 24 25 26 27 28	<pre>policies used by the Chief to implement this Section and paragraph (h) below. The Policy shall remain in effect unless and until revised by the Council.Director, with approval by the Mayor. (eh) Procedure to request that a fine imposed pursuant to Section 656.1208 be settled and reduced ("Request to Reduce Fines"); conditions and criteria, therefore. (1) The owner of a real property against which a fine has been imposed, by the Chief, pursuant to Section 656.1208 may apply to the Director of the Planning and Development Department, through the Development</pre>

1	to establish the forms and procedures necessary for
2	an application to be considered. No such application
3	shall be forwarded to the Chief Director for
4	consideration hereunder until the applicant has
5	complied with the following:
6	(i) All ad valorem property taxes, special
7	assessments, city utility charges and other
8	government-imposed liens against the subject
9	property are paid in full;
10	(ii) All violations have been conrected under
11	required permits and notices of violations
12	issued, therefore.
13	(2) The Chief Director shall utilize the following
14	standards and criteria set forth in the Policy in
15	making all determinations whether to approve or deny
16	a request for settlement and reduction of a
17	fineRequest for Reduction of Fines imposed pursuant
18	to this SectionSubpart.
19	
20	(INSERT E. CAVIN'S CRITERIA HERE]
21	
22	(3) The balance of anyAny reduced fine imposed pursuant
23	to this Section that is settled and reduced by the
24	Chief shall be paid in such terms into the Tree
25	Protection and Related Expenses Trust Fund as
26	approved by the Director of the Planning and
27	Development Department and the Finance Director.
28	(f) Appeal to the Jacksonville Tree Commission. Any affected
29	property owner may appeal a decision by the Director on a
30	Request for Reduction of Fines may appeal such decision

1		to the Jacksonville Tree Commission pursuant to Sec.
2		94.106, Ordinance Code.
3	(g)	Violation and penalties. A person who violates any
4		provision of this Subpart and fails to correct the
5		violation as provided herein shall, upon conviction
6		thereof, be guilty of a class D offense and punished
7		accordingly. A separate offense shall be deemed to have
8		been committed for each tree removed, damaged or
9		destroyed contrary to the provisions of this Subpart.
10	<u>(h)</u>	Judicial remedy. In addition to other remedies and
11		notwithstanding the existence of an adequate remedy at
12		
		law, the City of Jacksonville may seek injunctive relief
13		law, the City of Jacksonville may seek injunctive relief in the Circuit Court to enforce the provisions of this
13		in the Circuit Court to enforce the provisions of this
13 14		in the Circuit Court to enforce the provisions of this Subpart. The City shall be entitled to reasonable
13 14 15		in the Circuit Court to enforce the provisions of this Subpart. The City shall be entitled to reasonable attorney's fees and costs, including appellate fees and

Codification Instructions. The Codifier and Section 2. 19 the Office of General Counsel are authorized to make all chapter 20 and division "tables of contents" consistent with the changes set 21 forth herein. Such editorial changes and any others necessary to 22 make the Ordinance Code consistent with the intent of this 23 24 legislation are approved and directed herein, and changes to the 25 Ordinance Code shall be made forthwith and when inconsistencies are 26 discovered.

27 Section 3. Effective Date. This Ordinance shall become 28 effective upon signature by the Mayor or upon becoming effective 29 without the Mayor's signature.

30

31 Form Approved:

1	
1	
2	
3	Office of General Counsel
4	Legislation prepared by: Cherry S. Pollock
5	GC-#1543003-v5-Becton - Amending Part 12 010423 (Exhibit to legislation).docGC-#1543003-v1-
5 6	CC-11543003-v5-Exector - Amending Part 12 010423 (Exhibit to legislation).doc90-41443003-v1-

(H)	
Violation Number:	
Violation Address:	 _
Property Owner Name:	

1 Violator's knowledge of requirements

- 0 Extensive experience, including former contractor or other profession associated with permitting or the tree ordinance
- 1 The owner's intent was to sell or develop the property
- 2 The owner did not intend to sell or further develop the property
- 3 New owner did not cause the violation, the previous owner did
- 4 No previous experience with city permitting or tree ordinance

Score Percent reduction 0%

2 Status of permit

- a. Civil plans required
 - 0 No record of permit or discussions with permittee
 - 1 Civil plans submitted, not reviewed
 - 2 Civil plans approved, no site work permit application submitted
 - 3 Civil plans approved, site work permit under review
 - 4 Civil plans approved, site work permit approved pending payment

Score Percent reduction

b. Civil plans not required

- 0 No record of permit or discussions with permittee
- 1 Site work permit application submitted and returned for corrections
- 2 Site work permit application in review
- 3 Site work permit application revised and resubmitted
- 4 Permit was reviewed and approved pending payment

Score 0 Percent reduction 0%

3 Amount of tree canopy lost compared to lot size (inches per acre)

0 > 1200 1 865-1200 2 289-864 3 24-288 4 0-24

Percent	Score reduction	0%
4 Violator's cooperation to provide information and willingness to resolve issue		
0 Owner did not offer any assistance in the investigation		
1		
2 3		
5 4 Owner was fully cooperative with the investigation		
	Score	
Percent	reduction	0%
5 Percent fine is to property value		
0 0-20%		
1 20-40%		
2 40-60%		
3 60-80% 4 80-100%		
4 80-100%		
	Score	
Percent	reduction	0%
Original Fine:		
Total percent reduction from the five above categories:		0%
Adjusted Fine:	\$ \$	-
If adjusted fine is less than 10% of original fine, then	\$	-
Per Ordinance, under no circumstances should the adjusted fine be less than		

Per Ordinance, under no circumstances should the adjusted fine be less than 10% of the orinal fine

Introduced by Council Member Becton:

1

2

3

4

5

6

7

8

9

10

11

12

13

14

15

16

17

18

19

20

21

22

23

24

25

26

27

30

31

ORDINANCE 2023-

ORDINANCE CONCERNING CHAPTER 94 (TREE AN COMMISSION), ORDINANCE CODE; AMENDING SECTION 94.105 (PURPOSE) TO CREATE AND ADD A NEW SUBSECTION (E) TO INCLUDE HEARING QUASI-JUDICIAL APPEALS FROM NOTICES OF VIOLATIONS UNDER SECTION 656.1208, ORDINANCE CODE AND SECTION 94.106 (DUTIES), ORDINANCE CODE, TO CREATE AND ADD А NEW SUBSECTION (L) AUTHORIZING THE TREE COMMISSION AS THE APPROPRIATE FORUM FOR APPEALS OF NOTICES OF VIOLATIONS UNDER SUBPART BPART 12 (LANDSCAPE AND TREE PROTECTION REGULATIONS), ORDINANCE CODE; PROVIDING FOR CODIFICATION INSTRUCTIONS; PROVIDING AN EFFECTIVE DATE.

BE IT ORDAINED by the Council of the City of Jacksonville: Section 1. Amending Section 94.106 (Duties), Chapter 94 (Tree Commission), Ordinance Code. Section 94.106 (Duties), Chapter 94 (Zoning Code), Ordinance Code, is hereby amended to read as follows:

CHAPTER 94 - TREE COMMISSION

* * *

Sec. 94.106. - Duties.

In implementing the purposes under this chapter, the Commission shall have the following duties:

* * *

(l) Appeals.

1	(A)	Any adversely affected property owner may appeal the
2		Notice of Violations issued by decision of the Chief
3		of Development Services DivisionDirector of the
4		Planning and Development Department pursuant to
5		Section 656.1208(f), Ordinance Code, regarding a
6		Request to Reduce Assessment of Fines regarding a
7		Notice of Violation of Part 12 (Landscape and Tree
8		Protection Regulations) of Chapter 656 (Zoning
9		Code) by filing a Notice of Appeal of the director's
10		Decision on the Request to Reduce Fines ("Notice of
11		Appeal") with the Office of General Counsel and the
12		Tree Commission staff person responsible for Tree
13		Commission notices and minutes within 30 days of the
14		date of the Chief's Director'sNotice of Violation
15		written decision on the Request to Reduce Fines.
16	(B)	The property owner's Notice of Appeal shall contain
17		evidence of the species of trees removed, the
18	1	application of any exception or exemption to the
19		trees removed as provided for in Part 12, Landscape
20		and Tree Regulation, and any other relevant
21		information used to dispute the Notice of Violation
22		and Assessment of Fines including expert analysis
23		and geographical data.
24	<u>(B)</u>	The Director of Public Works shall set the matter
25		for a hearing before the Commission within 45 days
26		of the date of the Notice of Appeal, unless
27		otherwise extended by agreement of the Director and
28		the appellant.
29	<u>(C)</u>	The sole issue to be determined by the Commission is
30		whether the Director's decision on the Request to
31		Reduce Fines is "clearly erroneous."

\$

(C) The Commission shall issue a written decision 1 2 concerning the appeal, which written decision shall 3 be deemed to be the final decision of the City, and may be appealed by any person with standing under 4 state law by common law certiorari in the circuit 5 6 court. 7 Section 2. Codification Instructions. The Codifier and 8 the Office of General Counsel are authorized to make all chapter 9 10 and division "tables of contents" consistent with the changes set forth herein. Such editorial changes and any others necessary to 11 12 make the Ordinance Code consistent with the intent of this legislation are approved and directed herein, and changes to the 13 Ordinance Code shall be made forthwith and when inconsistencies are 14 15 discovered. This Ordinance shall become Effective Date. 16 Section 3. effective upon signature by the Mayor or upon becoming effective 17 without the Mayor's signature. 18 19 20 Form Approved: 21 22 23 Office of General Counsel Legislation prepared by: Cherry S. Pollock & Susan Grandin 24 25 GC-#1543001-v3-Becton - Amending Chapter 94 010523 (Exhibit to legislation), docGC-#1543001-v1-26 Beeton - Amending Chapter 94 010523 (Exhibit 3 to legislation).doe

Jacksonville Tree Commission

Wednesday April 19, 2023 – 9:30 AM Ed Ball Building, 10th Floor, Conference Room 5 and Zoom

Commissioners:	Chris Flagg, Chair Curtis Hart, Vice Chair Ron Salem Steve Long Susan Fraser	Advisors:	Susan Grandin Justin Gearhart Jose Regueiro
	Rhodes Robinson	Staff:	Cindy Chism

AGENDA

Order of Agenda is Subject to Change

- 1. Call to Order Chair
- 2. Roll Call and Verification of Quorum Cindy Chism
- 3. Submittal of Speaker's Cards Chair
 - a) A raised hand icon as well as waving at the screen will be acknowledged by Chair or Ms. Chism.
 - **b)** For those attending in person, paper speakers' cards will be available.

4. Action Items:

- a) Approval of Minutes from February 15, 2023 meeting Chair
- b) Approval of Urban Forestry Master Plan Meeting Minutes from March 16, 2023 Chair
- c) Proposed Level 2 Project(s)
 - i. Price Park HOA Tree Planting Project (Attachment A)– Justin Gearhart
 - 1. Presentation
 - 2. Public Comment
 - 3. Vote
 - ii. Amelia View Phase 2 Tree Planting Project (Attachment B) Justin Gearhart
 - 1. Presentation
 - 2. Public Comment
 - 3. Vote

- iii. Northwest Parks Tree Planting Project (Attachment C) Kathleen McGovern
 - 1. Presentation
 - 2. Public Comment
 - 3. Vote

5. Old Business

- a) Strategic Planning Subcommittees (Attachment G)
 - i. Urban Forestry Master Plan (Strategy #3) Susan Fraser
 - ii. Commission's Planting Priorities (Strategy #5) -
 - iii. Landscape Ordinance Review (Strategy #9) Susan Grandin/Curtis Hart
- **b)** Commission's Palm Tree Ordinance Revision Susan Grandin

6. New Business

a) CM Becton Legislation – Cherry Pollock, Assistant General Counsel

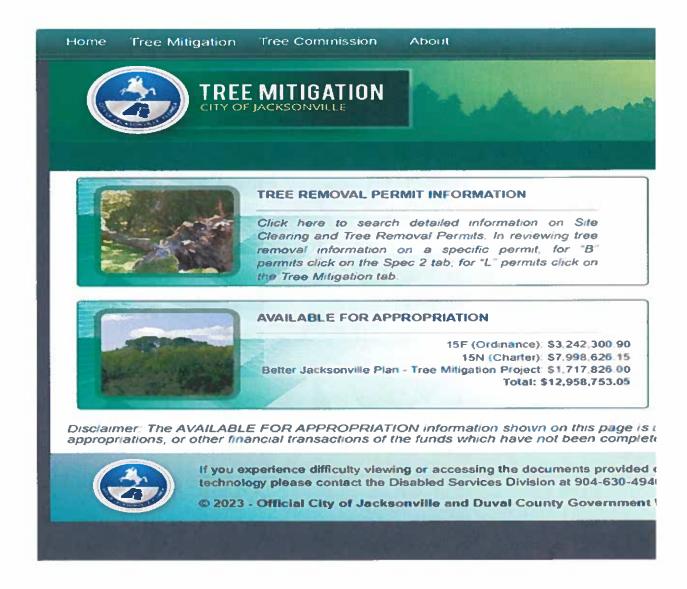
7. | Reports:

- a) Financial Report for Ordinance Tree Fund (15304), Charter Tree Fund (15305) and BJP (Attachment D) Jose Regueiro
- b) Fund Status of 630-CITY, Remove & Replace and Level 2 Programs (Attachment E) Justin Gearhart
- c) Status of Level 2 Tree Projects (Attachment F) Justin Gearhart
- d) Parks Department Project Update Kathleen McGovern/Jill Enz

8. Public Comment:

9. Adjournment – the next meeting is scheduled for Wednesday, May 17th as a Hybrid/Zoom meeting in Ed Ball Building, 10th Floor, Public Works Office, conference room 5.

As of 3/1/2023



City of Jacksonville Tree Commission Financials Combined Balance Sheet February 28, 2023

Cash	33,575,757.58	
Accounts Payable	7	
Fund Balance		
Beginning Fund Balance	(30,070,515.04)	
YTD Gain\Loss	(3,505,242.54)	
Adjusted Fund Balance	(33,575,757.58)	
Available Balance Calculation		
Cash	33,575,757.58	Bank Funds
Less:		
AP	-	Accounts Payable
Funds Available	19,805,913.82	Appropriated Funds by City Council
Encumbrances (Open POs)	2,241,560.09	Appropriated and Allocated
Sub-Total Adjustments	22,047,473.91	
	11 530 303 67	
Unappropriated/Unallocated	11,528,283.67	
Appropriated/Unallocated *	1,717,826.00	Better Jacksonville Plan **
which great and greater	1,717,020.00	
Total Unallocated Funds	13,246,109.67	

* Better Jacksonville Funds are not in Ordinance or Charter Funds. Therefore, the Tree Commission cannot re-appropriate those funds.

** Better Jacksonville dollars are budgeted to See Activities/Projects Sheet

City of Jacksonville Tree Commission Financials Combined Statement of Activity February 28, 2023

	Actuals		Budget	
	28-Feb	YTD		
Revenues	· · · · ·			
Ordinance appropriation			520,768.00	
Tree Mitigation Funds - Article 25	51,375.00	263,241.00		
Investment Pool Earnings	75,823.09	140,578.14		
Contributions From Private Sources	396,741.63	1,649,096.43		
Transfer from fund balance	-	3,298,969.79		
Contribution-Loss Deductible	2	10,323.60		
Total	523,939.72	5,362,208.96	520,768.00	
Expenses				
Summarized expenses	325,731.67	1,824,698.99 *	23,818,386.95	
Net	198,208.05	3,537,509.97	(23,297,618.95)	

* Budget is compomprised of current year budget and prior year carry forward.

City of Jacksonville Tree Commission Ordinance - 15304 - Tree Protection & Related Expenditures Balance Sheet February 28, 2023

Equity in Pooled Cash	25,496,088.86
Accounts Payable	
Fund Balance	
Beginning Fund Balance	(22,275,797.75)
YTD Gain\Loss	(3,220,291.11)
Adjusted Fund Balance	(25,496,088.86)
Available Balance Calculation	
Cash	25,496,088.86
Less: AP	-
Funds Available(Budget)	19,805,913.82
Encumbrances (Open POs)	2,241,560.09
Sub-Total Adjustments	22,047,473.91
Unappropriated/Unallocated	3,448,614.95

City of Jacksonville Tree Commission Ordinance - 15304 - Tree Protection & Related Expenditures Statement of Activity February 28, 2023

	28-Feb	YTD	Budget
Revenues			
Ordinance appropriation			520,768.00
Tree Mitigation Funds - Article 25	-	10,557.00	
Investment Pool Earnings	58,371.46	108,310.71	
Contributions From Private Sources			
	379,290.00	1,616,829.00	
Contribution-Loss Deductible	1,087.20	10,323.60	
Transfer from fund balance	4	3,298,969.79	
Total Revenue	438,748.66	5,044,990.10	520,768.00
Expenses			
Expenses *	325,731.67	1,824,698.99	23,818,386.95
Net	113,016.99	3,220,291.11	(23,297,618.95)
* Budget is compomprised of current year budget and			

prior year carry forward.

City of Jacksonville Tree Commission Charter - 15305- Tree Mitigation & Related Expenditures Balance Sheet February 28, 2023

Equity in Pooled Cash	8,079,668.72
Accounts Payable	
Fund Balance Begining Fund Balance 10/1/22 YTD Gain\Loss Adjusted Fund Balance	(7,794,717.29) (284,951.43) (8,079,668.72)
Available Balance Calculation Cash Less: AP	8,079,668.72
Funds Available Encumbrances (Open POs) Sub-total	
Unappropriated/Unallocated	8,079,668.72

City of Jacksonville Tree Commission Charter - 15305- Tree Mitigation & Related Expenditures Statement of Activity February 28, 2023

	Actua	ls	Budget
	28-Feb	YTD	
Revenues			1
Tree Mitigation Funds - Article 25	51,375.00	252,684.00	
Investment Pool Earnings	17,451.63	32,267.43	
	68,826.63	284,951.43	
Expenses			
	P .	-	-
Net	68,826.63	284,951.43	

Page

Ledger COJ PL - Modified Accrual

Fund 15304 Tree Protection & Related Expenditures

Account	Description	Beginning Balance	Debits	Credits	Ending Balance
		(USD)	(USD)	(USD)	(USD)
104001	Equity in Pooled Cash Account	26,546,734.92	607,710.34	444,053.59	26,710,391.67
104201	Cash - JP Accounts Payable	0.00	0.00	93,354.00	-93,354.00
104206	Cash - JP General Deposit	0.00	2,983,939.70	3,292,451.54	-308,511.84
104299	Bank Clearing	0.00	3,343,355.54	3,736,831.40	-393,475.86
104998	Zero Invoice Clearing	0.00	0.00	2,077.50	-2,077.50
104999	Cash Clearing	-459,333.61	42,450.00	0.00	-416,883.61
201101	Vouchers Payable Account	-429,154.56	30,427,658.46	29,998,503.90	0.00
202137	Accounts Payable - 202991	-82,042.05	82,042.05	0.00	0.00
216101	Accrued Payroll Payable	-1,437.16	1,437.16	0.00	0.00
243101	Fund Balance - Reserve for Encumbrances	0.00	83,501.32	83,501.32	0.00
284101	Fund Balance - Unassigned Account	-25,574,767.54	3,298,969.79	0.00	-22,275,797.75
					-3,220,291.11
					-25,496,088.86
343750	Tree Miligation Funds - Article 25	0.00	0.00	10,557.00	-10,557.00
361101	Investment Pool Earnings	0.00	0.00	108.310.71	-108,310.71
366020	Contributions From Private Sources	0.00	87,504.00	1,704,333.00	
369400	Contribution-Loss Deductible	0.00	0.00	10,323.60	-10,323.60
389010	Transfer From Fund Balance	0.00	0.00	3,298,969.79	-3,298,969.79
512010	Permanent and Probationary Salaries	0.00	26,282.17	1,268.02	25,014.15
515100	Lump Sum Payment - Not Pensionable	0.00	2,500.00	2,500.00	0.00
521020	Medicare Tax	0.00	391.04	16.97	374.07
522070	Disability Trust Fund-ER	0.00	78.89	3.81	75.08
522130	GEPP Defined Contribution DC-ER	0.00	3,075.02	148.36	2,926.66
523010	Group Dental Plan	0.00	75.00	0.00	75.00
523030	Group Life Insurance	0.00	37.26	0.00	37.26
523040	Group Hospitalization Insurance	0.00	4,383.10	0.00	4,383.10
524001	City Employees Worker's Compensation	0.00	1,145.00	0.00	1,145.00
545020	General Liability Insurance	0.00	106.68	0.00	106.68
549006	Trust Fund Authorized Expenditures	0.00	16,385,263.46	14,594,841.47	1,790,421.99
549032	Clothing, Clean, Shoe Transfer Allow	0.00	140.00	0.00	140.00
-			1		1,824,698.99
Total for Fu	nd 15304 Tree Protection & Related Expenditures	0.00	57,382,045.98	57,382,045.98	-3,220,291.11
			z		

3/9/23 4:06 PM 1 of 1

Ledger COJ PL - Modified Accrual

Fund 15305 Tree Mitigation & Related Expense

Account	Description	Beginning Balance	Debits	Credits	Ending Balance
		(USD)	(USD)	(USD)	(USD)
104001	Equity in Pooled Cash Account	7,794,717.29	64,042.43	0.00	7,858,759.72
104201	Cash - JP Accounts Payable	0.00	0.00	1,785.00	-1,785.00
104206	Cash - JP General Deposit	0.00	222,694.00	0.00	222,694.00
104299	Bank Clearing	0.00	1,785.00	1,785.00	0.00
201101	Vouchers Payable Account	0.00	1,785.00	1,785.00	0.00
284101	Fund Balance - Unassigned Account	-7,794,717.29	0.00	0.00	-7,794,717.29
					-284,951.43
					-8,079,668.72
343750	Tree Mitigation Funds - Article 25	0.00	1,785.00	254,469.00	-252,684.00
361101	Investment Pool Earnings	0.00	0.00	32,267.43	-32,267.43
Total fe	or Fund 15305 Tree Mitigation & Related Expense	0.00	292,091.43	292,091.43	-284,951.43

End of Report

9 of 11

Review Budgetary Control Balances

Done >

Saved Seerch

Control Budget COJ Detail Budget

>

Budget Balances

Veen + 20	🔽 🛒 Detach 📄 Wrap		Transfer Bodget 🖛 💴											
×														
Fund	Center	Account	Project	Activity	Interfund	Budget Period	Initial Budget	Budget Adjustments	Total Budget	Obligations	Other Consumption	Expenditures	Total Consumption	Funds Available Amount
15304	151004	\$49006	000000	00000189	0000	04-22	00.0	6.593.80	0159380	00.0	0 00 0	000	0 00	08 593 80
15304	151004	549006	000000	00000275	00000	04-22	00.0	884 25	884 25	0.00	0 00	00.0	0 00	884 25
15304	151004	549006	000000	00000378	00000	04-22	00 0	589.171.26	589,171 26	240,010,73	0 00	83,066.02	323,076 75	266.094 51
15304	151004	549008	00000	00000429	00000	Oct-22	00 0	92.243 50	92,243 50	00-0	00.0	00.00	0 00	92,243 50
15304	151004	549006	00000	00000541	00000	04-22	00 0	18.502 90	18,592 90	8,309-90	0 00	00 0	8.309.90	10.283 00
15304	151004	549006	000000	00000651	00000	0ct-22	000	8.724 53	8.724 53	0 00	0.00	000	0.00	8.724 53
10051	151004	549006	000000	00000744	00000	04:22	000	9,155 68	9,155.68	0 00	00 0	0 00	0 00	9,155 68
15304	151004	549006	000000	00001035	00000	06-22	0 00	74,601.00	74,601.00	0 00	00.0	0 00	0 00	74,601.00
15304	151004	549006	000000	00001036	00000	061-22	0 00	211,446.84	211,446.84	0 0	000	00.0	00.00	211.446.84
15304	151004	549006	000000	51110000	00000	0d-22	0 00	10,941,577 32	10,941,577 32	1 536,353 87	0.00	88,346 28	1.624.700.15	9.316.877 17
10251	151004	549006	00000	00001316	00000	0d-22	00 0	153,794 99	153,794 99	13.556 37	0.00	00 0	13.556 37	140.238 62
15304	151004	549006	000000	00001606	00000	04-22	000	12,837 40	12,837 40	4 155 00	000	-2.077 50	2 077 50	10.759 90
Total							520,768.00	23,297,618.95	23,818,386.95	2.241,560.09	000	1.770,913,04	4.012,473,13	19,805,913.82

City of Jacksonville Tree Commission Activity/Project Status as of Feb-23

		Budget			Funds Available
		Feb-23	Feb-23	Feb-23	Feb-23
151004-PWOD Tree Mitigation & Related Expenses - Conservation and Resource Manag	00000189-5Th & Cleveland Ash Site Tree Planting	6,593.80			6,593.80
151004 PWOD Tree Mitigation & Related Expenses - Conservation and Resource Manag	00000275-Brown's Dump Ash Site Tree Planting	884.25	4	*	884.25
151004-PWOD Tree Mitigation & Related Expenses - Conservation and Resource Manag	00000378-County-Wide Tree Prog-Remove - Replace	4,589,171 26	265,649,99	109,695.21	4,213,826.06
151004-PWOD Tree Mitigation & Related Expenses - Conservation and Resource Manag	00000429-Duval County School Board Property	92,243,50	1	a.	92,243.50
151004-PWOD Tree Mitigation & Related Expenses - Conservation and Resource Manag	00000541-Hammond Blvd Project	18,592.90	×.	8,309.90	10,283.00
151004-PWOD Tree Mitigation & Related Expenses - Conservation and Resource Manag	00000604-Intersec, Bridge, Misc 09-10 Landscaping	18,467.68			18,467.68
151004-PWOD Tree Mitigation & Related Expenses - Conservation and Resource Manag	00000651-King St Planting College To Park	8,724.53		*	8,724.53
151004-PWOD Tree Mitigation & Related Expenses - Conservation and Resource Manag	00000744-North Main Street Landscaping	9,155.68		•	9,155.68
151004-PWOD Tree Mitigation & Related Expenses - Conservation and Resource Manag	00000982-Tree Protection & Related Expenses	2,294.73		4	2,294.73
151004-PWOD Tree Mitigation & Related Expenses - Conservation and Resource Manag	00001035-Mandarin Road Tree Planting	74,601.00		£	74,601.00
151004-PWOD Tree Mitigation & Related Expenses - Conservation and Resource Manag	00001036-Springfield Preservation Tree Planting	211,446.84		4	211,446.84
151004-PWOD Tree Mitigation & Related Expenses - Conservation and Resource Manag	00001315-Level 2 Tree Planting Program	10,941,577,32	1,027,754.11	1,089,725.14	8,824,098.07
151004-PWOD Tree Mitigation & Related Expenses - Conservation and Resource Manag	00001316-Moncrief Rd Beautification Project	153,794.99	13,556.37	•	140,238.62
151004 PWOD Tree Mitigation & Related Expenses - Conservation and Resource Manag	00001345-District 8 Tree Planting				24
151004 PWOD Tree Mitigation & Related Expenses - Conservation and Resource Manag	00001606-Sulzbacher Village Level 3 Tree Planting	12,837.40	2,077,50		10,759.90
151004-PWOD Tree Mitigation & Related Expenses - Conservation and Resource Manag	00001607-Hugenot Park Level 3 Tree Planting	72,207,20		4	72,207.20
151004-PWOD Tree Mit gation & Related Expenses - Conservation and Resource Manag	00001623-Level 3 Tree Planting Program	1,715,092.62	151,952,50	1,850.62	1,561,289.50
		17,927,685.70	1,460,990.47	1,209,580.87	15,257,114.36
151016-PWOD Forrest Street Ash Site Tree Planting - Conservation and Resource Mg	0000000-No Activity	5,994.50	1		5,994.50
	All Activity Values	5,994.50			5,994.50
151132-PWOD County-Wide Tree Prog Active Parks - Conservation and Resource Manag	00000000-No Activity	532,545.04		10	532,545.04
151135-PWOD County-Wide Tree Prog-Preservation Parks - Conservation and Resource	0000000-No Activity	514,854.00			514,854.00
	All Activity Values	514,854.00	1		514,854.00
				10 11 100	
154006-PWML Tree Maintenance - Other Physical Environment	0000000-No Activity	17.116/75	9,236.04	4//,541.05	21 154 12 21 154 12
	All Activity values	17'116'/70	2,230.04	CO T+C //+	77"467"74
154007-PWML 630-City Tree Planting Prog - Other Physical Environment	0000000-No Activity	3,277,964.12	771333.58	83791.12	2422839.42
	All Activity Values	3,277,964.12	771,333.58	83,791 12	2,422,839,42
154008 PWML Patton Rd And Beach Blvd Tree Planting Conservation and Resource M	00000000-No Activity		1		
	All Activity Values				
154009-PWML Zoo Landscaping Asian Exhibit - Conservation and Resource Management	0000000-No Activity	1,031,432.38	*	•	1,031,432.38
	All Activity Values	1,031,432.38			1,031,432.38
191015-1X5F Conservation and Resource Management	00000000-No Activity	2			
	All Activity Values				1947
		23.818.386.95	2.241.560.09	1.770.913.04	19.805.913.82
Better Jacksonville Plan					
artisto Riston M. Litz Mitatio Pariston - Danad and Second Readiation	CODARD Trans Additional Designation	00 210 212 1	2	2	1 717 076 00

Jacksonville Tree Commission Wednesday April 19, 2023 – 9:30 AM Approved May 17, 2023 Via Zoom Platform & In Person

Commissioners	Chris Flagg, Chair	Staff:	Cindy Chism
Present:	Curtis Hart, Vice Chair		
	Susan Fraser	Public:	Scott Sauder, JEA
	Steve Long		Tracey Arpen, Scenic Jax
	Ron Salem		Mike Zaffaroni, Liberty Landscape
			Paul Davis, COJ
			John November, Public Trust
Advisors:	Susan Grandin, OGC		Jill Enz, COJ
	Justin Gearhart, City Arborist		Ellyn Cavin, COJ
	Jose Regueiro, Accounting		Jameka Smith, COJ
			Kathleen McGovern, COJ
			Lisa Grubba, Greenscape
			Nancy Powell, Scenic Jax
			Jennifer Grable, COJ
			Dave McDaniel, COJ
			Nikki Evans, COJ
			Joe Johnson, COJ
			Aaron Hallett, COJ
			Sasha Pulovich, Greenway
			J.D. Nixon, Greenway

- 1. Call to Order Chair
- 2. Roll Call and Verification of Quorum Cindy Chism
- 3. Submittal of Speaker's Cards Chair
 - a) A raised hand icon as well as waving at the screen will be acknowledged by Chair or Ms. Chism.
 - b) For those attending in person, paper speakers' cards are available.

4. Action Items:

- a) Approval of Minutes from February 15, 2023 Meeting Chair
 - i. Motion made by Mr. Hart, seconded by Mr. Long to approve the minutes, none opposed, motion passed.
- b) Approval of Urban Forestry Master Plan Meeting Minutes from March 16, 2023 meeting Chair
 - i. Motion made by Ms. Fraser, seconded by Mr. Hart to approve the minutes, none opposed, motion passed.
- c) Proposed Level 2 Project(s)
 - i. Price Park HOA Tree Planting Project (Attachment A) Justin Gearhart

- 1. Presentation This is in District 6 and is a smaller project. It was initially submitted as 630-CITY requests but was changed to level 2 because of the various locations of the requests.
- 2. Public Comment Mr. Long pointed out this neighborhood is 2-3 years old; trees should have been included in the original design when it was built. It's a shame we are planting trees in a brand-new neighborhood. Mr. Gearhart agreed; the HOA board was surprised as well. Mr. Hart pointed out that the City should have said, when the plans were presented, where trees should be planted. Ms. Fraser wondered if the Ordinance allowed for the Tree Mitigation money to provide trees at the time the developer is planting them? Mr. Arpen asked if the spacing between the trees could be added. Mr. Gearhart agreed it would be added to the description.
- 3. Vote Mr. Hart made a motion to approve the project, seconded by Ms. Fraser, none opposed, motion carried.
- ii. Amelia View Phase 2 Tree Planting Project (Attachment B) Justin Gearhart
 - 1. Presentation There was a previous project which was quite successful. The HOA requested additional trees.
 - 2. Public Comment –
 - 3. Vote Mr. Hart made a motion to approve the project, seconded by Mr. Long, none opposed, motion carried.
- iii. Northwest Parks Tree Planting Project (Attachment C) Kathleen McGovern
 - Presentation This project is 15 parks on the northwest side of town. These projects were requested from various entities, residential requests, Duval Soil & Water Conservation, Council Member Requests, Northshore Association and multiple requests from the Parks Department Director.
 - i. Most of the requests involved providing more shade but we also had an issue we were trying to address to define the perimeters of the parks to deter people from driving into them. We used larger trees to give a substantial border to illustrate this is for pedestrians, not vehicles.
 - Ms. Fraser pointed out that when Gold Star Highway project was done, the Commission took the position that 3" trees would be the standard. Most of the trees on this project are 4". We need to be consistent in what the policy is; is it our position as the Tree Commission that the standard is 3" and then next year it's a 4" and that's an investment we want to make and if there is an outstanding reason for a larger tree we'll consider it. Mr. Hart added we have always set the 3" parameters but Ms. McGovern has given the reason for the 4" trees to block noise, etc. Ms. Fraser pointed out that many of those trees are not perimeter trees.
 - iii. Ms. McGovern replied that recently we have done projects in Hannah Park and Northbank Riverwalk and used 4" trees. In my experience, the survivability of the tree is based more on the quality of the tree planted, whether it's been hardened off and the care it receives after planting. The contracts require these things as well as the tree be Florida Fancy. Ms. Fraser responded that it's not the survivability of the tree which is in question, a warranty on a 4"

tree is more than the warranty on a 3" tree, if a 3" tree is planted it will also survive given all the care it is given and the cost of a 3" tree is less than in a year we get the growth. It's more about the investment, the 3" is our position, outside some extraordinary explanation, perimeter explanation that larger is not an investment we need to make. Ms. McGovern suggested not limiting the tree selection, leave it to the Arborist who is designing the project.

- iv. Mr. Long agreed we should get as much bang for our buck as we can, so as many trees as we can get planted. When it makes sense in the Arborists' opinion, we should rely on their expertise for the size of the tree. Yes they provide shade but they are also helping change the areas where these trees will make a huge difference. We want to get as much for our money as we can but when you give us a good explanation of why we should use that larger tree, we should rely on the expertise.
- Public Comment Mr. Zaffaroni added it would be a mistake to have a blanket number for new tree caliper. There are tree species which have a large difference between the sizes, in addition availability can be an issue. While it's a good idea to have a standard or preference, the site, the overall cost and what the goal is are all criteria to be considered.
- 3. Vote Mr. Hart made a motion to approve the project, seconded by Mr. Long, none opposed, motion carried.

5. Old Business

- a) Strategic Planning Subcommittees (Attachment G) Commissioners please select a subcommittee to be chair of and make your selection known to Ms. Chism
 - i. Urban Forestry Master Plan (Strategy #3) Susan Fraser
 - There was a very robust discussion at the first meeting. Some ideas and a consensus was discussed to determine what the Urban Forestry Master Plan would do for the City should we get it funded and implemented. The next meeting is Thursday, April 20th. This committee will determine a scope of work for an Urban Forestry Master Plan, both what's typical in the industry and does Jacksonville need all those components, or other components.
 - ii. Commission's Planting Priorities (Strategy #5) This subcommittee has not been selected.
 - iii. Landscape Ordinance Review (Strategy #9) Susan Grandin/Curtis Hart
 - 1. A meeting will be scheduled between Ms. Grandin and Mr. Hart to review how far along the revisions have come.
- b) Commission's Palm Tree Ordinance Revision Susan Grandin
 - i. Ms. Grandin will continue the revisions.

6. New Business

- a) CM Becton Legislation Susan Grandin
 - i. When the landscape ordinance was written, there was a set way to handle violations with no reductions possible. When someone removes a tree and honestly didn't know a permit was required, or the mitigation amount for the trees removed is more than the property is worth, there is no avenue for the City to work with the person to reduce the fine without the threat of a lawsuit.

- ii. What the legislation is proposing is to create that process. Ms. Cavin, Chief of Development Service, has designed a matrix to determine if a reduction in fine is warranted. There are subjective criteria and objective criteria. If the person being fined is unhappy with the amount of the reduction, if any, they can appeal the decision to the Tree Commission.
- iii. CM Salem voiced his concern about possible abuse by claiming ignorance.
- iv. Ms. Cavin went over the matrix which is meant to be reasonable guidelines to reduce a fine in the case where the fine is more than the property is worth. There are some safeguards to keep what CM Salem is afraid of from happening. The fine reduction cannot be 100%, the maximum is 90%.
- v. Ms. Fraser asked about #3 on the matrix, the amounts of numbers are unrealistic. Ms. Cavin said the numbers could be revised.
- vi. Ms. Grandin suggested weighting the matrix, e.g., the person must pass the first gauntlet before they can move on to the rest.
- vii. Mr. Long pointed out the Tree Commission would only change the ruling if something was "clearly erroneous."
- viii. Mr. Arpen asked what happens if the property owner or contractor will not pay? Ms. Cavin said they have property lockdowns and cannot pull any permits. Ms. Grandin suggested taking them to court. Mr. Arpen pointed out that property lockdowns and not pulling any permits is not a deterrent.
- ix. Mr. Hart made a motion for the Tree Commission to be the quasi-legal body to hear appeals seconded by Mr. Long, none opposed, motion passed.

Reports:

- b) Fund balance and encumbrance report for 15(F) (Ordinance Tree Fund), 15(N) (Charter Tree Fund) and BJP (Attachment D) Jose Regueiro
 - i. Ms. Fraser pointed out in same tab, there is a spreadsheet which Lee Dupree provided in a separate meeting. Does this provide the information we want and is it a form we would like to continue to receive.
 - ii. Mr. Hart suggested it be labeled. Ms. Fraser suggested Mr. Regueiro runs his report and sends it to Mr. Dupree to complete his spreadsheet. Ms. Powell suggested another meeting with Mr. Dupree and Mr. Regueiro. Ms. Fraser suggested everyone review the financial reports and be prepared to give an opinion at the next meeting. Mr. Hart suggested keeping all the reports.
- c) Fund Status of 630-CITY, Remove & Replace and Level 2 Programs (Attachment E) Justin Gearhart
 - i. Ms. Grandin asked what the N/A designation was on the spreadsheet. Mr. Gearhart replied, that indicates further documentation is necessary, either purchase orders have not yet been generated or in the case of Wolfson High School and contract is still required.
 - ii. Mr. Regueiro suggested Mr. Gearhart wait 1 week after the first to "pull the numbers."
- d) Status of Pending Level 2 Tree Projects (Attachment F) Justin Gearhart
- e) Parks Department Project Update Kathleen McGovern/Jill Enz

- i. Ms. Enz reported the Special Committee on Parks has set aside approximately \$20M to add more shade to playgrounds. There will probably be more tree planting projects coming before the Commission.
- ii. The new 1-year warranty contract has been awarded. We are awaiting purchase orders to be issued to start District 5 and District 7 tree planting projects.

7. Public Comment

- a) Ms. Chism will email the spreadsheet with the Commissioner's term dates.
- b) Mr. November said he had spoken with Larry Figart about joining the Tree Commission. Mr. Figart declined becoming a Commissioner but did say he would like to help in other ways.
- **8.** Adjournment the next Tree Commission meeting is scheduled for Wednesday, May 17, 2023, at 9:30am and will be a Hybrid/Zoom meeting in Ed Ball Building, 10th Floor, Public Works Office, conference room 5.

Implementation Committees

Implement Strategy #1

- Work with Public Works Staff to identify the impediments to filling the current Urban Forest Manager position.
- Work to resolve/ remove the impediments and increase the reach of the job posting.
- Fill the vacant position.

Implement Strategy #1 and #8

- Develop a set of talking points about the Tree Commission, the Urban Forest and opportunities to strengthen the work of the Commission.
- Schedule meetings with Councilmembers in first quarter 2023.
- Build a network of potential and existing urban forest supporters.
 - o Maintain and expand relationships with known stakeholders
 - o Identify potential stakeholders

Implement Strategy #2

- Establish benchmarks to be applied to monitor changes in the tree canopy over time.
- Develop or collect available baseline data for each measure and develop a plan to update/maintain the data regularly.
- Formally request data from the Planning Department regarding the loss of mitigated trees by location (permit data) and maintain quarterly updates.

Implement Strategy #3

- Draft the scope for the development of an Urban Forest Master Plan for the City.
- Identify the cost to prepare the identified scope.
- Identify project management strategies/ staffing requirements.
- Coordinate with Committee to Implement Strategies #1 and #8.
- Prepare a request for funding from Council as a 2023 budget amendment.

Implement Strategy #5

- Identify Commission priorities for planting based on available data or additional data collected to support chosen priority.
- Identify a Commission –driven Planting Project by second quarter 2023.
- Implement the selected project by fourth quarter 2023.

Implement Strategy #9

- Perform a review of current ordinances and polices and their application to identify consistency with the goals and strategies of the Tree Commission.
- Recommend changes to existing ordinances and policies and implementation practices to better achieve the goals and strategies of the Tree Commission.

Project Scope	Tree Commission Approval Date	Status	Allocated Amount	Obligated	Contract/Warranty
Trees in right of ways around and within Willowbranch Park - 51 Trees	Jun-20	Phase 1 Complete	\$93,742.00		Liberty 2/yr
Trees within 4 HOA's residential Right of Ways and Parks - 94 trees	Nov-20	Installation Complete	\$190,168.00		Liberty 2/yr
Trees within ballpark and right of ways - 39 trees	Nov-20	Installation Complete	\$69,336.00		Liberty 2/yr
Trees within 7 boat ramps and parks - 62 trees	Nov-20	Installation Complete	\$111,132.00		Liberty 2/yr
Trees within park - field restoration - 27 trees	Mar-21	Installation Complete	\$53,055.00		Liberty 2/yr
Trees within school grounds and ROW - 66 trees	May-21	Installation Complete	\$122,553.00		Liberty 2/yr
Trees within medians and Row of Kernan Bivd 132 trees	May-21	Installation Complete	\$276,722.50		Liberty 2/yr
Trees within medians and ROW in Amelia View community - 73 trees	May-21	installation Complete	\$145,395.00		Liberty 2/yr
Trees within play area and recreational fields 29 trees	Jun-21	Installation Complete	\$54,594.00		Liberty 2/yr
Trees within park undergoing improvements - 8 trees	Jun-21	installation Complete	\$17,091.00		Liberty 2/yr
Fort Caroline Rd. Tree Planting Trees within right of way along Fort Caroline Rd. 66 trees	Jul-21	Installation Complete	\$157,369.50		Liberty 2/yr
Trees within medians and right of way along Norfolk Blvd. 36 trees	Jul-21	Installation Complete	\$90,106.00		Liberty 2/yr
Trees within parks and right of way. 150 trees	Sep-21	Installation Complete	\$277,789.50		Liberty 2/yr
Trees within retention pond and right of way. 200 trees	Sep-21	Installation Complete	\$450,921.00		Liberty 2/yr
_ <u>_</u>	parks and right of way. 150 trees retention pond and right of way. 200 trees	trees way. 200 trees	trees Sep-21 Sep-21 May. 200 trees Sep-21	trees Sep-21 Installation Complete way. 200 trees Sep-21 Installation Complete	trees Sep-21 Installation Complete way. 200 trees Sep-21 Installation Complete

ACTIVE CITY OF JACKSONVILLE LEVEL 2 TREE PLANTING PROJECTS
0
Ž
E
Z
4
a
TREE
2
1
Σ
۳.
щ
Ξ.
5
Z
0
S
0
≤
E.
O
>
E
i iiiiiiiiiiiiiiiiiiiiiiiiiiiiiiiiiiii
5
Ë.
U
A

ATTACHMENT F

Visit https://pg-cloud.com/JacksonvilleFL/ for City of Jacksonville Tree Project Maps

Northbank	Requesting Entity	Project Scope	Tree Commission Approval Date	Status	Allocated Amount	Obligated	Contract/Warranty
	Northbank Riverwalk	Trees along trail and riverside of Northbank Riverwalk/Geffen Park area. 68 trees	Dec-21	Installation Complete	\$116,125.00		Liberty 2/yr
Jarboe Park		Trees along play areas and trails of Jarboe Park. 76 trees	Dec-21	Installation Complete	\$145,918.00		Liberty 2/yr
Columbia F Pond	Columbia Pkwy Retention Pond	Trees along play areas and trails of Jarboe Park. 29 trees	Dec-21	Installation Complete	\$51,840.00		Liberty 2/yr
Fishweir Park		Trees along nature trail. 21 trees	Mar-22	Installation Complete	\$40,014.00		Liberty 2/yr
District 7 Parks		55 trees.	Mar-22	in procurement	\$106,000.00		1-yr
District 5 Parks		195 Trees	Mar-22	in procurement	\$452,600.00		1-yr
Deerwood		Trees along median. 43 trees	May-22	Installation complete	\$86,319.00		Liberty 2/yr
Hanna Park		106 trees	Jun-22	Installation Complete	\$264,584.80		Liberty 2/yr
Saint John:	Saint Johns Bluff Road	Trees along Median. 189 trees	Jul-22	Installation Complete	\$388,238.50		Liberty 2/yr
Wolfon High School		Trees in school grounds. 56 trees	Sep-22	awaiting legal form	\$102,336.00		Liberty 2/yr
Collins Road		Trees along median. 183 trees	Sep-22	Installation Complete	\$338,265.00	Sector 1	Liberty 2/yr
Airport Ce	Airport Center Orive E	Trees along median. 76 trees	Nov-22	Installation Complete	\$153,643.00		Liberty 2/yr
College Str	College Street Parking Islands	Trees in Parking Islands, 4 trees.	Nov-22	Installation Complete	\$13,019.00		Liberty 2/yr
Gold Star Family I Highway Phase 2	Memorial	Trees within retention ponds and right of way. 1218 trees	Dec-22	bidding process	\$2,300,000.00		To Bid 2/yr
Fort Caroli	Fort Caroline Road Pond	Trees within retention pond. 34 trees	Feb-23	to MBRC	\$61,479.00		Liberty 2/yr
Kernan Bhd N	N pv	Trees within Right of way and Median	Feb-23	to MBRC	\$591,059.00		Liberty 2/yr
Price Park		Trees within Right of way. 13 trees	N/A	to Tree Commission	\$27,216.00		Liberty 2/yr
Amelia View Phase	2	Trees within Right of Way. 34 trees	N/A	to Tree Commission	\$62,370.00		Liberty 2/yr
Northwest Parks		Trees in parks. 202 trees	N/A	to Tree Commission	\$321,440.00		Parks 1/year bid

Page 2

S	
Mer	

ATTACHMENT F

ACTIVE CITY OF JACKSONVILLE LEVEL 2 TREE PLANTING PROJECTS

Visit https://pg-cloud.com/JacksonvilleFL/ for City of Jacksonville Tree Project Maps

Visit iaxtreemitization.coi.net - Tree Fund City Proiects for links to lezislation and planting details

Requesting Entry 1 John Gorrie Dog Park/Friends 1 of John Gorrie Dog Park/Friends 2 Love Grove/Willowbranch 3 Greenland Park/residents 3 adjacent to park 4 Lake Mandarin HOA Tree 4 Lake Mandarin HOA Tree 5 Tom Marshall Park/Sports 6 Boat Ramps/Waterfront 7 Reddle Point Park/CM and 7 Parks 8 Twin Lakes Academy 8 Twin Lakes Academy 9 Kernan Blvd./CM		Troject scope Trees along Park Right of Way - Buffer - 11 Trees Trees in right of ways around and within Willowbranch Park - 51 Trees Trees within Park - 53 trees Trees within 4 HOA's residential Right of Ways and Parks - 94 trees Trees within ballpark and right of ways - 39 trees	Approval Date Jul:20 Jun-20 Jul:20	Jiatus Installation Complete	Allocated Amount	Obligated	Contract/Warranty
1 John Gorrie Dog Park/i 0f John Gorrie Dog Park/i 2 Love Grove/Willowbra 3 dreenland Park/reside 3 adjacent to park/reside 4 Lake Mandarin HOA Tr 4 Lake Mandarin HOA Tr 5 Tom Marshall Park/Sp 5 Association 6 Boat Ramps/Waterfroi 7 Reddie Point Park/CM 7 Reddie Point Park/CM 8 Twin Lakes Academy 9 Kernan Blvd./CM	And a substantial distance of the substantial distance of	Park Right of Way - Buffer - 11 Trees It of ways around and within Willowbranch Park - 51 Trees I Park - 53 trees In 4 HOA's residential Right of Ways and Parks - 94 trees In ballpark and right of ways - 39 trees	Jul-20 Jun-20 Jul-20	Installation Complete			
2 Love Grove/Willowbra 3 Greenland Park/reside 3 adjacent to park 4 Lake Mandarin HOA Tr 4 Planting/Resident requ 5 Tom Marshall Park/Sp 6 Boat Ramps/Waterfroi 7 Reddie Point Park/CM 7 Parks 8 Twin Lakes Academy 9 Kernan Blvd./CM		it of ways around and within Willowbranch Park - 51 Trees Park - 53 trees 1 4 HOA's residential Right of Ways and Parks - 94 trees n ballpark and right of ways - 39 trees	Juh-20 Jul-20		\$23,166.00		Liberty 2/yr
3 defacent to park/reside 4 Lake Mandarin HOA Tr 4 Planting/Resident requ 5 Tom Marshall Park/Spi 6 Boat Ramps/Waterfroi 6 Management 7 Reddie Point Park/CM 7 Parks 8 Es/School 9 Kernan Blvd./CM		i Park - 53 trees 1 4 HOA's residential Right of Ways and Parks - 94 trees 1 ballpark and right of ways - 39 trees	Jul-20	Phase 1 Complete	\$93,742.00		Liberty 2/yr
4 Lake Mandarin HOA Tr 4 Planting/Resident requires 5 Tom Marshall Park/Spo 5 Association 6 Boat Ramps/Waterfron 6 Management 7 Reddie Point Park/CM 8 Twin Lakes Academy 9 Kernan Blvd./CM		v 4 HOA's residential Right of Ways and Parks - 94 trees n ballpark and right of ways - 39 trees		Installation Complete	\$95,580.00		Liberty 2/yr
5 Tom Marshall Park/Spi 6 Association 6 Boat Ramps/Waterfroi 7 Ranagement 7 Parks 8 Twin Lakes Academy 9 Kernan Blvd./CM	2	ı bailpark and right of ways - 39 trees	Nov-20	Installation Complete	\$190,168.00		tiberty 2/yr
6 Boat Ramps/Waterfroi Management 7 Reddie Point Park/CM 8 Twin Lakes Academy 8 ES/School 9 Kernan Blvd./CM			Nov-20	Installation Complete	\$69,336.00	1000 1101	Liberty 2/yr
7 Parks 7 Parks 8 Twin Lakes Academy 9 Kernan Blvd./CM		Trees within 7 boat ramps and parks - 62 trees	Nov-20	Installation Complete	\$111,132.00		Liberty 2/yr
8 Twin Lakes Academy ES/School 9 Kernan Blvd./CM		Trees within park - field restoration - 27 trees	Mar-21	installation Complete	\$53,055.00		Liberty 2/yr
9 Kernan Blvd./CM	Trees within	Trees within school grounds and ROW - 66 trees	May-21	Installation Complete	\$122,553.00		Liberty 2/yr
	Trees within	Trees within medians and Row of Kernan Blvd 132 trees	May-21	Installation Complete	\$276,722.50		Liberty 2/yr
10 Amelia View/residential		Trees within medians and ROW in Amelia View community - 73 trees	May-21	Installation Complete	\$145,395.00		Liberty 2/yr
11 Whitehouse Park/Parks and residential		Trees within play area and recreational fields 29 trees	Jun-21	installation Complete	\$54,594.00		Liberty 2/yr
12 Baker Point Park/Parks and residential		Trees within park undergoing improvements • 8 trees	Jun-21	Installation Complete	\$17,091.00		Liberty 2/yr
13 Fort Caroline Rd. Tree	anting Trees within	Fort Caroline Rd. Tree Planting Trees within right of way along Fort Caroline Rd. 66 trees	Jul-21	Installation Complete	\$157,369.50		Liberty 2/yr
14 Norfolk Soutel Tree Planting		Trees within medians and right of way along Norfolk Blvd. 36 trees	Jul-21	Installation Complete	\$90,106.00		Liberty 2/yr
15 Jax Beach Park and ROW		Trees within parks and right of way. 150 trees	Sep-21	Installation Complete	\$277,789.50		Liberty 2/yr
16 Gold Star Family Memorial Highway		Trees within retention pond and right of way. 200 trees	Sep-21	Installation Complete	\$450,921.00		Liberty 2/yr

2
\checkmark
Y
2
2
\sim

ATTACHMENT F

ACTIVE CITY OF JACKSONVILLE LEVEL 2 TREE PLANTING PROJECTS

Visit https://pg-cloud.com/JacksonvilleFL/ for City of Jacksonville Tree Project Maps

Visit iaxtreemitization.coi.net - Tree Fund City Projects for links to legislation and planting details

	Requesting Entity	Project Scope Tree Commission Status Approval Date Status	Tree Commission Approval Date	Status	Allocated Amount	Obligated	Contract/Warranty
H	17 Northbank Riverwalk	Trees along trail and riverside of Northbank Riverwalk/Geffen Park Jarea. 68 trees	Dec-21	Installation Complete	\$116,125.00		Liberty 2/yr
-	18 Jarboe Park	Trees along play areas and trails of Jarboe Park. 76 trees	Dec-21	Installation Complete	\$145,918.00		Liberty 2/yr
~	19 Columbia Pkwy Retention	Trees along play areas and trails of Jarboe Park. 29 trees	Dec-21	Installation Complete	\$51,840.00		Liberty 2/yr
Ñ	20 Fishweir Park	Trees along nature trail. 21 trees	Mar-22	Installation Complete	\$40,014.00		Liberty 2/yr
2	21 District 7 Parks	55 trees.	Mar-22	in procurement	\$106,000.00		1-yr
2	22 District S Parks	195 Trees	Mar-22	in procurement	\$452,600.00		1-yr
2	23 Deerwood	Trees along median. 43 trees	May-22	Installation complete	\$86,319.00		Liberty 2/yr
Ň	24 Hanna Park	106 trees	Jun-22	Installation Complete	\$264,584.80	1 1 1 1 1 1 1 1 1 1 1 1 1 1 1 1 1 1 1	tiberty 2/yr
2	25 Saint Johns Bluff Road	Trees along Median. 189 trees	Jul-22	Installation Complete	\$388,238.50		Liberty 2/yr
8	26 Wolfon High School	Trees in school grounds. 56 trees	Sep-22	awaiting legal form	\$102,336.00	0	Liberty 2/yr
2	27 Collins Road	Trees along median. 183 trees	Sep-22	Installation Complete	\$338,265.00		Liberty 2/yr
2	28 Airport Center Drive E	Trees along median. 76 trees	Nov-22	Installation Complete	\$153,643.00		Liberty 2/yr
Ň	29 College Street Parking Islands	Trees in Parking Islands, 4 trees.	Nov-22	Installation Complete	\$13,019.00		Liberty 2/yr
m	30 Gold Star Family Memorial Highway Phase 2	Trees within retention ponds and right of way. 1218 trees	Dec-22	bidding process	\$2,300,000.00		To Bid 2/yr
m	31 Fort Caroline Road Pond	Trees within retention pond. 34 trees	Feb-23	to MBRC	\$61,479.00		Liberty 2/yr
m	32 Kernan Blvd N	Trees within Right of way and Median	Feb-23	to MBRC	\$591,059.00		Liberty 2/yr
m	33 Price Park	Trees within Right of way. 13 trees	N/A	to Tree Commission	\$27,216.00		Liberty 2/yr
34	4 Amelia View Phase 2	Trees within Right of Way. 34 trees	N/A	to Tree Commission	\$62,370.00		Liberty 2/yr
35	5 Northwest Parks	Trees in parks, 202 trees	N/A	to Tree Commission	\$321,440.00		Parks 1/year bid
					\$7,851,186.80		

Mared

	AVAILABLE FUK APPKUPKIAI IUN 13		
15304 (15F)	Ordinance	ŝ	3,242,300.90
15305 (15N)	Charter	\$	7,998,626.15
008449	Tree Mitigation Project	\$	1,717,826.00
		S	\$ 12,958,753.05
		5	11

FY23 Revenues:		<u>15304 (15F)</u>	-11	15305 (15N)	
October	s	449,607.00	s	65,200.00	
November	s	84,657.56	s	40,326.00	
December	Ś	197,787.09	ŝ	52,769.80	
January	S	696,190.66	ŝ	75,280.63	
February	Ş	371,610.00	Ś	53,500.00	

FY23 Expenses:		IS304 (15F)	15305 (15N)
October	Ş	152,114.90	·
November	\$	466,468.35	ۍ ۲
December	Ş	344,960.64	•
January	Ş	491,890.84	ۍ ۲
February	Ś	308,597.40	٠ د

	4	
1	ହ	
1	ø	
,	2	4
		1

Obligations	\$ 1,035,169.61	\$ 151,952.50	\$ 265,649.99	\$ 718,193.74
				-
	-	-		e
Title	Level 2 Tree Planting Program (d)	Level 3 Tree Planting Program (d)	Remove/Replace (e)	630-CITY Tree Planting Program (e)

\$ 1,561,289.50 \$ 4,213,826.06 \$ 2,422,839.42

\$ 8,816,682.57 **Funds Available**

(a) jaxtreem tigation.coj.net	(b) total appropriated, but unobligated, funds	(c) purchase order(s) have been issued for these funds	(d) Tree Commission may make recommendations for these appropriations	(e) Public Works utilizes these appropriations	
e[(#)	1 (q)	(c) p	1 (P)	(e)	

Prepared 3/2/23 LD

45,597.57 15305 (15N)

> \$ Ś


19,805,066.31 2,151,954.75

s s

Funds Available (b) Obligations (c)

15304 (15F)

development process of a site, or if a replacement is not made, how the "mitigation fee" is calculated for removal of trees without replacement. The mitigation fee that is paid by developers who are unable to replace the trees destroyed during construction, as required by both provisions, The City of Jacksonville has two separate laws that provide protection for certain trees and require mitigation for damage or removal of certain Ordinance Code. These laws are Article 25 of the Charter of the City of Jacksonville and Chapter 656, Part 12, Subparts A & B of the Ordinance is placed in the Tree Protection and Related Expenses Trust Fund. Moreover, funds received from application of the Charter are held in Fund mitigation trees or through making a specified payment into the Tree Protection and Related Expenses Trust Fund codified by Sec. 111.760, trees caused by the process of land development. Mitigation is required either through planting or replanting of a calculated amount of Code. Each provision has specific criteria for what is characterized as a "protected tree" and thus would require replacing through the 15305 and funds received from application of the Ordinance Code are held in the Fund 15304.



U

ssion	
e Commi	
Tree (
lacksonville	
Ja	

Available Funds Summary (as of April 3, 2023)	March 2023	April 2023
15F Ordinance Funds Available for Council Appropriation (a)	\$3,242,300.90	\$3,817,284.06
Allocated for Remove and Replace to Public Works (b)	\$4,233,738.20	\$3,176,748.06
Allocated for 630-City to Public Works (c)	\$2,448,234.66	\$2,470,651.26
Available for Level 2 Allocation by Tree Commission (d)	\$8,816,952.57	\$8,244,030.97
Available for Level 3 Allocation by Tree Commission (e)	\$1,563,140.12	\$1,561,289.50
Total Allocated to PW for 630-City and Remove & Replace (b) + (c)	\$6,681,972.86	\$5,647,399.32
Total Available for Allocation by Tree Commission (d) + (e)	\$10,380,092.69	\$9,805,320.47
15N Charter Funds Available for Council Appropriation (f)	\$7,998,626.15	\$8,197,909.64
BJP Tree Mitigation Dollars available for Council Appropriation (g)	\$1,717,826.00	\$1,717,826.00
Total Avail for Appropriation by Council (a) + (f) + (g)	\$12,958,753.05	\$13,733,019.70
Total Avail for Allocation by Tree Commission (d) + (e)	\$10,380,092.69	\$9,805,320.47

Encumbered Funds Summary (as of April 2023)

\$1,766,659.69
\$1,166,137.19
Total Funds Encumbered

\$1,627,475.69

\$139,184.00

\$151,952.50

Apr-23

Mar-23

\$1,014,184.69

Encumbered Level 2 Proj Funds


Encumbered Level 3 Proj Funds

\$23,538,340.17

\$23,338,845.74

Total Funds Not Encumbered

As of 4/10/2023



1201

	City of Jacksonville Tree Commission Financials Combined Balance Sheet March 31, 2023	
Cash	34,088,248.81	
Accounts Payable	(50,573.98)	
Fund Balance Beginning Fund Balance YTD Gain\Loss Adjusted Fund Balance	(30,070,515.04) (3,967,159.79) (34,037,674.83)	
Available Balance Calculation Cash	- 34,088,248.81	Bank Funds
Less: AP Funds Available Encumbrances (Open POs) Sub-Total Adjustments	50,573.98 18,240,729.39 3,469,672.81 21,760,976.18	Accounts Payable Appropriated Funds by City Council Appropriated and Allocated
Unappropriated/Unallocated Appropriated/Unallocated *	12,327,272.63	Better Jacksonville Plan **
Total Unailocated Funds	14,045,098.63	

* Better Jacksonville Funds are not in Ordinance or Charter Funds. Therefore, the Tree Commission cannot re-appropriate those funds.

** Better Jacksonville dollars are budgeted to See Activities/Projects Sheet

City of Jacksonville Tree Commission Financials Combined Statement of Activity March 31, 2023

	Actua	als	Budget
	31-Mar	YTD	
Revenues			
Ordinance appropriation			520,768.00
Tree Mitigation Funds - Article 25	288,219.00	551,460.00	
Investment Pool Earnings	127,744.21	268,322.35	
Contributions From Private Sources	356,329.31	1,943,790.00	
Contribution-Loss Deductible	-	12,602.40	
Transfer from fund balance		3,298,969.79	
Total	772,292.52	6,075,144.54	520,768.00
Expenses			
Summarized expenses	283,285.76	2,107,984.75 *	23,818,386.95
Net	489,006.76	3,967,159.79	(23,297,618.95)

* Budget is compomprised of current year budget and prior year carry forward.

City of Jacksonville Tree Commission Ordinance - 15304 - Tree Protection & Related Expenditures Balance Sheet March 31, 2023

Equity in Pooled Cash	25,871,306.78
Accounts Payable	(50,573.98)
Fund Balance	
Beginning Fund Balance	(22,275,797.75)
YTD Gain\Loss	(3,544,935.05)
Adjusted Fund Balance	(25,820,732.80)
Available Balance Calculation	
Cash	25,871,306.78
Less:	
AP	50,573.98
Funds Available(Budget)	18,240,729.39
Encumbrances (Open POs)	3,469,672.81
Sub-Total Adjustments	21,760,976.18
Unappropriated/Unallocated	4,110,330.60

City of Jacksonville Tree Commission Ordinance - 15304 - Tree Protection & Related Expenditures Statement of Activity March 31, 2023

	31-Mar	YTD	Budget
	31,14(0)	110	
Revenues			
Ordinance appropriation			520,768.00
Tree Mitigation Funds - Article 25	180,314.00	190,871.00	
Investment Pool Earnings	98,375.90	206,686.61	
Contributions From Private Sources			
	326,961.00	1,943,790.00	
Contribution-Loss Deductible	2,278.80	12,602.40	
Transfer from fund balance	-	3,298,969.79	
Total Revenue	607,929.70	5,652,919.80	520,768.00
Expenses			
Expenses *	283,285.76	2,107,984.75	23,818,386.95
Net	324,643.94	3,544,935.05	(23,297,618.95)
* Budget is compomprised of			
current year budget and			

prior year carry forward.

City of Jacksonville Tree Commission Charter - 15305- Tree Mitigation & Related Expenditures Balance Sheet March 31, 2023

Equity in Pooled Cash	8,216,942.03
Accounts Payable	0
Fund Balance Begining Fund Balance 10/1/22	(7,794,717.29)
YTD Gain/Loss	(422,224.74)
Adjusted Fund Balance	(8,216,942.03)
Available Balance Calculation Cash Less: AP Funds Available	8,216,942.03
Encumbrances (Open POs)	(*)
Sub-total Unappropriated/Unallocated	8,216,942.03

City of Jacksonville Tree Commission Charter - 15305- Tree Mitigation & Related Expenditures Statement of Activity March 31, 2023

	Actua	ls	Budget
	31-Mar	YTD	
Revenues			
Tree Mitigation Funds - Article 25	107,905.00	360,589.00	
Investment Pool Earnings	29,368.31	61,635.74	
	137,273.31	422,224.74	
Expenses			
	20 C	5	-
Net	137,273.31	422,224.74	

Activity/Project Status as of Mar-23 City of Jacksonville **Tree Commission**

Feb 23 6,593.80

Feb 23

Feb-23

Feb-23

6,593.80

Funds Available

Expenditures

Obligation

Budget

151004-PWOD Tree Mitugation & Related Expenses - Conservation and Resource Manag 151004-PWOD Tree Mitigation & Related Expenses - Conservation and Resource Manag Conservation and Resource Manag Conservation and Resource Manag 151004-PWOD Tree Mitigation & Related Expenses - Conservation and Resource Manag 151004-PWOD Tree Mitigation & Related Expenses - Conservation and Resource Manag 151004-PWOD Tree Mitigation & Related Expenses · Conservation and Resource Manag 151004-PWOD Tree Mitigation & Related Expenses Conservation and Resource Manag 151004 PWOD Tree Mitigation & Related Expenses - Conservation and Resource Manag 151004 PWOD Tree Mitigation & Related Expenses - Conservation and Resource Manag Conservation and Resource Manag Conservation and Resource Manag 151004 PWOD Tree Mitigation & Related Expenses - Conservation and Resource Manag 151004 PWOD Tree Mitigation & Related Expenses - Conservation and Resource Manag **Conservation and Resource Manag** 151004-PWOD Tree Mitigation & Related Expenses Conservation and Resource Manag 151004-PWOD Tree Mitigation & Related Expenses - Conservation and Resource Manag 151004-PWOD Tree Mittigation & Related Expenses 151004-PWOD Tree Mitigation & Related Expenses 151004 PWOD Tree Mittgation & Related Expenses 151004 PWOD Tree Mitigation & Related Expenses 151004-PWOD Tree Mitigation & Related Expenses

151016-PWOD Forrest Street Ash Site Tree Planting - Conservation and Resource Mg

151132-PWOD County Wide Tree Prog Attive Parks - Conservation and Resource Manag

151135 PWOD County-Wide Tree Prog Preservation Parks - Conservation and Resource

154006 PWML Tree Maintenance - Other Physical Environment

154007-PWIML 630-City Tree Planting Prog - Other Physical Environment

154008-PWML Patton Rd And Beach Blvd Tree Planting Conservation and Resource M

154009-PWML Zoo Landscaping Asian Exhibit - Conservation and Resource Management

191015-JXSF Conservation and Resource Management

00000378 County Wide Tree Prog Remove - Replace 00000604-Intersec, Bridge, Misc 09-10 Landscaping 00001606-Sulzbacher Village Level 3 Tree Planting 00000189-5Th & Cleveland Ash Site Tree Planting 00001036-Springfield Preservation Tree Planting 00000275-Brown's Dump Ash Site Tree Planting 00000429-Duval County School Board Property 00000982-Tree Protection & Related Expenses 00001607 Hugenot Park Level 3 Tree Planting 00001316-Moncrief Rd Beautification Project 00000651 King St Planting College To Park 00000744-North Main Street Landscaping 00001623 Level 3 Tree Planting Program 00001315-Level 2 Tree Planting Program 00001035-Mandarin Road Tree Planting 00000541-Hammond Blvd Project 00001345-District 8 Tree Planting

0000000-No Activity All Activity Values 00000000-No Activity All Activity Values

152.033.56

655,279.30

3,277,964.12

00000000 No Activity All Activity Values 00000000-No Activity All Activity Values

0000000-No Activity All Activity Values


884.25 3,176,748.06 92,243.50 10,283.00 18,467.68 8,724,53 9,155.68 2,294.73 74,601.00 211,446.84 8,255,866.97 140,238.62 10,759 90 72,207-20 1,561,289.50 13,651,805.26 5,994.50 5,994 50 532,545.04 532,545,04 514,854,00 514,854.00 33,446.95 33,446.95 208 566 87 1,221,466.37 13,455.12 1,453,648,88 8.309.90 1.850.62 489,533,81 489 533 81 101.25 1,464,243.98 151.952.50 2,822,231,56 1,203,856.33 4,930,45 4,930.45 2.077.50 884.25 17,927,685 70 5,994 50 5,994.50 514,854.00 4,589,171.26 92,243.50 18 592 90 18,467.68 8,724.53 9.155.68 2,294.73 74,601.00 211,446.84 10,941,577.32 153,794 99 12 837 40 72,207,20 1,715,092.62 532,545.04 532,545.04 S14,854_00 527,911,21 527,911.21 2,470,651.26 2.470.651.26 1,031,432,38 1,031,432,38 18 240,729 39 2.095,216.25 152,033.56 3,482,441 31 655,279.30 23,818,386.95 3.277.964.12

1,031,432.38 1,031,432.38

153104 PWCP Public Works Capital Projects - Road and Street Facilities Better Jacksonville Plan

008449 Tree Mitigation Project

As of 3/1/2023



City of Jacksonville Tree Commission Financials Combined Balance Sheet February 28, 2023

Cash	33,575,757.58	
Accounts Payable	12-1	
Fund Balance Beginning Fund Balance YTD Gain\Loss Adjusted Fund Balance	(30,070,515.04) (3,505,242.54) (33,575,757.58)	
Available Balance Calculation Cash	33,575,757.58	Bank Funds
Less: AP Funds Available Encumbrances (Open POs) Sub-Total Adjustments	- 19,805,913.82 2,241,560.09 22,047,473.91	Accounts Payable Appropriated Funds by City Council Appropriated and Allocated
Unappropriated/Unallocated Appropriated/Unallocated *	11,528,283.67 1,717,826.00	Better Jacksonville Plan **
Total Unallocated Funds	13,246,109.67	

* Better Jacksonville Funds are not in Ordinance or Charter Funds. Therefore, the Tree Commission cannot re-appropriate those funds.

** Better Jacksonville dollars are budgeted to See Activities/Projects Sheet

City of Jacksonville Tree Commission Financials Combined Statement of Activity February 28, 2023

	Actu	als	Budget
	28-Feb	YTD	
Revenues			
Ordinance appropriation			520,768.00
Tree Mitigation Funds - Article 25	51,375.00	263,241.00	
Investment Pool Earnings	75,823.09	140,578.14	
Contributions From Private Sources	396,741.63	1,649,096.43	
Transfer from fund balance	-	3,298,969.79	
Contribution-Loss Deductible	-	10,323.60	
Total	523,939.72	5,362,208.96	520,768.00
Expenses			
Summarized expenses	325,731.67	1,824,698.99 *	23,818,386.95
Net	198,208.05	3,537,509.97	(23,297,618.95)

* Budget is compomprised of current year budget and prior year carry forward.

City of Jacksonville Tree Commission Ordinance - 15304 - Tree Protection & Related Expenditures Balance Sheet February 28, 2023

Equity in Pooled Cash	25,496,088.86
Accounts Payable	
Fund Balance	
Beginning Fund Balance	(22,275,797.75)
YTD Gain\Loss	(3,220,291.11)
Adjusted Fund Balance	(25,496,088.86)
Available Balance Calculation	
Cash	25,496,088.86
Less:	
AP	-
Funds Available(Budget)	19,805,913.82
Encumbrances (Open POs)	2,241,560.09
Sub-Total Adjustments	22,047,473.91
Unappropriated/Unallocated	3,448,614.95

City of Jacksonville Tree Commission Ordinance - 15304 - Tree Protection & Related Expenditures Statement of Activity February 28, 2023

			Developed
	28-Feb	YTD	Budget
Revenues			
Ordinance appropriation			520,768.00
Tree Mitigation Funds - Article 25	-	10,557.00	
Investment Pool Earnings	58,371.46	108,310.71	
Contributions From Private Sources			
	379,290.00	1,616,829.00	
Contribution-Loss Deductible	1,087.20	10,323.60	
Transfer from fund balance	-	3,298,969.79	
Total Revenue	438,748.66	5,044,990.10	520,768.00
Expenses			
Expenses *	325,731.67	1,824,698.99	23,818,386.95
Net	113,016.99	3,220,291.11	(23,297,618.95)
* Budget is compomprised of			
current year budget and			

prior year carry forward.

City of Jacksonville Tree Commission Charter - 15305- Tree Mitigation & Related Expenditures Balance Sheet February 28, 2023

Equity in Pooled Cash	8,079,668.72
Accounts Payable	
Fund Balance	(7 704 717 20)
Begining Fund Balance 10/1/22	(7,794,717.29)
YTD Gain\Loss Adjusted Fund Balance	<u>(284,951.43)</u> (8,079,668.72)
Available Balance Calculation	
Cash Less: AP Funds Available	8,079,668.72
Encumbrances (Open POs)	÷-
Sub-total	<u></u>
Unappropriated/Unallocated	8,079,668.72

City of Jacksonville Tree Commission Charter - 15305- Tree Mitigation & Related Expenditures Statement of Activity February 28, 2023

Actua	ls	Budget
28-Feb	YTD	
		-
51,375.00	252,684.00	
17,451.63	32,267.43	
68,826.63	284,951.43	
2	1122.	2
68,826.63	284,951.43	
	28-Feb 51,375.00 17,451.63 68,826.63	51,375.00 252,684.00 17,451.63 32,267.43 68,826.63 284,951.43

Fund 15304 Tree Protection & Related Expenditures

Account	Description	Beginning Balance	Debits	Credits	Ending Balance
		(USD)	(USD)	(USD)	(USD)
104001	Equity in Pooled Cash Account	26,546,734.92	607,710.34	444,053.59	26,710,391.67
104201	Cash - JP Accounts Payable	0.00	0.00	93,354.00	-93,354.00
104206	Cash - JP General Deposit	0.00	2,983,939.70	3,292,451.54	-308,511.84
104299	Bank Clearing	0.00	3,343,355.54	3,736,831.40	-393,475.86
104998	Zero Invoice Clearing	0.00	0.00	2,077.50	-2,077.50
104999	Cash Clearing	-459,333.61	42,450.00	0.00	-416,883.61
201101	Vouchers Payable Account	-429,154.56	30,427,658.46	29,998,503.90	0.00
202137	Accounts Payable - 202991	-82,042.05	82,042.05	0.00	0.00
216101	Accrued Payroll Payable	-1,437.16	1,437.16	0.00	0.00
243101	Fund Balance - Reserve for Encumbrances	0.00	83,501.32	83,501.32	0.00
284101	Fund Balance - Unassigned Account	-25,574,767.54	3,298,969.79	0.00	-22,275,797.75
					-3,220,291.11
					-25,496,088.86
343750	Tree Mitigation Funds - Article 25	0.00	0.00	10,557.00	-10,557.00
361101	Investment Pool Earnings	0.00	0.00	108,310.71	-108,310.71
366020	Contributions From Private Sources	0.00	87,504.00	1,704,333.00	-1,616,829.00
369400	Contribution-Loss Deductible	0.00	0.00	10,323.60	-10,323.60
389010	Transfer From Fund Balance	0.00	0.00	3,298,969.79	-3,298,969.79
512010	Permanent and Probationary Salaries	0.00	26,282.17	1,268.02	25,014.15
515100	Lump Sum Payment - Not Pensionable	0.00	2,500.00	2,500.00	0.00
521020	Medicare Tax	0.00	391.04	16.97	374.07
522070	Disability Trust Fund-ER	0.00	78.89	3.81	75.08
522130	GEPP Defined Contribution DC-ER	0.00	3,075.02	148.36	2,926.66
523010	Group Dental Plan	0.00	75.00	0.00	75.00
523030	Group Life Insurance	0.00	37.26	0.00	37.26
523040	Group Hospitalization Insurance	0.00	4,383.10	0.00	4,383.10
524001	City Employees Worker's Compensation	0.00	1,145.00	0.00	1,145.00
545020	General Liability Insurance	0.00	106.68	0.00	106.68
549006	Trust Fund Authorized Expenditures	0.00	16,385,263.46	14,594,841.47	1,790,421.99
549032	Clothing, Clean, Shoe Transfer Allow	0.00	140.00	0.00	140.00
					1,824,698.99
Total for Fu	nd 15304 Tree Protection & Related Expenditures	0.00	57,382,045.98	57,382,045.98	-3,220,291.11
					<u></u>

ORACLE COJ PL - Modified Accrual

3/9/23 4:06 PM 1 of 1

Ledger COJ PL - Modified Accrual

Fund 15305 Tree Mitigation & Related Expense

Account	Description	Beginning Balance	Debits	Credits	Ending Balance
		(USD)	(USD)	(USD)	(USD)
104001	Equity in Pooled Cash Account	7,794,717.29	64,042.43	0.00	7,858,759.72
104201	Cash - JP Accounts Payable	0.00	0.00	1,785.00	-1,785.00
104206	Cash - JP General Deposit	0.00	222,694.00	0.00	222,694.00
104299	Bank Clearing	0.00	1,785.00	1,785.00	0.00
201101	Vouchers Payable Account	0.00	1,785.00	1,785.00	0.00
284101	Fund Balance - Unassigned Account	-7,794,717.29	0.00	0.00	-7,794,717.29
					-284,951.43
					-8,079,668.72
343750	Tree Mitigation Funds - Article 25	0.00	1,785.00	254,469.00	-252,684.00
361101	Investment Pool Earnings	0.00	0.00	32,267.43	-32,267.43
Total f	or Fund 15305 Tree Mitigation & Related Expense	0.00	292,091.43	292,091.43	-284,951.43

End of Report

Review Budgetary Control Balances

Bone >

Served Search

Control Budget COJ Detail Budget

3

Budget Balances

unev ⊡	🖓 🔐 Detect	in Detach of Weath Transfer Bedget v	ler Budget 🔻 👘							Ĩ		-	ł		
Fund	Center	Account	Project	Activity	Interfund	Budget Period	Initial Budger	Budger Adjustments	Total Budget	Obligetions	Other Consumption	Expenditures	Total Consumption	Funds A	Funds Avaitable Amount
15304	151004	549006	000000	00000189	00000	04-22	00 0	6 593 80	6.593 80	0.00	00-0	00.0	0000		6,593 80
15304	151004	549006	00000	00000575	00000	06-22	00.0	884 25	884 25	00-0	000	00 0	00-0		884 25
15304	151004	549006	00000	00000378	00000	0a-22	00 0	589,171 26	589,171,26	240,010 73	00.0	83,066 02	323,076 75		266,094 51
15304	151004	549008	00000	00000429	00000	0d-22	00 0	92,243,50	92,243 50	0 00	00 0	00 0	00-0		92,243 50
15304	151004	549006	000000	00000541	00000	0d-22	0 0	18.592 90	16,592 90	8,309,90	0.00	00.0	8,309.90		10,283.00
15304	151004	549006	000000	0000051	00000	04-22	0 00	8,724 53	8,724 53	00.0	00.00	00.0	0000		8.724 53
15304	151004	549006	00000	00000744	00000	04:22	00.0	9,155 68	9,155 68	00.0	00-0	00.0	00-0		9,155.68
15304	151004	549006	000000	00001032	00000	04-22	00.0	74,601.00	74,601.00	00.0	0-00	00.0	00-0		74,601.00
15304	151004	549006	00000	90001036	00000	0ct-22	000	211,446 84	211,446 84	000	0-00	00.0	0.00		211,445.84
15304	151004	549006	00000	00001315	00000	04-22	00.0	10,941,577 32	10,941,577 32	1,536,353,87	0.00	88,346,28	1,624 700 15		9.316,877.17
15304	151004	549006	000000	00001316	00000	04-22	00.0	153,794 99	153,794 99	13 556 37	0-00	00.0	13,556 37		140,238.62
10531	151004	549006	00000	00001606	00000	04-22	00.0	12,837 40	12.837 40	155 00	0.00	-2.077 50	2.077 50		10.759 90
Total							520,768.00	23,297,618.95	23,818,386.95	2,241,560.09	000	1,770,913.04	4,012,473.13		19,805,913.82

City of Jacksonville Tree Commission Activity/Project Status as of Feb-23

		FED-23	F60-43	FCD-25	FED-25
151004-PWOD Tree Mitigation & Related Expenses - Conservation and Resource Manag	00000189-5Th & Cleveland Ash Site Tree Planting	6,593.80	•	•	6,593.80
151004 PWOD Tree Mitigation & Related Expenses - Conservation and Resource Manag	00000275-Brown's Dump Ash Site Tree Planting	884.25	÷	×	884.25
151004-PWOD Tree Mitigation & Related Expenses - Conservation and Resource Manag	00000378-County-Wide Tree Prog-Remove - Replace	4,589,171,26	265,649,99	109,695,21	4,213,826.06
151004-PWOD Tree Mitigation & Related Expenses - Conservation and Resource Manag	00000429-Duval County School Board Property	92,243.50	4	2.	92,243.50
151004-PWOD Tree Mitigation & Related Expenses - Conservation and Resource Manag	00000541 Hammond Blvd Project	18,592.90	÷	8,309.90	10,283.00
151004-PWOD Tree Mit gation & Related Expenses - Conservation and Resource Manag	00000604 Intersec, Bridge, Misc 09-10 Landscaping	18,467.68	1		18,467.68
151004 PWOD Tree Mit gation & Related Expenses - Conservation and Resource Manag	00000651-King St Planting College To Park	8,724.53	Sa.	æ	8,724.53
151004-PWOD Tree Mitigation & Related Expenses - Conservation and Resource Manag	00000744 North Main Street Landscaping	9,155.68	i	¢	9,155.68
151004-PWOD Tree Mitigation & Related Expenses - Conservation and Resource Manag	00000982-Tree Protection & Related Expenses	2,294.73	4		2,294,73
151004-PWOD Tree Mitigation & Related Expenses - Conservation and Resource Manag	00001035-Mandarin Road Tree Planting	74,601.00	÷	*	74,601.00
151004-PWOD Tree Mitigation & Related Expenses - Conservation and Resource Manag	00001036-Springfield Preservation Tree Planting	211,446.84	1	•	211,446.84
151004-PWOD Tree Mitigation & Related Expenses - Conservation and Resource Manag	00001315 Level 2 Tree Planting Program	10,941,577.32	1,027,754.11	1,089,725.14	8,824,098.07
151004-PWOD Tree Mitigation & Related Expenses - Conservation and Resource Manag	00001316-Moncrief Rd Beautification Project	153,794.99	13,556.37	10	140,238.62
151004-PWOD Tree Mitigation & Related Expenses - Conservation and Resource Manag	00001345-District 8 Tree Planting			3	4
151004-PWOD Tree Mitigation & Related Expenses - Conservation and Resource Manag	00001606-Sulzbacher Village Level 3 Tree Planting	12,837.40	2,077.50	£	10,759.90
151004-PWOD Tree Mitigation & Related Expenses - Conservation and Resource Manag	00001607 Hugenot Park Level 3 Tree Planting	72,207.20			72,207,20
151004-PWOD Tree Mitigation & Related Expenses - Conservation and Resource Manag	00001623-Level 3 Tree Planting Program	1,715,092.62	151,952.50	1,850.62	1,561,289.50
		17,927,685.70	1,460,990.47	1,209,580.87	15,257,114.36
151016-PWOD Forrest Street Ash Site Tree Planting Conservation and Resource Mg	0000000-No Activity	5,994.50	3		5,994.50
	All Activity Values	5,994.50			5,994.50
					633 EAE 0.4
Setter roundy-wide like rigg-active raiks - conservation and resource invarial	All Activity Values	537 545 04	: .		532 545 04
	ALL ALLAND AN ALLAS				10001000
151135-PWOD County-Wide Tree Prog Preservation Parks - Conservation and Resource	0000000-No Activity	514,854.00	÷	6	514,854.00
	All Activity Values	514,854.00	X		514,854.00
154006-PWML Tree Maintenance - Other Physical Environment	00000000-No Activity All Activity Values	527,911.21 527,911.21	9,236.04	477,541.05 477,541.05	41,134,12 41,134.12
154007-PWML 630-City Tree Planting Prog - Other Physical Environment	00000000-No activity All Activity Values	3,277,964.12	771,333.58	83,791.12	2422839.42 2,422,839.42
154008-DWMI Patton Rd And Beach Blvd Tree Plantine - Concervation and Resource M	0000000-No Activity				
	All Activity Values				
154009-PWML Zoo Landscaping-Asian Exhibit - Conservation and Resource Management	00000000 No Activity All Activity Values	1,031,432.38		*	1,031,432.38 1,031,432.38
191015-JXSF Conservation and Resource Management	00000000-No Activity All Activity Values			*	1
		23,818,386.95	2,241,560.09	1,770,913.04	19,805,913.82
Retter Jacksonville Plan					
153104-PWCP Public Works Canital Projects - Road and Strept Facilities	008449 Tree Mitieation Project	1.717.826.00	5		1.717.826.00

Attachment E

Since 2017

(

Projects planted through legislation 15304 Ordinance Funds Available for Appropriation: As of 040

nce Funds Available for Appropriation: As of 04/01/2023 there is \$3.817.284.06

				Purchase Order			
	Appropriated	q		Amount		Remainder	Status
Ordinance	Amount	Date	Project	Amount	Date	Remainder in project	Status
							Closed
							(Rolling
							\$9,155.68
							back into
2017-0111	\$22,057.00	2/14/2017	2/14/2017 Main Street	\$22,057.00	2/19/2020	\$9,155.68	Ordinance)
						-	Closed
							(Rolling
							\$8,724.53
							back into
2018-0159	\$85,366.23	3/13/2018	3/13/2018 King Street	\$85,366.23	2/19/2020	\$8,724.53	Ordinance)
							Closed
							(Rolling
							\$74,601.00
							back into
2018-0791	\$103,840.00	11/13/2018	11/13/2018 Mandarin Road	\$103,840.00	2/19/2020	\$74,601.00	Ordinance)
							Closed
							(Rolling
							\$211,216.67
			Springfield Tree				back into
2018-0792	\$278,872.00	11/13/2018 Planting	Planting	\$278,872.00	2/19/2020	\$211,216.67	Ordinance)
			Moncrief				
2019-0178			Replacement	\$2,025.00	3/30/2021	\$101.25 open	open

ttachment E

				Purchase Order			
A	Appropriated			Amount		Remainder	Status
Ordinance Am	Amount	Date	Project	Amount	Date	Remainder in project	Status
							Closed
							(Rolling
							\$12,837.40
							back into
2020-0114	\$72,298.00	3/10/2020	\$72,298.00 3/10/2020 Sulzbacher Village	\$71,925.00	4/28/2020	\$12,837.40 Ordinance)	Ordinance)
Total	\$2,515,199.50		Total	\$1,997,988.47 Total	Total	\$316,636.53	

Definitions of Terms

Available for Appropriation- Requires City Council Approval

Allocated- Already been approved by City Council/Tree Commission and MBRC approved funds

Obligation- Funds have been assigned to a project and a purchase order has been issued Green fill indicates amount available in pool of money

Att. hent B

Since 2017

(

Remove and Replace

15304 Ordinance Funds Available for Appropriation: As of 04/01/2023 there is \$3,817,284.06

			Purchase Order			
Appropriated		Project	Amount	Date	Remainder	Status
Amount	Date	Project	Amount	Date	Remainder in project	Status
\$300,000.00	Nov-18					
\$2,000,000.00	Nov-19					
\$2,000,000.00	Apr-21					
\$4,000,000.00	Dec-22					
		Remove and Replace				
		(Removals)	\$868,391.34	2/26/2020	\$46,811.52 open	open
		Remove and Replace	\$1,200,000.00	11/18/2020	\$28,041.11 Open	Open
		Remove and Replace				
		(Removals)	\$945,000.00	3/31/2022	\$477,226.38 open	open
		8th Street	\$37,078.00	7/8/2022	\$7,415.60 Open	Open
		Atlantic Blvd	\$26,483.50	8/31/2022	\$5,256.00 Open	Open
		Round 13	\$14,300.00	1/17/2023	\$2,856.00 Open	Open
		Round 14	\$89,805.20	1/25/2023	\$89,805.20 Open	Open
		Parks Removal	\$500,000.00	3/17/2023	\$494,441.60 open	open
\$8,300,000.00	Total	Total	\$4,154,356.01	Total	\$1,151,853.41	
				Available for Remove and		
				Replace Allocation	¢3 176 748 06	
					00:01:00:11:00	

Definitions of Terms

Available for Appropriation- Requires City Council Approval

	hent B
(Att.

(

Remove and Replace

15304 Ordinance Funds Available for Appropriation: As of 04/01/2023 there is \$3,817,284.06

			Purchase Order			
Appropriated		Project	Amount	Date	Remainder	Status
Amount	Date	Project	Amount	Date	Remainder in project	Status

Allocated- Already been approved by City Council/Tree Commission and MBRC approved funds

Obligation - Funds have been assigned to a project and a purchase order has been issued

Green fill indicates amount available in pool of money

Att hent E

Since 2017

C

630-City

15304 Ordinance Funds Available for Appropriation: As of 04/01/2023 there is \$3,817,284.06

Annronriated		Project	# Od	Purchase Order Amount	Date	Remainder	Status
Τ	Date	Project		Amount	Date	Remainder in project	Status
\$200,000.00	Nov-18						
\$1,600,000.00	Aug-19						
\$2,000,000.00	Nov-21						
\$2,000,000.00	Dec-22						
		630-City	609384-20	\$716,446.40	8/31/2020	\$112,328.32	Open
		Current Open PO	616618-21	\$1,500,000.00	1/13/2021	\$325,464.40 Open	Open
		630-City Round 16	652924-23	\$91,345.02	1/5/2023	\$91,345.02 Open	Open
		630-City Round 17	656152-23	\$43,881.00	3/7/2023	\$43,881.00 open	open
\$5,800,000.00 Total	Total	Total		\$4,050,089.22 Total	Total	\$573,018.74	
					Available for		
					630-City		N.
					Allocation	\$2,470,651.26	

Definitions of Terms

Available for Appropriation- Requires City Council Approval

Allocated- Already been approved by City Council/Tree Commission and MBRC approved funds

Obligation - Funds have been assigned to a project and a purchase order has been issued

Green fill indicates amount available in pool of money

At ment B

Since 2017

C

Level 2 15304 Ordinance Funds Available for Appropriation: As of 04/01/2023 there is \$3,817,284.06

					Purchase Order			
Appropriated	pa		Allocation		Amount		Remainder	Status
Amount	Date	Project	Amount	Date	Amount	Date	Remainder in project	Status
\$1,000,000.00	Feb-19							
\$2,000,000.00	Jan-20							
\$2,000,000.00	Jan-21							
\$2,000,000.00	Aug-21							
\$8,000,000.00	Jun-22							
		Lake Mandarin HOA	\$190,168.00	11/18/2020	\$190,168.00	1/13/2021	\$34,440.20	Open
		Tom Marshall Park	\$69,336.00	11/18/2020	\$69,336.00	1/13/2021	\$3,466.80 Open	Open
		Boat Ramps	\$111,132.00	11/18/2020	\$111,132.00	1/13/2021	\$5,556.60 Open	Open
		Reddie Point Park	\$53,055.00	3/17/2021	\$53,055.00	4/21/2021	\$2,652.75	Open
		Emerald Trail Model						
		Mile	\$441,939.85	2/25/2021	N/A	N/A	N/A	On Hold
		Kernan Blvd	\$276,722.50	5/19/2021	\$276,722.50	6/23/2021	\$27,672.24	Open
		Amelia View	\$145,395.00	5/19/2021	\$145,395.00	6/23/2021	\$14,539.50 Open	Open
		Twin Lakes Academy	\$122,553.00	5/19/2021	\$122,553.00	6/23/2021	\$12,255.30	Open
		Park Street Rd Diet	\$399,526.00	6/16/2021	\$399,526.00	8/24/2021	\$399,526.00 On Hold	On Hold
		Whitehouse Park	\$54,594.00	6/16/2021	\$54,594.00	8/24/2021	\$8,189.10	Open
		Baker Point Park	\$17,091.00	6/16/2021	\$17,091.00	8/24/2021	\$2,563.65	Open
		Gold Star	\$466,296.00	9/22/2021	\$450,921.00	9/29/2021	\$66,253.85	Open
		Fort Caroline Rd	\$165,793.50	7/21/2021	\$157,369.50	1/11/2022	\$23,605.42	Open
		Norfolk and Soutel	¢00 106 00	1000/10/2	¢00.105.00	ררחר/ ר 1/ 1	¢13 E1E 00 Onon	
			nn ant net	T 202/T 2/1	00.001,055	7707/71/1	06.616/616	Cheil
		Jax Beach Level 2	\$277,789.50	9/22/2021	\$277,789.50	1/12/2022	\$41,668.42	Open
		Columbia Parkway Retention Pond	\$51,840.00	12/15/2021	\$51,840.00	1/21/2022	\$7,506.00 Open	Open

At Ment B

(

Level 2

15304 Ordinance Funds Available for Appropriation: As of 04/01/2023 there is \$3,817,284.06

	3		Allocation		Purchase Order Amount		Demainder	Statuc
	Date	Proiect		Date		Date	piect	Status
		Park	145,918.00	5/2021	\$145,918.00	1/24/2022	7.70	Open
		Northbank						
		Riverwalk	\$138,801.00	12/15/2021	\$116,125.00	5/17/2022	\$23,225.00	Open
		Fishweir Park	\$40,014.00	3/23/2022	\$40,014.00	6/23/2022	\$8,002.80	Open
		District 7 Parks	\$106,000.00	3/23/2022	N/A	N/A	N/A	N/A
		District 5 Parks	\$457,600.00	4/20/2022	N/A	N/A	N/A	N/A
		Deerwood Park Blvd	\$86,319.00	5/18/2022	\$86,319.00	6/30/2022	\$12,947.85	Open
		Hanna Park	\$264,584.80	6/13/2022	\$264,584.80	8/15/2022	\$53,716.96	Open
		Saint Johns Bluff Rd	\$388,238.50	7/20/2020	\$388,238.50	8/29/2022	\$77,647.70	Open
		Wolfson High School	\$102,336.00	9/21/2022	N/A	N/A	N/A	N/A
		Collins Road	\$338,265.00	9/21/2022	\$338,265.00	11/23/2022	\$67,653.00 Open	Open
		College Street Parking Medians	\$13,019.00	11/16/2022	\$13,019.00	12/21/2022	\$2,603.80	Open
		Airport Center Drive	¢153 643 00	CCUC/31/11	¢152 643 00	רנחר/ מכ/ רו		
		GoldStar Phase 2	\$2,300,000.00	12/21/2022	N/A	N/A		
		GoldStar Phase 2 Prosser	\$121.345.16	12/21/2022	\$121,345.16	7/11/2022	\$11,393.20	Open
		Fort Caroline Rd Pond	\$61 479 00	2/15/2022	\$61.479.00	3/21/2023	\$61.479.00	open
		Kernan BLVD N	\$591,059.00	2/15/2022	\$591,059.00	3/23/2023	\$591,059.00	open
\$15,000,000.00	Total	Total	\$11,038,991.77	Total	\$7,207,767.98	Total	\$1,627,475.39	
						Available for Level 2 Allocation	\$8,244,030.97	

At ment B

(

Level 2

15304 Ordinance Funds Available for Appropriation: As of 04/01/2023 there is \$3,817,284.06

					Purchase Order			
Appropriated	p		Allocation		Amount		Remainder	Status
Amount	Date	Project	Amount	Date	Amount	Date	Remainder in project	Status

Definitions of Terms

Available for Appropriation- Requires City Council Approval

Allocated- Already been approved by City Council/Tree Commission and MBRC approved funds

Encumbered Funds have been assigned to a project and a purchase order has been issued

Green fill indicates amount available in pool of money

At ment B

Since 2017

C

Level 3

15304 Ordinance Funds Available for Appropriation: As of 04/01/2023 there is \$3,817,284.06

					Purchase			
					Order			
Appropriated	ted		Allocation		Amount		Remainder	Status
Amount	Date	Project	Amount	Date	Amount	Date	Remainder in project	Status
\$1,000,000.00	May-20							
\$1,000,000.00	Dec-22							
		Equestrian Center	\$241,599.00 11/18/2020	11/18/2020	\$241,559.00	12/29/2020	\$33,455.85 Open	Open
		Jax Zoo	\$209,190.35	3/4/2021	\$209,190.35	10/27/2021	\$105,728.15 Open	Open
\$2,000,000.00 Total	Total	Total	\$450,789.35 Total	Total	\$450,749.35 Total	Total	\$139,184.00	
						Available for		
						Level 3		R
						Allocation	\$1,561,289.50	State State

Definitions of Terms

Available for Appropriation - Requires City Council Approval

Allocated - Already been approved by City Council/Tree Commission and MBRC approved funds

Obligation- Funds have been assigned to a project and a purchase order has been issued

Green fill indicates amount available in pool of money Orange Fill indicated total money for column Page 9

Att: Nent B

(

Since 2017

Charter Fund

15305 Charter Funds Available for Appropriation: As of 04/01/2023 there is \$8,197,909.64

				Original				
				Purchase				
				Order				
	Appropriated			Amount		Remainder		Status
Ordinance	Amount	Date	Project	Amount	Date	Remainder in project		Status
								Closed
								and rolling
								money
								back into
2018-0791	\$62,205.00	\$62,205.00 11/13/2018 Mand	Mandarin Road	\$62,205.00	\$62,205.00 12/1/2018		\$45,597.57 Charter	Charter
Total	\$133,317.49		Total	\$133,317.49 Total	Total		\$45,597.57	

Definitions of Terms

Available for Appropriation- Requires City Council Approval

Allocated- Already been approved by City Council/Tree Commission and MBRC approved funds

Obligation- Funds have been assigned to a project and a purchase order has been issued

C

BJP

Better Jacksonville Plan- Tree Mitigation Dollars available for Appropriation: As of 04/01/2023 there is 1,717,826.00

Definitions of Terms

Allocated- Already been approved by City Council/Tree Commission and MBRC approved funds Obligation- Funds have been assigned to a project and a purchase order has been issued Available for Appropriation- Requires City Council Approval

Since 2017

Projects planted through legislation

15304 Ordinance Funds Available for Appropriation: As of 03/01/2023 there is \$3,242,300.90

	alles alles vallagi	ולא וללע ואן א	TA /TO /CO IO CU .IIOIDE	13304 Oldinarice runas Available for Appropriation. As or 03/01/2023 there is 33/242/300-30			
				Purchase Order			
	Appropriated	þ		Amount		Remainder	Status
Ordinance	Amount	Date	Project	Amount	Date	Remainder in project	Status
							Closed
							(Rolling
							\$9,155.68
							back into
2017-0111	\$22,057.00	2/14/2017	2/14/2017 Main Street	\$22,057.00	2/19/2020	\$9,155.68	Ordinance)
2017-0767	\$175,761.00	11/14/2017	11/14/2017 Hammond BLVD	\$165,478.00	5/4/2020	\$0.00	Closed
2018-0007	\$62,540.03	1/9/2018	1/9/2018 Date Palm Planting	\$62,540.03	9/1/2019	\$0.00	\$0.00 Closed
2018-0043	\$18,364.21	1/23/2018	1/23/2018 Old Saint Augustine	\$18,364.21	2/19/2020	\$0.00	Closed
							Closed
							(Rolling
							\$8,724.53
							back into
2018-0159	\$85,366.23	3/13/2018	3/13/2018 King Street	\$85,366.23	2/19/2020	\$8,724.53	Ordinance)
2018-0273	τος τος τος του	0100/00/0	Avondale Planting	¢31 337 60	0000/01/0		to no Closed
	00.202,400	0102/42/4		00:202/702	0707/CT /7		
2018-0307	\$26,435.84	5/8/2018	5/8/2018 Lenox Ave	\$26,435.84	2/19/2020	\$0.00	Closed
2018-0369	\$31,265.81	6/12/2018	6/12/2018 Harts Road Planting	\$30,687.61	2/19/2020	\$0.00	\$0.00 Closed
2018-0369			Harts Road Planting	\$578 JN	000/96/6	υυγ	¢n nn Flocead
2018-0190	\$32.202.87	8/29/2018		\$32.202.87	2/19/2020	\$0.00	\$0.00 Closed

Attachment E

				Purchase Order			
	Appropriated	q		Amount		Remainder	Status
Ordinance	Amount	Date	Project	Amount	Date	Remainder in project	Status
							Closed
		5					(Rolling
		2					\$74,601.00
							back into
2018-0791	\$103,840.00	11/13/2018	11/13/2018 Mandarin Road	\$103,840.00	2/19/2020	\$74,601.00	Ordinance)
							Closed
							(Rolling
						221	\$211,216.67
			Springfield Tree				back into
2018-0792	\$278,872.00	11/13/2018 Planting	Planting	\$278,872.00	2/19/2020	\$211,216.67	Ordinance)
			Moncrief				-
2019-0178			Replacement	\$2,025.00	3/30/2021	\$101.25	open
2019-0619	\$14,450.54	9/24/2019	9/24/2019 Water Truck	\$14,450.54		\$0.00	Closed
					1		Closed
							(Rolling
							\$12,837.40
							back into
2020-0114	\$72,298.00	3/10/2020	3/10/2020 Sulzbacher Village	\$71,925.00	4/28/2020	\$12,837.40	Ordinance)
							Closed
							(Rolling
							\$72,207.20
		-					back into
2020-0113	\$105,587.00	_	3/10/2020 Huguenot Park	\$105,587.00	5/1/2020	\$72,207.20	Ordinance)
Total	\$2,515,199.50		Total	\$1,997,988.47	Total	\$388,843.73	

Definitions of Terms

Available for Appropriation- Requires City Council Approval

Allocated- Already been approved by City Council/Tree Commission and MBRC approved funds

Obligation- Funds have been assigned to a project and a purchase order has been issued Green fill indicates amount available in pool of money

Since 2017

Remove and Replace

15304 Ordinance Funds Available for Appropriation: As of 03/01/2023 there is \$3,242,300.90

			Purchase Order			
Appropriated		Project	Amount	Date	Remainder	Status
Amount	Date	Project	Amount	Date	Remainder in project	Status
\$300,000.00	Nov-18					
\$2,000,000.00	Nov-19					
\$2,000,000.00	Apr-21					
\$4,000,000.00	Dec-22					
		Wells Fargo	\$15,118.80	2/26/2020	\$15,118.80	Open
		Remove and Replace	\$97,398.00	2/26/2020	\$300.00 Open	Open
		Remove and Replace (Removals)	\$868,391.34	2/26/2020	\$46,811.52	open
		Remove and Replace	\$1,200,000.00	11/18/2020	\$42,756.06 Open	Open
		Remove and Replace (Removals)	\$945,000.00	3/31/2022	\$515,031.86	open
		8th Street	\$37,078.00	7/8/2022	\$7,415.60 Open	Open
		Atlantic Blvd	\$26,483.50	8/31/2022	\$5,256.00	Open
		Round 13	\$14,300.00	1/17/2023	\$2,856.00 Open	Open
		Round 14	\$89,805.20	1/25/2023	\$89,805.20 Open	Open
\$8,300,000.00	Total	Total	\$3,654,356.01	Total	\$725,351.04	
				Available for Remove and		
				Replace Allocation	\$4,233,738.20	

Definitions of Terms

Remove and Replace

15304 Ordinance Funds Available for Appropriation: As of 03/01/2023 there is \$3,242,300.90

			Purchase Order			
Appropriated		Project	Amount	Date	Remainder	Status
Amount	Date	Project	Amount	Date	Remainder in project	Status

Available for Appropriation-Requires City Council Approval

Allocated- Already been approved by City Council/Tree Commission and MBRC approved funds

Obligation - Funds have been assigned to a project and a purchase order has been issued

Green fill indicates amount available in pool of money

Orange Fill indicated total money for column

Page 4

Since 2017

630-City

15304 Ordinance Funds Available for Appropriation: As of 03/01/2023 there is \$3,242,300.90

Appropriated		Project	Purchase Order Amount	Date	Remainder	Status
Amount	Date	Project	Amount	Date	Remainder in project	Status
\$200,000.00	Nov-18					
\$1,600,000.00	Aug-19					
\$2,000,000.00	Nov-21					
\$2,000,000.00	Dec-22					
		630-City District 6	\$59,764.80	4/6/2020	\$47,811.84 open	open
		630-City	\$716,446.40	8/31/2020	\$112,328.32 Open	Open
		Current Open PO	\$1,500,000.00	1/13/2021	\$325,464.40 Open	Open
		630-City Round 16	\$91,345.02	1/5/2023	\$91,345.02 Open	Open
\$5,800,000.00 Total	Total	Total	\$4,006,208.22 Total	Total	\$576,949.58	
				Available for		
				630-City		
				Allocation	\$2,448,234.66	

Definitions of Terms

Available for Appropriation-Requires City Council Approval

Allocated- Already been approved by City Council/Tree Commission and MBRC approved funds

Obligation- Funds have been assigned to a project and a purchase order has been issued

Green fill indicates amount available in pool of money

Since 2017

Level 2 15304 Ordinance Funds Available for Appropriation: As of 03/01/2023 there is \$3,242,300.90

					Purchase Order			
Appropriated	þ		Allocation		Amount		Remainder	Status
Amount	Date	Project	Amount	Date	Amount	Date	Remainder in project	Status
\$1,000,000.00	Feb-19							
\$2,000,000.00	Jan-20							
\$2,000,000.00	Jan-21							
\$2,000,000.00	Aug-21							
\$8,000,000.00	Jun-22							
		John Gorrie Dog						
		Park	\$23,166.00	7/22/2020	\$23,166.00	8/27/2020	Ş	Open
		Harlow Blvd	\$102,804.00	9/16/2020	\$102,804.00	11/17/2020	\$5,140.20	Open
		Atlantic Beach	\$194,532.00	9/16/2020	\$194,532.00	11/17/2020	\$9,726.60	Open
		Lake Mandarin HOA	\$190,168.00	11/18/2020	\$190,168.00	1/13/2021	\$34,440.20	Open
		Tom Marshall Park	\$69,336.00	11/18/2020	\$69,336.00	1/13/2021	\$3,466.80	Open
		Boat Ramps	\$111,132.00	11/18/2020	\$111,132.00	1/13/2021	\$11,113.20 Open	Open
		Greenland Park	\$95,580.00	7/22/2020	\$95,580.00	1/11/2021	\$4,779.00 Open	Open
		Reddie Point Park	\$53,055.00	3/17/2021	\$53,055.00	4/21/2021	\$2,652.75	Open
		Emerald Trail Model Mile	\$441,939.85	2/25/2021	N/A	N/A	N/A	On Hold
		Kernan Blvd	\$276,722.50	5/19/2021	\$276,722.50	6/23/2021	\$27,672.24	Open
		Amelia View	\$145,395.00	5/19/2021	\$145,395.00	6/23/2021	\$14,539.50	Open
		Twin Lakes Academy	\$122,553.00	5/19/2021	\$122,553.00	6/23/2021	\$18,382.95	Open
		Park Street Rd Diet	\$399,526.00	6/16/2021	\$399,526.00	8/24/2021	\$399,526.00	On Hold
		Whitehouse Park	\$54,594.00	6/16/2021	\$54,594.00	8/24/2021	\$8,189.10 Open	Open
		Baker Point Park	\$17,091.00	6/16/2021	\$17,091.00	8/24/2021	\$2,563.65 Open	Open
		Gold Star	\$466,296.00	9/22/2021	\$450,921.00	9/29/2021	\$66,253.85	Open
		Fort Caroline Rd	\$165,793.50	7/21/2021	\$157,369.50	1/11/2022	\$23,605.42 Open	Open

Level 2

15304 Ordinance Funds Available for Appropriation: As of 03/01/2023 there is \$3,242,300.90

					Purchase Order			
Appropriated	ed		Allocation		Amount		Remainder	Status
Amount	Date	Project	Amount	Date	Amount	Date	Remainder in project	Status
		Norfolk and Soutel Level 2	\$90,106.00	7/21/2021	\$90,106.00	1/12/2022	\$13,515.90	Open
		Jax Beach Level 2	\$277,789.50	9/22/2021	\$277,789.50	1/12/2022	\$41,668.42 Open	Open
		Columbia Parkway		+000/ 31/ 04				
		Jarboe Park	\$145.918.00	12/15/2021	\$145,918.00	1/24/2022	\$21,887.70 Open	Upen Open
		Northbank						
		Riverwalk	\$138,801.00	12/15/2021	\$116,125.00	5/17/2022	\$23,225.00	Open
		Fishweir Park	\$40,014.00	3/23/2022	\$40,014.00	6/23/2022	\$8,002.80 Open	Open
		District 7 Parks	\$106,000.00	3/23/2022	N/A	N/A	N/A	N/A
		District 5 Parks	\$457,600.00	4/20/2022	N/A	N/A	N/A	N/A
		Deerwood Park Blvd	\$86,319.00	5/18/2022	\$86,319.00	6/30/2022	\$17,263.80 Open	Open
		Hanna Park	\$264,584.80	6/13/2022	\$264,584.80	8/15/2022	\$53,716.96 Open	Open
		Saint Johns Bluff Rd	\$388,238.50	7/20/2020	\$388,238.50	8/29/2022	\$77,647.70	Open
		Wolfson High School	\$102,336.00	9/21/2022	N/A	N/A	N/A	N/A
		Collins Road	\$338,265.00	9/21/2022	\$338,265.00	11/23/2022	\$67,653.00	Open
		College Street Parking Medians	\$13,019.00	11/16/2022	\$13,019.00	12/21/2022	\$2,603.80	Open
		Airport Center Drive East	\$153,643.00	11/16/2022	\$153,643.00	12/29/2022	\$30,728.60	Open
		GoldStar Phase 2	\$2,300,000.00	12/21/2022	N/A	N/A	N/A	N/A
		GoldStar Phase 2 Prosser	\$121,345.16	12/21/2022	\$121,345.16	7/11/2022	\$17,974.63	Open
		Fort Caroline Rd Pond	\$61.479.00	2/15/2022	A/A	N/A	N/A	N/A
		Kernan BLVD N	\$591,059.00	2/15/2022		N/A	N/A	N/A
\$15,000,000.00	Total	Total	\$11,038,991.77	Total	\$6,420,544.88	Total	\$1,014,184.69	

Level 2

15304 Ordinance Funds Available for Appropriation: As of 03/01/2023 there is \$3,242,300.90

Appropriated	ed		Allocation		Purchase Order Amount		Remainder	Status
Amount	Date	Project	Amount	Date	Amount	Date	Remainder in project	Status
						Available for Level 2 Allocation	¢8 816 057 57	

Definitions of Terms

Available for Appropriation- Requires City Council Approval Allocated- Already been approved by City Council/Tree Commission and MBRC approved funds Encumbered- Funds have been assigned to a project and a purchase order has been issued Green fill indicates amount available in pool of money Orange Fill indicated total money for column

Since 2017

Level 3

15304 Ordinance Funds Available for Appropriation: As of 03/01/2023 there is \$3,242,300.90

					Purchase			
					Order			
Appropriated	ed.		Allocation		Amount		Remainder	Status
Amount	Date	Project	Amount	Date	Amount	Date	Remainder in project	Status
\$1,000,000.00	May-20							
\$1,000,000.00	Dec-22							
		Equestrian Center	\$241,599.00	11/18/2020	\$241,559.00	12/29/2020	\$43,844.70 Open) Open
		Jax Zoo	\$209,190.35 3/4/2021	3/4/2021	\$209,190.35	10/27/2021	\$108,107.80 Open) Open
\$2,000,000.00 Total	Total	Total	\$450,789.35 Total	Total	\$450,749.35 Total	Total	\$151,952.50	
						Available for		
						Level 3		
						Allocation	\$1,563,140.12	01

Definitions of Terms

Available for Appropriation- Requires City Council Approval

Allocated - Already been approved by City Council/Tree Commission and MBRC approved funds

Obligation - Funds have been assigned to a project and a purchase order has been issued

Green fill indicates amount available in pool of money

Since 2017

Charter Fund

15305 Charter Funds Available for Appropriation: As of 03/01/2023 there is \$7,998,626.15

(

				Purchase Order			
4	Appropriated			Amount		Remainder	Status
Ordinance	Amount	Date	Project	Amount	Date	Remainder in project	Status
2018-0791	\$62,205.00	11/13/2018	\$62,205.00 11/13/2018 Mandarin Road	\$62,205.00	\$62,205.00 12/1/2018		Closed and rolling money back into \$45,597.57 Charter
Total	\$133,317.49		Total	\$133,317.49 Total	Total	\$45,5	\$45,597.57

Definitions of Terms

Available for Appropriation- Requires City Council Approval

Allocated- Already been approved by City Council/Tree Commission and MBRC approved funds

Obligation - Funds have been assigned to a project and a purchase order has been issued

Better Jacksonville Plan- Tree Mitigation Dollars available for Appropriation: As of 03/01/2023 there is 1,717,826.00

ВЈР

			Purchase Order			
Appropriate	riated		Amount		Remainder	Status
Amount Date	Date	Project	Amount	Date	Remainder in project	Status

Definitions of Terms

Allocated- Already been approved by City Council/Tree Commission and MBRC approved funds Obligation- Funds have been assigned to a project and a purchase order has been issued Available for Appropriation - Requires City Council Approval

1

2 3

4 5

6

7

8

9

10

11

12

13

14

15

16

17

18

19 20

21 22

23

24

25

26

27

35

36

37

38

39

ORDINANCE 2023-

AN ORDINANCE CONCERNING CHAPTER 656 (ZONING CODE), ORDINANCE CODE; AMENDING PART 12 (LANDSCAPE AND TREE PROTECTION REGULATIONS); AMENDING SUBPART B (TREE PROTECTION), AMENDING SECTION 656.1208 (ENFORCEMENT; VIOLATIONS AND CORRECTION OF PENALTIES; STOPPING WORK, VIOLATION.), ORDINANCE CODE, TO CREATE AND ADD CRITERIA AUTHORIZING SETTLEMENT POLICY THE REDUCTION OF CERTAIN FINES IMPOSED FOR (LANDSCAPE AND TREE VIOLATIONS OF PART 12 SUBPART B. TREE PROTECTION REGULATIONS), ORDINANCE CODE, REPLACING PROTECTION, THE PLANNING COMMISSION WITH THE TREE COMMISSION APPEALS OF FORUM FOR AS THE APPROPRIATE NOTICES OF VIOLATIONSASSESSMENT OF FINES UNDER SUBPART B (TREE PROTECTION), ORDINANCE CODE; INCREASING THE PENALTY AMOUNTS FOR VIOLATIONS SUBPART (TREE CONTRACTORS UNDER В BY ORDINANCE CODE; PROVIDING FOR PROTECTION), PROVIDING AN CODIFICATION INSTRUCTIONS; EFFECTIVE DATE.

BE IT ORDAINED by the Council of the City of Jacksonville:

Section 1. Amending Section 656.1208 (Enforcement; 28 29 violations and penalties; stopping work, correction of violation), Chapter 656 (Zoning Code), Part 12 (Landscape and Tree Protection 30 Regulations), Subpart B. (Tree Protection), Ordinance Code. 31 Section 656.1208 (Enforcement; violations and penalties; stopping 32 work, correction of violation, Chapter 656 (Zoning Code), Ordinance 33 34 Code, is hereby amended to read as follows:

CHAPTER 656 - ZONING CODE

* * *

PART 12. LANDSCAPE AND TREE PROTECTION REGULATIONS

* * *

SUBPART B. TREE PROTECTION

40
41 Sec. 656.1208. - Enforcement of this Subpart B; violation and
42 penalties; stopping work, correction of violation, settlement and

reduction of fines pursuant to Policy criteria; procedures.

1

18

19

20

21

22

23

24

25

26

27

28

29

30

31

2 Notice of violations. Whenever the Chief has evidence (a) 3 that a violation of any provision of this Subpart has been or is being committed, he or she shall issue a 4 written Notice of Violation to or order upon the person 5 or all persons responsible for the violation, which may 6 include, but not be limited to, the property owner, 7 permit holder, and contractor (if known and if different 8 person(s) or entities) by personal service or certified 9 10 mail or, if these forms of service are ineffective, by 11 posting a copy in a conspicuous place on the premises where the violation has occurred or is occurring. The 12 13 notice shall describe briefly set forth the general nature of the violation and specify the manner and that 14 the violation shall be corrected within 90 days from the 15 date of the Notice of Violation, which may be extended by 16 the Chief for good cause. 17

> (b) Stopping Wwork Order. Whenever, in the opinion of the Chief, by reason of a violation of any provision of this Subpart, the continuance of work is contrary to the public welfare or will make it more difficult to discern the caliper inches of protected tree removed, he or she shall order, in writing, all further work on the development site, including but not limited to clearing, grubbing, grading, etc., to be stopped and may require suspension of all work until the violation is corrected.

> (c) Correction of violation and calculation of fine and determination of remedy. A violation of this Subpart shall be corrected within a time certain. The fine shall be assessed and the remedy and timing determined by the Chief of Development Services ("Assessment of Fine").

1	
1	Removing trees without a permit waives any exception,
2	exemption or exception pursuant to Sec. 656.1206.
3	Correction shall include planting Replacement Trees on
4	the site based on a tree replanting plan approved by the
5	Department.
6	The calculation of the fine, the timing, and the
7	amount of caliper inches required shall be as follows:
8	(1) Work done without a permit. When there is work done
9	without a permit, the property owner shall:
10	(A) pay Pay the permit fee due the City for the
11	work, which permit fee shall be twice the
12	amount of the regular permit fee specified in
13	Section 320.409(a) (15) which would have been
14	due had the permit been obtained prior to
15	commencing work. This portion of the fine is
16	payable to the segregated trust account of the
17	City pursuant to Section 320.409, Ordinance
18	Code, and
19	(B) by replacingReplace the protected trees
20	removed without a permit with new planted
21	trees ("Replacement Trees")., unprotected
22	trees or transplanted trees. The total caliper
23	inches of the <u>R</u> replacement <u>T</u> trees shall equal
24	twice the amount of total caliper inches
25	required to be planted, pursuant to Section
26	656.1206(h) 656.1206(g); - and
27	(C) The property owner shall also submit Submit a
28	tree replanting plan to the Chief showing how
29	the damage caused to the site by the violation
30	will be mitigated shall be subject to the
31	review and approval of the Chief and the trees
	3

installed within the time limit stated on the permit. Replacement <u>T</u>trees shall meet the requirements of Section 656.1206, except that the minimum caliper of all replacement trees shall be four inches, and the plan shall meet the requirements of Section 656.1217, to the extent applicable.+

(D) Undue hardship. If it is found by the Chief that it would work an undue hardship to require replacement on the site of all the now required trees, the Chief may allow payment into the Tree Protection and Related Expenses Trust Fund (Sec. 111.760, Ordinance Code) for the trees not replaced, so long as the criteria in subsection 656.1206(e) are also met.

) For payment into

(2)

1

2

3

4

5

6

7

8

9

10

11

12

13

14

15

16

17

18

19

20

21

22

23

24

25

26

27

28

29

30

When there is no permit, the violator shall pay the permit fee due the City for the work, which permit fee shall be twice the amount of the regular permit fee specified in Section 320.408(a)(15), which would have been due had the permit been obtained prior to commencing work, and by making a contribution to the Tree Protection and Related Expenses Trust Fund to compensate for each <u>R</u>replacement <u>T</u>tree which is not planted., the <u>The</u> amount of such restitution payment <u>contribution</u> shall be twice the required amount had a permit been issued, pursuant to the formula described in Section 656.1206(h) 656.1206(g)(14).

(ii) For each subsequent violation by the property owner, <u>permit holder</u>, or <u>contractor</u>, the amount of such <u>restitution payment</u> contribution shall be triple the required amount, pursuant to the formula described in Section 656.1206(h)656.1206(g)(14).

1

2

3

4

5

6

7

8

9

10

11

12

13

14

15

16

17

18

19

20

21

22

23

24

25

26

27

28

29

30

31

Tree Removal in Violation of Permit. When (2) - (3)there has been a permit issued for the proposed work. any property owner, permit holder, or contractor who removes more coliper diameter breast height (DBH) inches than the number of caliper DBH inches approved in their permit as identified in the final landscape inspection is required to pay triple the required amount as restitution payment for those caliper DBH inches that were not permitted pursuant the formula described in Section to 656.1206(h) 656.1206(g) (14).

(3) (4) Clearcutting acreage without a Permit. If the site has been cleared and the trees have been removed from the site so that the Chief is unable to determine with reasonable certainty the number of protected trees removed in violation of this Subpart, the violation shall be corrected by making a contribution restitution payment to the Tree Protection and Related Expenses Trust Fund equal to \$50,000 per acre, or fraction thereof per each acre, of land cleared, which fine shall be assessed by the Chief. In the event the Chief assesses such a fine, the Chief shall provide the following information in

5

the Notice of ViolationAssessment of Fine, pursuant to subsection (a), _____to the property owner: the amount of acres presumed to be impacted by the site clearing without a permit, the total fine assessed, and any other information or documents the Chief relied upon to calculate the fine ("preliminary assessment of fine"). The property owner shall have the ability to appeal the preliminary assessment of fine as follows:

1

2

3

4

5

6

7

8

9

10

11

12

13

14

15

16

17

18

19

20

21

22

23

24

25

26

27

28

29

30

31

(i) The property owner has the burden of proving the preliminary assessment of fine should be reduced. The property owner shall have 30 days from the receipt of the Notice of Violation to dispute the assessment. The notice of dispute shall be in writing and sent to the Chief via electronic mail and by either hand delivery or certified mail, and contain the following information (if applicable): evidence of the species of trees removed, the total caliper inches removed, the application of any exception or exemption to the trees remeved as provided for in this Part, and any other relevant information used to dispute the preliminary assessment of fine. All evidence relied upon-to-support the dispute, including expert analysis and geographical data, shall also be provided in the notice of dispute.

(ii) The Chief shall have 30 days to respond to the notice of dispute. The response shall be in writing and shall be sent to the property owner, or his agent, via electronic mail and either hand delivery or certified mail, and shall provide the Final Assessment of Fine based on one of the following determinations: (1) the Chief rejects the basis for the notice of dispute and applies the preliminary assessment of fine as the Final Assessment of Fine; or (2) the Chief accepts all or a portion of the notice of dispute and adjusts the preliminary assessment of the fine, an explanation of the adjustment shall be provided. When the Chief accepts all or a portion of the notice of dispute, the minimum contribution shall be \$5000 for each acre plus twice the contribution amount required for those caliper inches that were removed pursuant to the formula described in Section 656.1206(h)(14).

> (iii) Planning Commission pursuant to the provisions of Section 656.135. For the purposes of this subsection, the use of the term "Director" shall mean "Chief" and "written interpretation" shall mean "Final Assessment of Fine" as such terms are used in Section 656.135.

(d) Assessment of Fine.

1

2

3

4

5

6

7

8

9

10

11

12

13

14

15

16

17

18

19

20

21

22

23

24

25

26

27

28

29

30

31

(1) Final Action. (ii) (iv) In the event the property owner does not dispute the preliminary <u>Aassessment</u> of <u>F</u>fine within the 30 days as provided for in <u>subsection (e) (Settlement and Reduction of Fines by</u> <u>the Director), belowsubparagraph (i), the</u> preliminary assessment of fine shall be the Final the Assessment of Fine and shall be deemed the final action of the city City (Final Order) and shall be subjected to no further appealreview.

(5) In the event the contractor responsible for the site elearing in violation of this subpart is different than the property owner, in addition to the penaltics listed in subparagraphs (2) and (3), above, the contractor shall correct the violation by making a contribution to the Tree Protection and Related Expended Trust Fund to compensate for each replacement tree which is not replanted and also be subject to a fine assessed by the <u>chief</u> civil penalty of \$1,000,00 for the first violation, \$2,000.00 for the second violation, and \$3,000.00 for every subsequent violation. Each parcel where the contractor conducts gite digaring work without a permit shall be considered a begarate violation.

1

2

3

4

5

6

7

8

9

10

11

12

13

14

15

16

17

18

19

20

21

22

23

24

25

26

27

28

29

30

31

(26) Payment of Fine. The contribution assessed underAssessment of Fine imposed pursuant to this subsection shall be payable to the Tax Collector within seven days after the non-appealable Final Order is issued or the date the Assessment of Fine becomes a Final Order as outlined above. All amounts received by the City pursuant to this subsection, other than the permit fee described in subsection shall be deposited into (c), above, the Tree Protection and Related Expenses Trust Fund established under Section 111.760, except that the Building and Inspection Division shall receive up to \$1,000 per acre for the enforcement of this subsection. No work shall continue on the site, and no further permits approved, until, as determined by

Ê.	
1	the Director, one or a combination of the following
2	occurs:
3	(i) the tree replanting plan has been approved,
4	(ii) a payment and performance bond in favor of the
5	City for the cost of installation of the
6	replacement trees has been delivered and
7	approved by the Office of General Counsel,
8	(iii) or the contribution restitution payment, or
9	the fine has been collected.
10	(d) Appeals. A person aggrieved by an administrative order,
11	determination or decision of the Chief may appeal the
12	order, determination or decision to the Tree Commission
13	Planning Commission pursuant to the provisions of Section
14	<u>94.106 656.135.</u>
15	
16	(e) Violation and penaltics, A person who violates any
17	provision of this Subpart and fails to correct the
18	violation as provided Acrein shall, upon conviction
19	thereof, be guilty of a class D offense and punished
20	accordingly. A separate offense shall be deemed to have
21	been committed. For each tree removed, damaged or
22	destroyed contrary to the provisions of this Subpart.
23	(f) Judicial remedy. In addition to other remedies and
24	notwithstanding the existence of an adequate remedy at
25	law, the City of Jacksonville may seek injunctive relief
26	in the Circuit Court to enforce the provisions of this
27	Subpart. The City shall be entitled to reasonable
28	attorney's fees and costs, including appellate fees and
29	costs in an action where the City is successful in
30	obtaining affirmative relief.

1	(de) Settlement and Reduction of Assessment of Fines pursuant
2	to Policy criteria. The Chief Director is authorized to
3	review and approve written requests by an affected
4	property owner for settlement and reduction of fines
5	("Request to Reduce Fines") calculated and imposed by the
6	Chief as stated in the Notice of Violation. subject to
7	approval by the Director of the Planning and Development
8	Department. The Chief Director shall make the
9	determination on whether to settle fines for less than
10	face value of the Notice of Violation upon the submission
11	of a Request to Reduce Fines by an affected property
12	owner. Approval of settlement and reduction of the finea
13	Request to Reduce Fines shall be based on the policy to
14	be established by the Directoroutlined in subsection XXX,
15	below (the "Policy"). The Policy, once created by the
16	Director and approved by the Mayor, shall-be-adopted as
17	the official document containing the standards and
	the official document containing the standards and policies used by the Chief to implement this Section and
17	policies used by the Chief to implement this Section and paragraph (h) below. The Policy shall remain in effect
17 18	policies used by the Chief to implement this Section and paragraph (h) below. The Policy shall remain in effect unless and until revised by the Council. Director, with
17 18 19 20 21	policies used by the Chief to implement this Section and paragraph (h) below. The Policy shall remain in effect
17 18 19 20 21 22	policies used by the Chief to implement this Section and paragraph (h) below. The Policy shall remain in effect unless and until revised by the Council.Director, with approval by the Mayor. (eh) Procedure to request that a fine imposed pursuant to
17 18 19 20 21	policies used by the Chief to implement this Section and paragraph (h) below. The Policy shall remain in effect unless and until revised by the Council. Director, with approval by the Mayor.
17 18 19 20 21 22	policies used by the Chief to implement this Section and paragraph (h) below. The Policy shall remain in effect unless and until revised by the Council.Director, with approval by the Mayor. (eh) Procedure to request that a fine imposed pursuant to
17 18 19 20 21 22 23 24 25	<pre>policies used by the Chief to implement this Section and paragraph (h) below. The Policy shall remain in effect unless and until revised by the Council.Director, with approval by the Mayor. (eh) Procedure to request that a fine imposed pursuant to Section 656.1208 be settled and reduced ("Request to Reduce Fines"); conditions and criteria, therefore. (1) The owner of a real property against which a fine</pre>
17 18 19 20 21 22 23 24 25 26	<pre>policies used by the Chief to implement this Section and paragraph (h) below. The Policy shall remain in effect unless and until revised by the Council.Director, with approval by the Mayor. (eh) Procedure to request that a fine imposed pursuant to Section 656.1208 be settled and reduced ("Request to Reduce Fines"); conditions and criteria, therefore. (1) The owner of a real property against which a fine has been imposed, by the Chief, pursuant to Section</pre>
17 18 19 20 21 22 23 24 25 26 27	<pre>policies used by the Chief to implement this Section and paragraph (h) below. The Policy shall remain in effect unless and until revised by the Council.Director, with approval by the Mayor. (eh) Procedure to request that a fine imposed pursuant to Section 656.1208 be settled and reduced ("Request to Reduce Fines"); conditions and criteria, therefore. (1) The owner of a real property against which a fine has been imposed, by the Chief, pursuant to Section 656.1208 may apply to the Director of the Planning</pre>
17 18 19 20 21 22 23 24 25 26 27 28	<pre>policies used by the Chief to implement this Section and paragraph (h) below. The Policy shall remain in effect unless and until revised by the Council.Director, with approval by the Mayor. (eh) Procedure to request that a fine imposed pursuant to Section 656.1208 be settled and reduced ("Request to Reduce Fines"); conditions and criteria, therefore. (1) The owner of a real property against which a fine has been imposed, by the Chief, pursuant to Section 656.1208 may apply to the Director of the Planning and Development Department, through the Development</pre>
17 18 19 20 21 22 23 24 25 26 27 28 29	<pre>policies used by the Chief to implement this Section and paragraph (h) below. The Policy shall remain in effect unless and until revised by the Council.Director, with approval by the Mayor. (eh) Procedure to request that a fine imposed pursuant to Section 656.1208 be settled and reduced ("Request to Reduce Fines"); conditions and criteria, therefore. (1) The owner of a real property against which a fine has been imposed, by the Chief, pursuant to Section 656.1208 may apply to the Director of the Planning and Development Department, through the Development Services Division, for a settlement and reduction of</pre>
17 18 19 20 21 22 23 24 25 26 27 28	<pre>policies used by the Chief to implement this Section and paragraph (h) below. The Policy shall remain in effect unless and until revised by the Council.Director, with approval by the Mayor. (eh) Procedure to request that a fine imposed pursuant to Section 656.1208 be settled and reduced ("Request to Reduce Fines"); conditions and criteria, therefore. (1) The owner of a real property against which a fine has been imposed, by the Chief, pursuant to Section 656.1208 may apply to the Director of the Planning and Development Department, through the Development</pre>

1	to establish the forms and procedures necessary for
2	an application to be considered. No such application
3	shall be forwarded to the Chief Director for
4	consideration hereunder until the applicant has
5	complied with the following:
6	(i) All ad valorem property taxes, special
7	assessments, city utility charges and other
8	government-imposed liens against the subject
9	property are paid in full;
10	(ii) All violations have been conrected under
11	required permits and notices of violations
12	issued, therefore.
13	(2) The Chief Director shall utilize the following
14	standards and criteria set forth in the Policy in
15	making all determinations whether to approve or deny
16	a request for settlement and reduction of a
17	fineRequest for Reduction of Fines imposed pursuant
18	to this SectionSubpart.
19	
20	(INSERT E. CAVIN'S CRITERIA HERE]
21	
22	(3) The balance of anyAny reduced fine imposed pursuant
23	to this Section that is settled and reduced by the
24	Chief shall be paid in such terms into the Tree
25	Protection and Related Expenses Trust Fund as
26	approved by the Director of the Planning and
27	Development Department and the Finance Director.
28	(f) Appeal to the Jacksonville Tree Commission. Any affected
29	property owner may appeal a decision by the Director on a
30	Request for Reduction of Fines may appeal such decision

1		to the Jacksonville Tree Commission pursuant to Sec.
2		94.106, Ordinance Code.
3	(g)	Violation and penalties. A person who violates any
4		provision of this Subpart and fails to correct the
5		violation as provided herein shall, upon conviction
6		thereof, be guilty of a class D offense and punished
7		accordingly. A separate offense shall be deemed to have
8		been committed for each tree removed, damaged or
9		destroyed contrary to the provisions of this Subpart.
10	<u>(h)</u>	Judicial remedy. In addition to other remedies and
11		notwithstanding the existence of an adequate remedy at
12		
		law, the City of Jacksonville may seek injunctive relief
13		law, the City of Jacksonville may seek injunctive relief in the Circuit Court to enforce the provisions of this
13		in the Circuit Court to enforce the provisions of this
13 14		in the Circuit Court to enforce the provisions of this Subpart. The City shall be entitled to reasonable
13 14 15		in the Circuit Court to enforce the provisions of this Subpart. The City shall be entitled to reasonable attorney's fees and costs, including appellate fees and

Codification Instructions. The Codifier and Section 2. 19 the Office of General Counsel are authorized to make all chapter 20 and division "tables of contents" consistent with the changes set 21 forth herein. Such editorial changes and any others necessary to 22 make the Ordinance Code consistent with the intent of this 23 24 legislation are approved and directed herein, and changes to the 25 Ordinance Code shall be made forthwith and when inconsistencies are 26 discovered.

27 Section 3. Effective Date. This Ordinance shall become 28 effective upon signature by the Mayor or upon becoming effective 29 without the Mayor's signature.

30

31 Form Approved:

1				
1				
2				
3	Office of General Counsel			
4	Legislation prepared by: Cherry S. Pollock			
5	GC-#1543003-v5-Becton - Amending Part 12 010423 (Exhibit to legislation).docGC-#1543003-v1-			
5 6	CC-11543003-v5-Bocton - Amending Part 12 010423 (Exhibit to legislation).doc92-41443003-v1-			

(H)	
Violation Number:		
Violation Address:		 _
Property Owner Name:		

1 Violator's knowledge of requirements

- 0 Extensive experience, including former contractor or other profession associated with permitting or the tree ordinance
- 1 The owner's intent was to sell or develop the property
- 2 The owner did not intend to sell or further develop the property
- 3 New owner did not cause the violation, the previous owner did
- 4 No previous experience with city permitting or tree ordinance

Score Percent reduction 0%

2 Status of permit

- a. Civil plans required
 - 0 No record of permit or discussions with permittee
 - 1 Civil plans submitted, not reviewed
 - 2 Civil plans approved, no site work permit application submitted
 - 3 Civil plans approved, site work permit under review
 - 4 Civil plans approved, site work permit approved pending payment

Score Percent reduction

b. Civil plans not required

- 0 No record of permit or discussions with permittee
- 1 Site work permit application submitted and returned for corrections
- 2 Site work permit application in review
- 3 Site work permit application revised and resubmitted
- 4 Permit was reviewed and approved pending payment

Score 0 Percent reduction 0%

3 Amount of tree canopy lost compared to lot size (inches per acre)

0 > 1200 1 865-1200 2 289-864 3 24-288 4 0-24

	Score Percent reduction	0%
4 Violator's cooperation to provide information and willingness to resc	lve issue	
0 Owner did not offer any assistance in the investigation		
1		
2		
34 Owner was fully cooperative with the investigation		
	c	
	Score Percent reduction	0%
	1 creent readelon	070
5 Percent fine is to property value		
0 0-20%		
1 20-40%		
2 40-60%		
3 60-80%		
4 80-100%		
	Score	
	Percent reduction	0%
· · · · · · · · · · · · · · · · · · ·		
Original Fine:		
Total percent reduction from the five above categories:		0%
Adjusted Fine:	\$	-
If adjusted fine is less than 10% of original fine, then	\$	-
Per Ordinance, under no circumstances should the adjusted fi	ne be less than	

10% of the orinal fine

Introduced by Council Member Becton:

1

2

3

4

5

6

7

8

9

10

11

12

13

14

15

16

17

18

19

20

21

22

23

24

25

26

27

30

31

ORDINANCE 2023-

ORDINANCE CONCERNING CHAPTER 94 (TREE AN COMMISSION), ORDINANCE CODE; AMENDING SECTION 94.105 (PURPOSE) TO CREATE AND ADD A NEW SUBSECTION (E) TO INCLUDE HEARING QUASI-JUDICIAL APPEALS FROM NOTICES OF VIOLATIONS UNDER SECTION 656.1208, ORDINANCE CODE AND SECTION 94.106 (DUTIES), ORDINANCE CODE, TO CREATE AND ADD А NEW SUBSECTION (L) AUTHORIZING THE TREE COMMISSION AS THE APPROPRIATE FORUM FOR APPEALS OF NOTICES OF VIOLATIONS UNDER SUBPART BPART 12 (LANDSCAPE AND TREE PROTECTION REGULATIONS), ORDINANCE CODE; PROVIDING FOR CODIFICATION INSTRUCTIONS; PROVIDING AN EFFECTIVE DATE.

BE IT ORDAINED by the Council of the City of Jacksonville: Section 1. Amending Section 94.106 (Duties), Chapter 94 (Tree Commission), Ordinance Code. Section 94.106 (Duties), Chapter 94 (Zoning Code), Ordinance Code, is hereby amended to read as follows:

CHAPTER 94 - TREE COMMISSION

* * *

Sec. 94.106. - Duties.

In implementing the purposes under this chapter, the Commission shall have the following duties:

* * *

(l) Appeals.

1	(A)	Any adversely affected property owner may appeal the
2		Notice of Violations issued by decision of the Chief
3		of Development Services DivisionDirector of the
4		Planning and Development Department pursuant to
5		Section 656.1208(f), Ordinance Code, regarding a
6		Request to Reduce Assessment of Fines regarding a
7		Notice of Violation of Part 12 (Landscape and Tree
8		Protection Regulations) of Chapter 656 (Zoning
9		Code) by filing a Notice of Appeal of the director's
10		Decision on the Request to Reduce Fines ("Notice of
11		Appeal") with the Office of General Counsel and the
12		Tree Commission staff person responsible for Tree
13		Commission notices and minutes within 30 days of the
14		date of the Chief's Director'sNotice of Violation
15		written decision on the Request to Reduce Fines.
16	(B)	The property owner's Notice of Appeal shall contain
17		evidence of the species of trees removed, the
18	1	application of any exception or exemption to the
19		trees removed as provided for in Part 12, Landscape
20		and Tree Regulation, and any other relevant
21		information used to dispute the Notice of Violation
22		and Assessment of Fines including expert analysis
23		and geographical data.
24	<u>(B)</u>	The Director of Public Works shall set the matter
25		for a hearing before the Commission within 45 days
26		of the date of the Notice of Appeal, unless
27		otherwise extended by agreement of the Director and
28		the appellant.
29	(C)	The sole issue to be determined by the Commission is
30		whether the Director's decision on the Request to
31		Reduce Fines is "clearly erroneous."

(C) The Commission shall issue a written decision 1 2 concerning the appeal, which written decision shall 3 be deemed to be the final decision of the City, and may be appealed by any person with standing under 4 state law by common law certiorari in the circuit 5 6 court. 7 Section 2. Codification Instructions. The Codifier and 8 the Office of General Counsel are authorized to make all chapter 9 10 and division "tables of contents" consistent with the changes set forth herein. Such editorial changes and any others necessary to 11 12 make the Ordinance Code consistent with the intent of this legislation are approved and directed herein, and changes to the 13 Ordinance Code shall be made forthwith and when inconsistencies are 14 15 discovered. This Ordinance shall become Effective Date. 16 Section 3. effective upon signature by the Mayor or upon becoming effective 17 without the Mayor's signature. 18 19 20 Form Approved: 21 22 23 Office of General Counsel Legislation prepared by: Cherry S. Pollock & Susan Grandin 24 25 GC-#1543001-v3-Becton - Amending Chapter 94 010523 (Exhibit to legislation), docGC-#1543001-v1-26 Beeton - Amending Chapter 94 010523 (Exhibit 3 to legislation).doe